# **Dredging**

Project Title	Page
Bodkin Creek Dredging 2	179
Broadwater Creek Dredging 2	176
Carrs Creek Dredging 2	177
Cattail Creek Dredging 2	182
Chg Agnst Dredging Closed Proj	159
Cocky Creek Dredging 2	174
Cornfield Creek Dredging 2	180
Cox Creek Dredging 2	185
CSX DMP Site Restoration	160
Cypress Creek Dredging 2	181
DMP Site Management	165
Duvall Creek Dredging	169
Eli, Sloop/Long Coves Dredg 2	183
Lake Ogleton Dredge 2	184
Marley Creek Dredging	171
Parker Creek Dredging 2	175
Rock Creek DMP Restoration	161
Rock Creek Dredging	173
Rockhold Crk County Dredging	162
Rockhold Crk Fed Channel Drdg	186
SAV Monitoring	168
Sloop, Eli&Long Coves Retrofits	166
Snug Harbor Dredging	178
Upper Magothy River Dredging	172
Upper West River Dredging	170
Waterway Dredge Placement	164
Waterway Improv Proj Pln	163
Waterway Improvement Program	167

This page intentionally blank

Project	t Class Summary - Project	Listing						Coun	cil Approved
Project	Project Title	Total	Prior	FY2019	FY2020	FY2021	FY2022	FY2023	FY2024
Project	Class: Dredging								
0346400	Chg Agnst Dredging Closed Proj	\$5,983	\$5,983	\$0	\$0	\$0	\$0	\$0	\$0
D562500	CSX DMP Site Restoration	\$204,000	\$204,000	\$0	\$0	\$0	\$0	\$0	\$0
D562600	Rock Creek DMP Restoration	\$257,000	\$257,000	\$0	\$0	\$0	\$0	\$0	\$0
0562700	Rockhold Crk County Dredging	\$2,525,000	\$2,645,000	(\$120,000)	\$0	\$0	\$0	\$0	\$0
Q463600	Waterway Improv Proj Pln	\$685,909	\$685,909	\$0	\$0	\$0	\$0	\$0	\$0
Q475000	Waterway Dredge Placement	\$2,892,086	\$1,828,086	\$1,064,000	\$0	\$0	\$0	\$0	\$0
2500000	DMP Site Management	\$1,525,903	\$675,903	\$100,000	\$150,000	\$150,000	\$150,000	\$150,000	\$150,000
Q514100	Sloop, Eli&Long Coves Retrofits	\$1,287,576	\$1,287,576	\$0	\$0	\$0	\$0	\$0	\$0
Q514600	Waterway Improvement Program	\$5,000,000	\$0	\$0	\$1,000,000	\$1,000,000	\$1,000,000	\$1,000,000	\$1,000,000
2542900	SAV Monitoring	\$354,848	\$54,848	\$50,000	\$50,000	\$50,000	\$50,000	\$50,000	\$50,000
2548200	Duvall Creek Dredging	\$531,104	\$701,104	(\$170,000)	\$0	\$0	\$0	\$0	\$0
Q561900	Upper West River Dredging	\$887,000	\$887,000	\$0	\$0	\$0	\$0	\$0	\$0
Q567700	Marley Creek Dredging	\$1,058,474	\$1,058,474	\$0	\$0	\$0	\$0	\$0	\$0
Q570400	Upper Magothy River Dredging	\$582,000	\$608,000	(\$26,000)	\$0	\$0	\$0	\$0	\$0
Q570500	Rock Creek Dredging	\$260,000	\$214,000	\$46,000	\$0	\$0	\$0	\$0	\$0
Q570600	Cocky Creek Dredging 2	\$434,000	\$434,000	\$0	\$0	\$0	\$0	\$0	\$0
Q570700	Parker Creek Dredging 2	\$840,000	\$840,000	\$0	\$0	\$0	\$0	\$0	\$0
Q573500	Broadwater Creek Dredging 2	\$1,145,000	\$1,145,000	\$0	\$0	\$0	\$0	\$0	\$0
Q573600	Carrs Creek Dredging 2	\$895,000	\$895,000	\$0	\$0	\$0	\$0	\$0	\$0
Q576600	Snug Harbor Dredging	\$376,000	\$0	\$376,000	\$0	\$0	\$0	\$0	\$0
Q576700	Bodkin Creek Dredging 2	\$728,000	\$0	\$728,000	\$0	\$0	\$0	\$0	\$0
Q576800	Cornfield Creek Dredging 2	\$600,000	\$0	\$600,000	\$0	\$0	\$0	\$0	\$0
Q576900	Cypress Creek Dredging 2	\$833,000	\$0	\$833,000	\$0	\$0	\$0	\$0	\$0
Q577000	Cattail Creek Dredging 2	\$316,000	\$0	\$316,000	\$0	\$0	\$0	\$0	\$0
Q577100	Eli, Sloop/Long Coves Dredg 2	\$778,000	\$0	\$778,000	\$0	\$0	\$0	\$0	\$0
Q577200	Lake Ogleton Dredge 2	\$728,000	\$0	\$728,000	\$0	\$0	\$0	\$0	\$0
Q577300	Cox Creek Dredging 2	\$449,000	\$0	\$449,000	\$0	\$0	\$0	\$0	\$0

# **Capital Budget and Program**

# **Anne Arundel County, Maryland**

<b>Project Class Summary - Projec</b>	Coun	Council Approved						
Project Project Title	Total	Prior	FY2019	FY2020	FY2021	FY2022	FY2023	FY2024
Q577400 Rockhold Crk Fed Channel Drdg	\$690,000	\$0	\$690,000	\$0	\$0	\$0	\$0	\$0
Total Dredging	\$26,868,883	\$14,426,883	\$6,442,000	\$1,200,000	\$1,200,000	\$1,200,000	\$1,200,000	\$1,200,000

<b>Project Class Summary - F</b>	roject Class Summary - Funding Detail Council Approved										
Project Project Title	Total	Prior	FY2019	FY2020	FY2021	FY2022	FY2023	FY2024			
<b>Project Class Dredging</b>											
Bonds											
General County Bonds	\$18,255,797	\$9,257,797	\$3,998,000	\$1,000,000	\$1,000,000	\$1,000,000	\$1,000,000	\$1,000,000			
WPRF Bonds	\$0	\$0	\$0	\$0	\$0	\$0	\$0	\$0			
Bonds	\$18,255,797	\$9,257,797	\$3,998,000	\$1,000,000	\$1,000,000	\$1,000,000	\$1,000,000	\$1,000,000			
PayGo											
General Fund PayGo	\$2,239,801	\$1,089,801	\$150,000	\$200,000	\$200,000	\$200,000	\$200,000	\$200,000			
PayGo	\$2,239,801	\$1,089,801	\$150,000	\$200,000	\$200,000	\$200,000	\$200,000	\$200,000			
Grants & Aid											
MD Waterway Improvement	\$6,373,285	\$4,079,285	\$2,294,000	\$0	\$0	\$0	\$0	\$0			
Other State Grants	\$0	\$0	\$0	\$0	\$0	\$0	\$0	\$0			
Grants & Aid	\$6,373,285	\$4,079,285	\$2,294,000	\$0	\$0	\$0	\$0	\$0			
Dredging	\$26,868,883	\$14,426,883	\$6,442,000	\$1,200,000	\$1,200,000	\$1,200,000	\$1,200,000	\$1,200,000			

## **Capital Budget and Program**

D346400 Chg Agnst Dredging Closed Proj

**Class: Dredging** 

FY2019 C

**Council Approved** 

### **Description**

Funds are approved to allow for settlement of claims and items during project performance phase for dredging capital projects that have been closed out.

Available balances from completed projects will be the primary source of funding for this project.

## Location

## Countywide

#### **Benefit**

This fund will ensure that we can settle claims in the most expedient manner.

### **Amendment History**

Prior approval has been adjusted to show the closing of jobs on this project. County Council removed \$40,000 via amendment #27 to Bill 28-10. County Council removed \$3,500 via amendments #15 and #62 to Bill 31-12.

Prior Year			Prior	Budget	Capital Program (\$000)					Beyond
Project Total	Phase	Project Total	Approval	FY2019	FY2020	FY2021	FY2022	FY2023	FY2024	6 Years
\$5,983	Other	\$5,983	\$5,983	\$0	\$0	\$0	\$0	\$0	\$0	
\$5,983	Total	\$5,983	\$5,983	\$0	\$0	\$0	\$0	\$0	\$0	
More	(Less) Than Prior Year Program:	\$0	\$0	\$0	\$0	\$0	\$0	\$0	\$0	Multi-Yr

July 1, 2018 Page 159a

## **Capital Budget and Program**

D346400 Chg Agnst Dredging Closed Proj Class: Dredging FY2019 Council Approved

### **Project Status**

1. Current Status Of This Project: Active

2. Action Taken In Current Fiscal Year: Multi-Year

3. Action Required To Complete This Project: Multi-Year

### **Change from Prior Year**

1. Change in Name or Description: None

2. Change in Total Project Cost: None

3. Change in Scope: None

4. Change in Timing: None

**Estimated Operating Budget Impact:** None

### **Initial Total Project Cost Estimate**

### **Financial Activity**

FY 1987	\$51,000		Expended	Encumbered	Total
		April 1, 2017	\$0	\$0	\$0
		April 1, 2018	\$0	\$0	\$0

Prior Year			Prior	Budget	Capital Program (\$000)					Beyond
Project Total	Funding	Project Total	Approval	FY2019	FY2020	FY2021	FY2022	FY2023	FY2024	6 Years
\$0	General County Bonds	\$0	\$0	\$0	\$0	\$0	\$0	\$0	\$0	
\$5,983	General Fund PayGo	\$5,983	\$5,983	\$0	\$0	\$0	\$0	\$0	\$0	
\$5,983	Total	\$5,983	\$5,983	\$0	\$0	\$0	\$0	\$0	\$0	
More	(Less) Than Prior Year Program:	\$0	\$0	\$0	\$0	\$0	\$0	\$0	\$0	Multi-Yr

July 1, 2018 Page 159b

### D562500 CSX DMP Site Restoration

### **Class: Dredging**

### FY2019 Council Approved

### **Description**

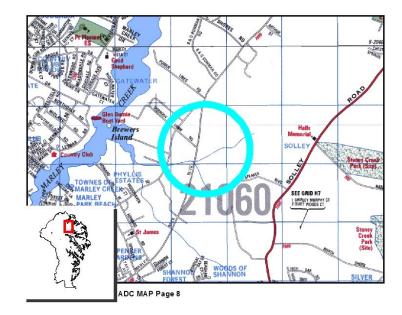
This Project is for the restoration of the Dredge Material Placement (DMP) site on Marley Neck Blvd. to include design and construction to restore the embankment, liner and perimeter fencing.

### **Benefit**

Rehabiliation of County dredging infrastucture to extend its useful life.

### **Amendment History**

CC removed \$50k via AMD #14 to Bill 36-17. Prior Approved reduced via Bill 26-18.



Prior Year			Prior	Budget	Capital Program (\$000)					Beyond
Project Total	Phase	Project Total	Approval	FY2019	FY2020	FY2021	FY2022	FY2023	FY2024	6 Years
\$65,000	Plans and Engineering	\$65,000	\$65,000	\$0	\$0	\$0	\$0	\$0	\$0	\$0
\$190,000	Construction	\$117,000	\$117,000	\$0	\$0	\$0	\$0	\$0	\$0	\$0
\$22,000	Overhead	\$22,000	\$22,000	\$0	\$0	\$0	\$0	\$0	\$0	\$0
\$277,000	Total	\$204,000	\$204,000	\$0	\$0	\$0	\$0	\$0	\$0	\$0
More	(Less) Than Prior Year Program:	(\$73,000)	(\$73,000)	\$0	\$0	\$0	\$0	\$0	\$0	\$0

July 1, 2018 Page 160a

## **Capital Budget and Program**

D562500 CSX DMP Site Restoration Class: Dredging FY2019 Council Approved

### **Project Status**

1. Current status of this Project: Complete

2. Action taken in Current Fiscal Year: None

3. Action required to complete this Project: None

### **Change from Prior Year**

1. Change in Name or Description: None

2. Change in Total Project Cost: None

3. Change in Scope: None

4. Change in Timing: None

**Estimated Operating Budget Impact:** Indeterminate

### **Initial Total Project Cost Estimate**

### **Financial Activity**

FY 2015	\$327,000		Expended	Encumbered	Total
		April 1, 2017	\$199,400	\$36,209	\$235,609
		April 1, 2018	\$202,214	\$0	\$202,214

Prior Year			Prior	Budget		Beyond				
Project Total	Funding	Project Total	Approval	FY2019	FY2020	FY2021	FY2022	FY2023	FY2024	6 Years
\$277,000	General County Bonds	\$204,000	\$204,000	\$0	\$0	\$0	\$0	\$0	\$0	\$0
\$277,000	Total	\$204,000	\$204,000	\$0	\$0	\$0	\$0	\$0	\$0	\$0
More	e (Less) Than Prior Year Program:	(\$73,000)	(\$73,000)	\$0	\$0	\$0	\$0	\$0	\$0	\$0

July 1, 2018 Page 160b

## **Capital Budget and Program**

### D562600 Rock Creek DMP Restoration

### **Class: Dredging**

# FY2019 Council Approved

### **Description**

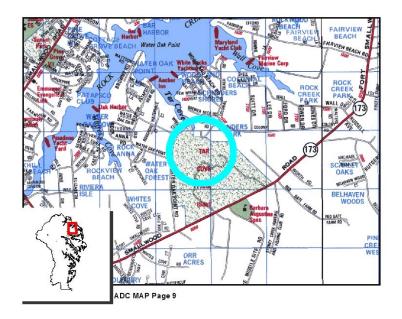
This Project is for the restoration of the Rock Creek Dredge Material Placement (DMP) site on Water Oak Point Rd. to include design and construction to restore the embankment and provide an additional 25,000 cubic yard capacity.

### **Benefit**

Rehabilitation of County dredging infrastucture to extend its useful life and Service Expansion to provide added capacity in support of the County Dredging program.

### **Amendment History**

CC removed \$290k via AMD #15 to Bill 36-17. Prior Approved reduced via Bill 26-18.



Prior Year			Prior	Budget	Capital Program (\$000)					Beyond
Project Total	Phase	Project Total	Approval	FY2019	FY2020	FY2021	FY2022	FY2023	FY2024	6 Years
\$65,000	Plans and Engineering	\$65,000	\$65,000	\$0	\$0	\$0	\$0	\$0	\$0	\$0
\$222,000	Construction	\$151,000	\$151,000	\$0	\$0	\$0	\$0	\$0	\$0	\$0
\$41,000	Overhead	\$41,000	\$41,000	\$0	\$0	\$0	\$0	\$0	\$0	\$0
\$328,000	Total	\$257,000	\$257,000	\$0	\$0	\$0	\$0	\$0	\$0	\$0
More	(Less) Than Prior Year Program:	(\$71,000)	(\$71,000)	\$0	\$0	\$0	\$0	\$0	\$0	\$0

July 1, 2018 Page 161a

## **Capital Budget and Program**

D562600 Rock Creek DMP Restoration Class: Dredging FY2019 Council Approved

### **Project Status**

- 1. Current status of this Project: Active
- 2. Action taken in Current Fiscal Year: Construction
- 3. Action required to complete this Project: Performance

### **Change from Prior Year**

- 1. Change in Name or Description: None
- 2. Change in Total Project Cost: None
- 3. Change in Scope: None
- 4. Change in Timing: None

**Estimated Operating Budget Impact:** Indeterminate

### **Initial Total Project Cost Estimate**

### **Financial Activity**

FY 2015	\$618,000		Expended	Encumbered	Total
		April 1, 2017	\$31,557	\$226,005	\$257,562
		April 1, 2018	\$256,192	\$0	\$256,192

Prior Year			Prior	Budget		Beyond				
Project Total	Funding	Project Total	Approval	FY2019	FY2020	FY2021	FY2022	FY2023	FY2024	6 Years
\$328,000	General County Bonds	\$257,000	\$257,000	\$0	\$0	\$0	\$0	\$0	\$0	\$0
\$328,000	Total	\$257,000	\$257,000	\$0	\$0	\$0	\$0	\$0	\$0	\$0
More	e (Less) Than Prior Year Program:	(\$71,000)	(\$71,000)	\$0	\$0	\$0	\$0	\$0	\$0	\$0

July 1, 2018 Page 161b

## **D562700** Rockhold Crk County Dredging

### **Class: Dredging**

## FY2019 Council Approved

## Description

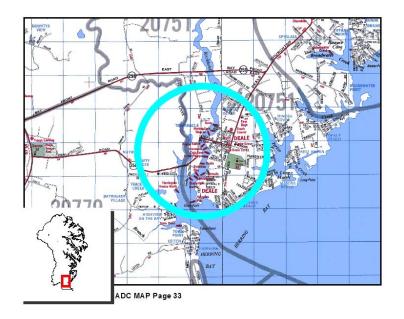
This project is to dredge the Rockhold Creek County Channel to restore recreational boating to the community. The Project includes design and construction of the dredge material placement (DMP) site at the headwaters of Rockhold Creek, dredging approximately 23,400 cubic yards of material from the Rockhold Creek County channel.

#### **Benefit**

Restore recreational boating access to the community.

### **Amendment History**

Prior Approved reduced via Bill 26-18.



Prior Year			Prior	Budget	Capital Program (\$000)					Beyond
Project Total	Phase	Project Total	Approval	FY2019	FY2020	FY2021	FY2022	FY2023	FY2024	6 Years
\$254,000	Plans and Engineering	\$254,000	\$254,000	\$0	\$0	\$0	\$0	\$0	\$0	\$0
\$20,000	Land	\$20,000	\$20,000	\$0	\$0	\$0	\$0	\$0	\$0	\$0
\$2,269,000	Construction	\$2,077,000	\$2,191,000	(\$114,000)	\$0	\$0	\$0	\$0	\$0	\$0
\$180,000	Overhead	\$174,000	\$180,000	(\$6,000)	\$0	\$0	\$0	\$0	\$0	\$0
\$2,723,000	Total	\$2,525,000	\$2,645,000	(\$120,000)	\$0	\$0	\$0	\$0	\$0	\$0
More	(Less) Than Prior Year Program:	(\$198,000)	(\$78,000)	(\$120,000)	\$0	\$0	\$0	\$0	\$0	\$0

July 1, 2018 Page 162a

## **Capital Budget and Program**

## D562700 Rockhold Crk County Dredging Class: Dredging FY2019 Council Approved

### **Project Status**

1. Current status of this Project: Complete

2. Action taken in Current Fiscal Year: None

3. Action required to complete this Project: None

### **Change from Prior Year**

1. Change in Name or Description: Removed "... and closure of the DMP site." as the DMP site will stay open.

2. Change in Total Project Cost: Reduced based on actual cost.

3. Change in Scope: None

4. Change in Timing: None

Estimated Operating Budget Impact: Indeterminate

### **Initial Total Project Cost Estimate**

### **Financial Activity**

FY 2015	\$2,978,000		Expended	Encumbered	Total
		April 1, 2017	\$2,306,630	\$34,021	\$2,340,651
		April 1, 2018	\$2,424,710	\$0	\$2,424,710

Prior Year			Prior	Budget		Beyond				
Project Total	Funding	Project Total	Approval	FY2019	FY2020	FY2021	FY2022	FY2023	FY2024	6 Years
\$1,342,000	General County Bonds	\$1,264,000	\$1,264,000	\$0	\$0	\$0	\$0	\$0	\$0	\$0
\$1,381,000	MD Waterway Improvement	\$1,261,000	\$1,381,000	(\$120,000)	\$0	\$0	\$0	\$0	\$0	\$0
\$2,723,000	Total	\$2,525,000	\$2,645,000	(\$120,000)	\$0	\$0	\$0	\$0	\$0	\$0
More	e (Less) Than Prior Year Program:	(\$198,000)	(\$78,000)	(\$120,000)	\$0	\$0	\$0	\$0	\$0	\$0

July 1, 2018 Page 162b

## **Capital Budget and Program**

## Q463600 Waterway Improv Proj Pln

**Class: Dredging** 

FY2019

**Council Approved** 

### **Description**

This project is to complete feasibility study, schematic design and permit acquisition for future planned dredging, water quality improvement, DMP site and watershed retrofit projects in the waterway class. This will be a revolving fund project to be repaid by those that move to stand alone projects for design and construction. This project is linked to Q5146 Waterway Imp.

## Location

## Countywide

### **Benefit**

Advanced planning for dredging and water quality projects.

### **Amendment History**

Prior approval has been adjusted to show the closing of jobs on this project. County Council removed \$128,000 via amendment #55 to Bill 24-09. Council removed \$54,000 via amendments #16 and #98 to Bill 31-12.

Prior Year			Prior	ior Budget		Capital Program (\$000)				
Project Total	Phase	Project Total	Approval	FY2019	FY2020	FY2021	FY2022	FY2023	FY2024	6 Years
\$459,192	Plans and Engineering	\$459,192	\$459,192	\$0	\$0	\$0	\$0	\$0	\$0	
\$41,815	Construction	\$41,815	\$41,815	\$0	\$0	\$0	\$0	\$0	\$0	
\$48,234	Overhead	\$48,234	\$48,234	\$0	\$0	\$0	\$0	\$0	\$0	
\$136,668	Other	\$136,668	\$136,668	\$0	\$0	\$0	\$0	\$0	\$0	
\$685,909	Total	\$685,909	\$685,909	\$0	\$0	\$0	\$0	\$0	\$0	
More	(Less) Than Prior Year Program:	\$0	\$0	\$0	\$0	\$0	\$0	\$0	\$0	Multi-Yr

July 1, 2018 Page 163a

## **Capital Budget and Program**

## Q463600 Waterway Improv Proj Pln Class: Dredging FY2019 Council Approved

### **Project Status**

- 1. Current Status Of This Project: Active
- 2. Action Taken In Current Fiscal Year: Feasibility Studies, Schematic Designs and Permit Acquisitions.
- 3. Action Required To Complete This Project: Multi-Year

### **Change from Prior Year**

- 1. Change in Name or Description: None
- 2. Change in Total Project Cost: None
- 3. Change in Scope: None
- 4. Change in Timing: None

Estimated Operating Budget Impact: None

### **Initial Total Project Cost Estimate**

### **Financial Activity**

FY 1997	\$600,000		Expended	Encumbered	Total
		April 1, 2017	\$581,582	\$31,682	\$613,264
		April 1, 2018	\$341,706	\$76,864	\$418,570

Prior Year			Prior	Budget	Capital Program (\$000)					Beyond
Project Total	Funding	Project Total	Approval	FY2019	FY2020	FY2021	FY2022	FY2023	FY2024	6 Years
\$358,416	General County Bonds	\$358,416	\$358,416	\$0	\$0	\$0	\$0	\$0	\$0	
\$327,493	General Fund PayGo	\$327,493	\$327,493	\$0	\$0	\$0	\$0	\$0	\$0	
\$685,909	Total	\$685,909	\$685,909	\$0	\$0	\$0	\$0	\$0	\$0	
More	(Less) Than Prior Year Program:	\$0	\$0	\$0	\$0	\$0	\$0	\$0	\$0	Multi-Yr

July 1, 2018 Page 163b

## **Capital Budget and Program**

### **Q475000** Waterway Dredge Placement

**Class: Dredging** 

FY2019

**Council Approved** 

### **Description**

This project is intended to provide material placement capacity for dredged material from miscellaneous waterway Dredging Projects in Anne Arundel County.

This project is intended to authorize permitting, design, construction and right of way/land acquisition for placement of material in upland, shoreline or in-water sites (to be determined) to meet the needs of main channel projects identified elsewhere in the CIP. Beneficial reuse of dredge material for examples such as shoreline erosion control, marsh creation, wetland creation or other similar planned environmental habitat enhancement concepts will be considered for material placement.

## Location

## Countywide

#### **Benefit**

Provides capacity for dredging projects.

### **Amendment History**

County Council adjusts FY2001 request and FY2002 program via amendments #2 and #3 to Bill #28-00. Prior approval has been adjusted to show the closing of jobs on this project.

Prior Year			Prior	Prior Budget		Capital Program (\$000)				
Project Total	Phase	Project Total	Approval	FY2019	FY2020	FY2021	FY2022	FY2023	FY2024	6 Years
\$392,763	Plans and Engineering	\$234,853	\$107,853	\$127,000	\$0	\$0	\$0	\$0	\$0	
\$1,000	Land	\$1,000	\$1,000	\$0	\$0	\$0	\$0	\$0	\$0	
\$1,598,000	Construction	\$2,518,000	\$1,598,000	\$920,000	\$0	\$0	\$0	\$0	\$0	
\$135,499	Overhead	\$138,233	\$121,233	\$17,000	\$0	\$0	\$0	\$0	\$0	
\$2,127,262	Total	\$2,892,086	\$1,828,086	\$1,064,000	\$0	\$0	\$0	\$0	\$0	
More	(Less) Than Prior Year Program:	\$764,824	(\$299,176)	\$1,064,000	\$0	\$0	\$0	\$0	\$0	Multi-Yr

July 1, 2018 Page 164a

## **Capital Budget and Program**

Q475000 Waterway Dredge Placement Class: Dredging FY2019 Council Approved

### **Project Status**

1. Current Status Of This Project: Active

2. Action Taken In Current Fiscal Year: Multi-Year

3. Action Required To Complete This Project: Multi-Year

### **Change from Prior Year**

1. Change in Name or Description: None

2. Change in Total Project Cost: Increase based on current cost estimate

3. Change in Scope: None

4. Change in Timing: None

**Estimated Operating Budget Impact:** None

### **Initial Total Project Cost Estimate**

### **Financial Activity**

FY 1998	\$1,296,000		Expended	Encumbered	Total
		April 1, 2017	\$409,479	\$213,092	\$622,571
		April 1, 2018	\$520,693	\$36,452	\$557,145

Prior Year			Prior	Budget	Capital Program (\$000)					Beyond
Project Total	Funding	Project Total	Approval	FY2019	FY2020	FY2021	FY2022	FY2023	FY2024	6 Years
\$2,127,262	General County Bonds	\$2,892,086	\$1,828,086	\$1,064,000	\$0	\$0	\$0	\$0	\$0	
\$0	WPRF Bonds	\$0	\$0	\$0	\$0	\$0	\$0	\$0	\$0	
\$0	Other State Grants	\$0	\$0	\$0	\$0	\$0	\$0	\$0	\$0	
\$2,127,262	Total	\$2,892,086	\$1,828,086	\$1,064,000	\$0	\$0	\$0	\$0	\$0	
More	(Less) Than Prior Year Program:	\$764,824	(\$299,176)	\$1,064,000	\$0	\$0	\$0	\$0	\$0	Multi-Yr

July 1, 2018 Page 164b

## **Capital Budget and Program**

## **Q500000** DMP Site Management

**Class: Dredging** 

FY2019

**Council Approved** 

### **Description**

This project is for consultant and contractor services for management of dredge material in and out of DMP sites as well as routine maintenance. Additionally, this project will pay the lease cost for various DMP sites as well as the one time cost for the Regional DMP Site closure.

## Location

## Countywide

#### **Benefit**

Provides capacity for dredging projects.

### **Amendment History**

Prior approval has been adjusted to show the closing of jobs on this project. Removed \$50k via AMD #65 to Bill 36-17.

Prior Year			Prior Approval	Budget		Beyond				
Project Total	Phase	Project Total		FY2019	FY2020	FY2021	FY2022	FY2023	FY2024	6 Years
\$127,279	Plans and Engineering	\$138,279	\$72,279	\$11,000	\$11	\$11	\$11	\$11	\$11	
\$22,000	Land	\$23,000	\$17,000	\$1,000	\$1	\$1	\$1	\$1	\$1	
\$1,296,206	Construction	\$1,246,214	\$528,214	\$78,000	\$128	\$128	\$128	\$128	\$128	
\$113,786	Overhead	\$118,410	\$58,410	\$10,000	\$10	\$10	\$10	\$10	\$10	
\$0	Other	\$0	\$0	\$0	\$0	\$0	\$0	\$0	\$0	
\$1,559,271	Total	\$1,525,903	\$675,903	\$100,000	\$150	\$150	\$150	\$150	\$150	
More	(Less) Than Prior Year Program:	(\$33,368)	(\$133,368)	(\$50,000)	\$0	\$0	\$0	\$0	\$150	Multi-Yr

July 1, 2018 Page 165a

## **Capital Budget and Program**

Q500000 DMP Site Management Class: Dredging FY2019 Council Approved

### **Project Status**

1. Current Status Of This Project: Active

2. Action Taken In Current Fiscal Year: DMP Site Management

3. Action Required To Complete This Project: Multi-Year

### **Change from Prior Year**

1. Change in Name or Description: None

2. Change in Total Project Cost: Added FY24 Funding

3. Change in Scope: None

4. Change in Timing: None

Estimated Operating Budget Impact: None

### **Initial Total Project Cost Estimate**

### **Financial Activity**

FY 2000	\$600,000		Expended	Encumbered	Total
		April 1, 2017	\$466,281	\$7,777	\$474,058
		April 1, 2018	\$463,667	\$46,481	\$510,148

Prior Year			Prior	Budget	Capital Program (\$000)					
Project Total	Funding	Project Total	Approval	FY2019	FY2020	FY2021	FY2022	FY2023	FY2024	6 Years
\$1,509,845	General Fund PayGo	\$1,476,477	\$626,477	\$100,000	\$150	\$150	\$150	\$150	\$150	
\$49,426	MD Waterway Improvement	\$49,426	\$49,426	\$0	\$0	\$0	\$0	\$0	\$0	
\$1,559,271	Total	\$1,525,903	\$675,903	\$100,000	\$150	\$150	\$150	\$150	\$150	
More	e (Less) Than Prior Year Program:	(\$33,368)	(\$133,368)	(\$50,000)	\$0	\$0	\$0	\$0	\$150	Multi-Yr

July 1, 2018 Page 165b

Q514100 Sloop, Eli&Long Coves Retrofits

### **Class: Dredging**

## FY2019 Council Approved

### **Description**

This project Consists of Stream Channel Restoration in the Sloop, Eli and Long Coves Drainage Areas. The Existing Stream Channels are Eroding and Depositing Silt in the Nearby Sloop, Eli and Long Coves off Stoney Creek.

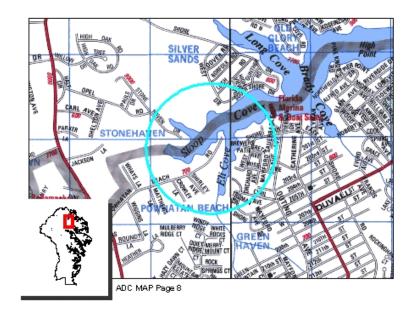
These coves were dredged under Project Q497400.

#### **Benefit**

Water qualiy improvement in connection with a dredging project.

### **Amendment History**

County Council removed \$125,000 of prior approved PayGo funding and replaced with bond funding via amendment #49 to Bill 28-10.



Prior Year			Prior	9	Capital Program (\$000)					Beyond
Project Total	Phase	Project Total	Approval		FY2020	FY2021	FY2022	FY2023	FY2024	6 Years
\$398,280	Plans and Engineering	\$398,280	\$398,280	\$0	\$0	\$0	\$0	\$0	\$0	\$0
\$96,911	Land	\$96,911	\$96,911	\$0	\$0	\$0	\$0	\$0	\$0	\$0
\$729,547	Construction	\$729,547	\$729,547	\$0	\$0	\$0	\$0	\$0	\$0	\$0
\$62,839	Overhead	\$62,839	\$62,839	\$0	\$0	\$0	\$0	\$0	\$0	\$0
\$1,287,576	Total	\$1,287,576	\$1,287,576	\$0	\$0	\$0	\$0	\$0	\$0	\$0
More	(Less) Than Prior Year Program:	\$0	\$0	\$0	\$0	\$0	\$0	\$0	\$0	\$0

July 1, 2018 Page 166a

## **Capital Budget and Program**

**Council Approved** Q514100 Sloop, Eli&Long Coves Retrofits **Class: Dredging** FY2019

### **Project Status**

1. Current Status Of This Project: Active

2. Action Taken In Current Fiscal Year: Design

3. Action Required To Complete This Project: Complete Design, Construction and

Performance

### **Change from Prior Year**

1. Change in Name or Description: None

2. Change in Total Project Cost: None

3. Change in Scope: None

4. Change in Timing: None

Estimated Operating Budget Impact: None

### **Initial Total Project Cost Estimate**

### **Financial Activity**

FY 2002	\$1,099,000		Expended	Encumbered	Total
		April 1, 2017	\$342,859	\$73,254	\$416,113
		April 1, 2018	\$344,794	\$71,396	\$416,190

Prior Year			Prior	Budget	Capital Program (\$000)					Beyond
Project Total	Funding	Project Total	Approval	FY2019	FY2020	FY2021	FY2022	FY2023	FY2024	6 Years
\$1,287,576	General County Bonds	\$1,287,576	\$1,287,576	\$0	\$0	\$0	\$0	\$0	\$0	\$0
\$1,287,576	Total	\$1,287,576	\$1,287,576	\$0	\$0	\$0	\$0	\$0	\$0	\$0
More	(Less) Than Prior Year Program:	\$0	\$0	\$0	\$0	\$0	\$0	\$0	\$0	\$0

Page 166b July 1, 2018

## **Capital Budget and Program**

### **Q514600** Waterway Improvement Program

**Class: Dredging** 

FY2019 Council Approved

### **Description**

The sole purpose of this project is to serve as a "place holder" in the program years of the capital program. It is common in this class of projects for there to be insufficient information to provide for the creation of specific project requests in the third, fourth and fifth years of the capital program. However, experience has shown that specific projects will, in fact, be generated for these program years in subsequent budget years. This project provides a mechanism for planning for these expected costs. This project is linked to Q4636 Waterway Proj Pln.

This project will not be the subject of any appropriation and therefore no expenditures will ever accrue against this project. This project provides a mechanism for setting-aside County matching funds for projects that are funded by the State.

## Location

## Countywide

#### **Benefit**

Provides a mechanism for financial planning in the program years.

### **Amendment History**

Prior Year			Prior	Budget	Capital Program (\$000)					Beyond
Project Total	Phase	Project Total	Approval	FY2019	FY2020	FY2021	FY2022	FY2023	FY2024	6 Years
\$5,000,000	Other	\$5,000,000	\$0	\$0	\$1,000	\$1,000	\$1,000	\$1,000	\$1,000	
\$5,000,000	Total	\$5,000,000	\$0	\$0	\$1,000	\$1,000	\$1,000	\$1,000	\$1,000	
More	(Less) Than Prior Year Program:	\$0	\$0	(\$1,000,000)	\$0	\$0	\$0	\$0	\$1,000	Multi-Yr

July 1, 2018 Page 167a

## **Capital Budget and Program**

### **Q514600** Waterway Improvement Program

## **Class: Dredging**

### FY2019 Council Approved

### **Project Status**

1. Current Status Of This Project: Programmed

2. Action Taken In Current Fiscal Year: Multi-Year

3. Action Required To Complete This Project: Multi-Year

#### **Change from Prior Year**

1. Change in Name or Description: None

2. Change in Total Project Cost: Added FY24 funding; deleted FY19 programmed funding as specific new projects have been added to FY19 budget consistent with the purpose of this project.

3. Change in Scope: None

4. Change in Timing: None

Estimated Operating Budget Impact: None

### **Initial Total Project Cost Estimate**

### **Financial Activity**

FY 2002	\$8,755,000		Expended	Encumbered	Total
		April 1, 2017	\$0	\$0	\$0
		April 1, 2018	\$0	\$0	\$0
		April 1, 2010	φυ	φυ	φυ

Prior Year			Prior	Budget		Beyond				
Project Total	Funding	Project Total	Approval	FY2019	FY2020	FY2021	FY2022	FY2023	FY2024	6 Years
\$5,000,000	General County Bonds	\$5,000,000	\$0	\$0	\$1,000	\$1,000	\$1,000	\$1,000	\$1,000	
\$5,000,000	Total	\$5,000,000	\$0	\$0	\$1,000	\$1,000	\$1,000	\$1,000	\$1,000	
More	(Less) Than Prior Year Program:	\$0	\$0	(\$1,000,000)	\$0	\$0	\$0	\$0	\$1,000	Multi-Yr

July 1, 2018 Page 167b

## **Capital Budget and Program**

### Q542900 SAV Monitoring

**Class: Dredging** 

FY2019

**Council Approved** 

### **Description**

This project provides funds for Submerged Aquatic Vegetation (SAV) surveying of prior, proposed and programmed dredging projects. These surveys are a requirement of the regulatory agencies to determine dredging limits and documenting the impact of dredging on the SAV. The surveys are conducted twice each year during the Spring and Summer SAV growing seasons.

### Location

## Countywide

#### Benefit

The U.S, Army Corps of Engineers requires that several years of SAV surveys be performed before and after the actual dredging. This Project provides a funding source to perform the SAV surveys since dredging projects are programmed and funds are only available in the fiscal year the dredging is performed.

### **Amendment History**

County Council removed \$43k in Bond funding and replaced with PayGo funding via amendment #53 to Bill 24-09. CC removed \$50k in each program year via amendment #62 to Bill 24-09. CC switched funding sources via AMD #22 to Bill 36-17.

Prior Year			Prior Approval	Budget	Capital Program (\$000)					Beyond
Project Total	Phase	Project Total		FY2019	FY2020	FY2021	FY2022	FY2023	FY2024	6 Years
\$331,815	Plans and Engineering	\$330,737	\$60,737	\$45,000	\$45	\$45	\$45	\$45	\$45	\$0
(\$23,748)	Construction	(\$23,748)	(\$23,748)	\$0	\$0	\$0	\$0	\$0	\$0	\$0
\$44,721	Overhead	\$47,859	\$17,859	\$5,000	\$5	\$5	\$5	\$5	\$5	\$0
\$352,788	Total	\$354,848	\$54,848	\$50,000	\$50	\$50	\$50	\$50	\$50	\$0
More	(Less) Than Prior Year Program:	\$2,060	(\$47,940)	\$0	\$0	\$0	\$0	\$0	\$50	\$0

July 1, 2018 Page 168a

## **Capital Budget and Program**

### Q542900 SAV Monitoring

# toring Class: Dredging

### FY2019 Council Approved

### **Project Status**

1. Current Status Of This Project: Active

2. Action Taken In Current Fiscal Year: SAV Monitoring

3. Action Required To Complete This Project: Multi-Year

### **Change from Prior Year**

1. Change in Name or Description: None

2. Change in Total Project Cost: Added FY24 Funding

3. Change in Scope: None

4. Change in Timing: None

Estimated Operating Budget Impact: Less than \$100,000 per year

### **Initial Total Project Cost Estimate**

### **Financial Activity**

FY 2008	\$100,000		Expended	Encumbered	Total
		April 1, 2017	\$47,239	\$1,575	\$48,813
		April 1, 2018	\$41,671	\$0	\$41,671

Prior Year	Funding		Prior	Budget		Beyond				
Project Total		Project Total	Approval	FY2019	FY2020	FY2021	FY2022	FY2023	FY2024	6 Years
\$352,788	General Fund PayGo	\$354,848	\$54,848	\$50,000	\$50	\$50	\$50	\$50	\$50	\$0
\$352,788	Total	\$354,848	\$54,848	\$50,000	\$50	\$50	\$50	\$50	\$50	\$0
More	e (Less) Than Prior Year Program:	\$2,060	(\$47,940)	\$0	\$0	\$0	\$0	\$0	\$50	\$0

July 1, 2018 Page 168b

## Q548200 Duvall Creek Dredging

### **Class: Dredging**

### FY2019 Council Approved

### **Description**

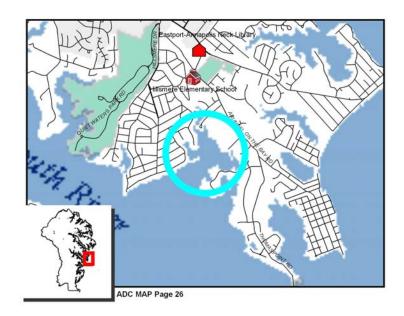
This project is to dredge the Duvall Creek Channel and the headwaters of Kitty Creek to restore recreational boating to the community. One retrofit, phragmites eradication and revegetation, and tidal marsh area restoration are included.

#### **Benefit**

Improved boating conditions and water quality.

### **Amendment History**

County Council removed \$2,295,000 via AMD #62 to Bill 28-10. County Council removed \$1,166,000 via AMD #54 to Bill 27-11. Prior Approved reduced via Bill 26-18. CC removed \$30k via AMD #30 to Bill 37-18.



Prior Year		Prior		Prior Budget	Capital Program (\$000)					Beyond
Project Total	Phase	Project Total	Approval	FY2019	FY2020	FY2021	FY2022	FY2023	FY2024	6 Years
\$167,663	Plans and Engineering	\$167,663	\$167,663	\$0	\$0	\$0	\$0	\$0	\$0	\$0
\$60,000	Land	\$60,000	\$60,000	\$0	\$0	\$0	\$0	\$0	\$0	\$0
\$494,491	Construction	\$257,491	\$419,491	(\$162,000)	\$0	\$0	\$0	\$0	\$0	\$0
\$53,951	Overhead	\$45,951	\$53,951	(\$8,000)	\$0	\$0	\$0	\$0	\$0	\$0
\$776,104	Total	\$531,104	\$701,104	(\$170,000)	\$0	\$0	\$0	\$0	\$0	\$0
More	(Less) Than Prior Year Program:	(\$245,000)	(\$75,000)	(\$170,000)	\$0	\$0	\$0	\$0	\$0	\$0

July 1, 2018 Page 169a

## **Capital Budget and Program**

### Q548200 Duvall Creek Dredging Class: Dredging FY2019 Council Approved

### **Project Status**

1. Current Status Of This Project: Active

2. Action Taken In Current Fiscal Year: Design of Tidal Marsh

3. Action Required To Complete This Project: Complete Construction and Performance of Tidal Marsh Area

#### **Change from Prior Year**

1. Change in Name or Description: None

2. Change in Total Project Cost: Reduced based on actual cost.

3. Change in Scope: None

4. Change in Timing: None

**Estimated Operating Budget Impact:** Indeterminate

### **Initial Total Project Cost Estimate**

### **Financial Activity**

FY 2012	\$1,480,000		Expended	Encumbered	Total
		April 1, 2017	\$326,230	\$86,136	\$412,366
		April 1, 2018	\$328,314	\$84,395	\$412,708

Prior Year			Prior Approval	Budget		Beyond				
Project Total	Funding	Project Total		FY2019	FY2020	FY2021	FY2022	FY2023	FY2024	6 Years
\$776,104	General County Bonds	\$531,104	\$701,104	(\$170,000)	\$0	\$0	\$0	\$0	\$0	\$0
\$0	MD Waterway Improvement	\$0	\$0	\$0	\$0	\$0	\$0	\$0	\$0	\$0
\$776,104	Total	\$531,104	\$701,104	(\$170,000)	\$0	\$0	\$0	\$0	\$0	\$0
More	(Less) Than Prior Year Program:	(\$245,000)	(\$75,000)	(\$170,000)	\$0	\$0	\$0	\$0	\$0	\$0

July 1, 2018 Page 169b

## **Capital Budget and Program**

## **Q561900** Upper West River Dredging

## **Class: Dredging**

## FY2019 Council Approved

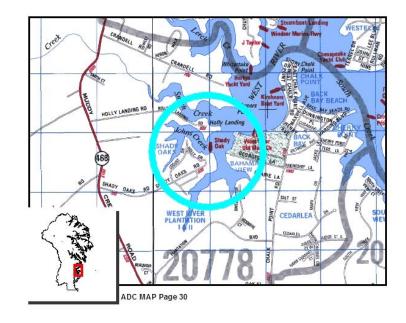
### **Description**

This project is to dredge the Upper West River and Johns Creek Channels to restore recreational boating to the community. Construction will include dredging approximately 9,000 cubic yards of material from Upper West River and Johns Creek Channels.

### **Benefit**

Restore recreational boating access to the community.

### **Amendment History**



Prior Year			Prior	Budget	Capital Program (\$000)					Beyond
Project Total Phase	Phase	Project Total	Approval	FY2019	FY2020	FY2021	FY2022	FY2023	FY2024	6 Years
\$159,000	Plans and Engineering	\$159,000	\$159,000	\$0	\$0	\$0	\$0	\$0	\$0	\$0
\$0	Land	\$0	\$0	\$0	\$0	\$0	\$0	\$0	\$0	\$0
\$670,000	Construction	\$670,000	\$670,000	\$0	\$0	\$0	\$0	\$0	\$0	\$0
\$58,000	Overhead	\$58,000	\$58,000	\$0	\$0	\$0	\$0	\$0	\$0	\$0
\$887,000	Total	\$887,000	\$887,000	\$0	\$0	\$0	\$0	\$0	\$0	\$0
More	(Less) Than Prior Year Program:	\$0	\$0	\$0	\$0	\$0	\$0	\$0	\$0	\$0

July 1, 2018 Page 170a

## **Capital Budget and Program**

Q561900 Upper West River Dredging Class: Dredging FY2019 Council Approved

### **Project Status**

1. Current Status Of This Project: Active

2. Action Taken In Current Fiscal Year: Design DMP Capacity Restoration

3. Action Required To Complete This Project: Construction and Performance

### **Change from Prior Year**

1. Change in Name or Description: None

2. Change in Total Project Cost: None

3. Change in Scope: None

4. Change in Timing: None

**Estimated Operating Budget Impact:** Indeterminate

### **Initial Total Project Cost Estimate**

### **Financial Activity**

FY 2014	\$1,382,000		Expended	Encumbered	Total
		April 1, 2017	\$527,406	\$333,072	\$860,478
		April 1, 2018	\$528,008	\$333,072	\$861,080

Prior Year			Prior Budget	Capital Program (\$000)					Beyond	
Project Total	Funding	Project Total	Approval	FY2019	FY2020	FY2021	FY2022	FY2023	FY2024	6 Years
\$481,000	General County Bonds	\$481,000	\$481,000	\$0	\$0	\$0	\$0	\$0	\$0	\$0
\$406,000	MD Waterway Improvement	\$406,000	\$406,000	\$0	\$0	\$0	\$0	\$0	\$0	\$0
\$887,000	Total	\$887,000	\$887,000	\$0	\$0	\$0	\$0	\$0	\$0	\$0
More	e (Less) Than Prior Year Program:	\$0	\$0	\$0	\$0	\$0	\$0	\$0	\$0	\$0

July 1, 2018 Page 170b

## **Q567700** Marley Creek Dredging

## **Class: Dredging**

## FY2019 Council Approved

### **Description**

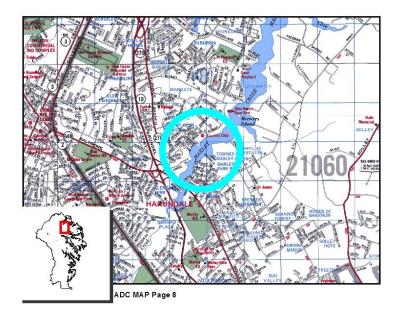
This project is to dredge Marley Creek to restore recreational boating to the community. Construction includes dredging of approximately 4,900 cubic yards of material from Marley Creek Channel.

### **Benefit**

Restore recreational boating access to the community.

## **Amendment History**

Prior Approved reduced via Bill 26-18.



Prior Year			Prior Budget	Capital Program (\$000)					Beyond	
Project Total	Phase	Project Total	Approval	FY2019	FY2020	FY2021	FY2022	FY2023	FY2024	6 Years
\$85,000	Plans and Engineering	\$85,000	\$85,000	\$0	\$0	\$0	\$0	\$0	\$0	\$0
\$0	Land	\$0	\$0	\$0	\$0	\$0	\$0	\$0	\$0	\$0
\$1,019,474	Construction	\$904,474	\$904,474	\$0	\$0	\$0	\$0	\$0	\$0	\$0
\$69,000	Overhead	\$69,000	\$69,000	\$0	\$0	\$0	\$0	\$0	\$0	\$0
\$1,173,474	Total	\$1,058,474	\$1,058,474	\$0	\$0	\$0	\$0	\$0	\$0	\$0
More	(Less) Than Prior Year Program:	(\$115,000)	(\$115,000)	\$0	\$0	\$0	\$0	\$0	\$0	\$0

July 1, 2018 Page 171a

## **Capital Budget and Program**

Q567700 Marley Creek Dredging Class: Dredging FY2019 Council Approved

### **Project Status**

1. Current status of this project: Complete

2. Action taken in Current Fiscal Year: Performance

3. Action required to complete this project: None

### **Change from Prior Year**

1. Change in Name or Description: None

2. Change in Total Project Cost: None

3. Change in Scope: None

4. Change in Timing: None

**Estimated Operating Budget Impact:** Indeterminate

### **Initial Total Project Cost Estimate**

### **Financial Activity**

FY 2016	\$720,000		Expended	Encumbered	Total
		April 1, 2017	\$740,805	\$268,759	\$1,009,564
		April 1, 2018	\$1,058,370	\$0	\$1,058,370

Prior Year			Prior Approval	Budget	Capital Program (\$000)					Beyond
Project Total	Funding	Project Total		FY2019	FY2020	FY2021	FY2022	FY2023	FY2024	6 Years
\$740,615	General County Bonds	\$625,615	\$625,615	\$0	\$0	\$0	\$0	\$0	\$0	\$0
\$75,000	General Fund PayGo	\$75,000	\$75,000	\$0	\$0	\$0	\$0	\$0	\$0	\$0
\$357,859	MD Waterway Improvement	\$357,859	\$357,859	\$0	\$0	\$0	\$0	\$0	\$0	\$0
\$1,173,474	Total	\$1,058,474	\$1,058,474	\$0	\$0	\$0	\$0	\$0	\$0	\$0
More	(Less) Than Prior Year Program:	(\$115,000)	(\$115,000)	\$0	\$0	\$0	\$0	\$0	\$0	\$0

July 1, 2018 Page 171b

## **Capital Budget and Program**

## **Q570400** Upper Magothy River Dredging

## FY2019 Council Approved

### **Description**

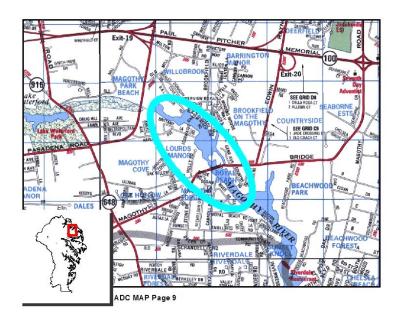
This project funds the design, permitting and construction services associated with dredging of the Upper Magothy River to restore recreational boating. Approximately 3,225 cubic yards of material will be dredged from the Upper Magothy River and placed upland.

### **Benefit**

Restore recreational boating to the community.

### **Amendment History**

Prior Approved reduced via Bill 26-18.



Prior Year		Prior		Budget	Capital Program (\$000)					Beyond
Project Total	Phase	Project Total	Approval	FY2019	FY2020	FY2021	FY2022	FY2023	FY2024	6 Years
\$103,000	Plans and Engineering	\$103,000	\$103,000	\$0	\$0	\$0	\$0	\$0	\$0	\$0
\$20,000	Land	\$20,000	\$20,000	\$0	\$0	\$0	\$0	\$0	\$0	\$0
\$475,000	Construction	\$423,000	\$449,000	(\$26,000)	\$0	\$0	\$0	\$0	\$0	\$0
\$36,000	Overhead	\$36,000	\$36,000	\$0	\$0	\$0	\$0	\$0	\$0	\$0
\$634,000	Total	\$582,000	\$608,000	(\$26,000)	\$0	\$0	\$0	\$0	\$0	\$0
More	(Less) Than Prior Year Program:	(\$52,000)	(\$26,000)	(\$26,000)	\$0	\$0	\$0	\$0	\$0	\$0

July 1, 2018 Page 172a

**Class: Dredging** 

## **Capital Budget and Program**

Q570400 Upper Magothy River Dredging Class: Dredging FY2019 Council Approved

### **Project Status**

1. Current Status of this Project: Complete

2. Action Taken in Current FY: Construcion

3. Action Required to Complete This Project: None

### **Change from Prior Year**

1. Change In Name Or Description: None

2. Change In Total Project Cost: Reduced based on actual cost

3. Change In Scope: None

4. Change In Timing: None

**Estimated Operating Budget Impact:** Indeterminate

### **Initial Total Project Cost Estimate**

### **Financial Activity**

FY 2017	\$634,000		Expended	Encumbered	Total
		April 1, 2017	\$482,128	\$17,145	\$499,273
		April 1, 2018	\$581,076	\$0	\$581,076

Prior Year			Prior	Budget	Capital Program (\$000)					
Project Total	Funding	Project Total	Approval	FY2019	FY2020	FY2021	FY2022	FY2023	FY2024	6 Years
\$345,000	General County Bonds	\$293,000	\$319,000	(\$26,000)	\$0	\$0	\$0	\$0	\$0	\$0
\$289,000	MD Waterway Improvement	\$289,000	\$289,000	\$0	\$0	\$0	\$0	\$0	\$0	\$0
\$634,000	Total	\$582,000	\$608,000	(\$26,000)	\$0	\$0	\$0	\$0	\$0	\$0
More	(Less) Than Prior Year Program:	(\$52,000)	(\$26,000)	(\$26,000)	\$0	\$0	\$0	\$0	\$0	\$0

July 1, 2018 Page 172b

## Q570500 Rock Creek Dredging

## **Class: Dredging**

### FY2019 Council Approved

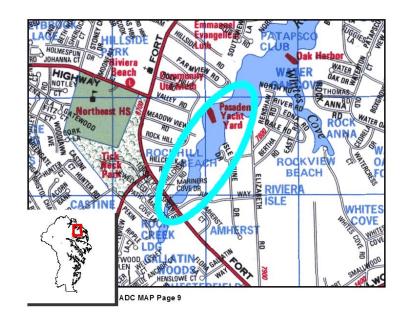
### **Description**

This project funds the design, permitting and construction services associated with dredging of Rock Creek to restore recreational boating. Approximately 800 cubic yards of material will be dredged from Rock Creek and placed upland.

### **Benefit**

Restore recreational boating to the community.

### **Amendment History**



Prior Year			Prior	Budget	Capital Program (\$000)					Beyond
Project Total	Phase	Project Total	Approval	FY2019	FY2020	FY2021	FY2022	FY2023	FY2024	6 Years
\$57,000	Plans and Engineering	\$53,000	\$57,000	(\$4,000)	\$0	\$0	\$0	\$0	\$0	\$0
\$20,000	Land	\$0	\$20,000	(\$20,000)	\$0	\$0	\$0	\$0	\$0	\$0
\$125,000	Construction	\$195,000	\$125,000	\$70,000	\$0	\$0	\$0	\$0	\$0	\$0
\$12,000	Overhead	\$12,000	\$12,000	\$0	\$0	\$0	\$0	\$0	\$0	\$0
\$214,000	Total	\$260,000	\$214,000	\$46,000	\$0	\$0	\$0	\$0	\$0	\$0
More	(Less) Than Prior Year Program:	\$46,000	\$0	\$46,000	\$0	\$0	\$0	\$0	\$0	\$0

July 1, 2018 Page 173a

## **Capital Budget and Program**

Q570500 Rock Creek Dredging Class: Dredging FY2019 Council Approved

### **Project Status**

1. Current Status of this Project: Active

2. Action Taken in Current FY: Performance

3. Action Required to Complete This Project: Performance

### **Change from Prior Year**

1. Change In Name Or Description: None

2. Change In Total Project Cost: Increase Based on Bid

3. Change In Scope: None

4. Change In Timing: None

**Estimated Operating Budget Impact:** Indeterminate

### **Initial Total Project Cost Estimate**

### **Financial Activity**

FY 2017	\$214,000		Expended	Encumbered	Total
		April 1, 2017	\$166,389	\$9,160	\$175,549
		April 1, 2018	\$213,429	\$0	\$213,429

Prior Year Project Total	Funding	Project Total	Prior Approval	Budget FY2019		Beyond				
					FY2020	FY2021	FY2022	FY2023	FY2024	6 Years
\$126,000	General County Bonds	\$136,000	\$126,000	\$10,000	\$0	\$0	\$0	\$0	\$0	\$0
\$88,000	MD Waterway Improvement	\$124,000	\$88,000	\$36,000	\$0	\$0	\$0	\$0	\$0	\$0
\$214,000	Total	\$260,000	\$214,000	\$46,000	\$0	\$0	\$0	\$0	\$0	\$0
More (Less) Than Prior Year Program: \$46,000		\$0	\$46,000	\$0	\$0	\$0	\$0	\$0	\$0	

July 1, 2018 Page 173b

## Q570600 Cocky Creek Dredging 2

## **Class: Dredging**

# FY2019 Council Approved

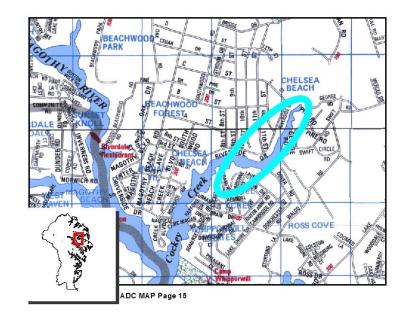
### **Description**

This project funds the design, permitting and construction services associated with dredging of Cocky Creek to restore recreational boating. Approximately 1,800 cubic yards of material will be dredged from Cocky Creek and placed upland.

### **Benefit**

Restore recreational boating to the community.

### **Amendment History**



Prior Year	Phase	Project Total	Prior Approval	Budget FY2019	Capital Program (\$000)					Beyond
Project Total					FY2020	FY2021	FY2022	FY2023	FY2024	6 Years
\$90,000	Plans and Engineering	\$90,000	\$90,000	\$0	\$0	\$0	\$0	\$0	\$0	\$0
\$20,000	Land	\$20,000	\$20,000	\$0	\$0	\$0	\$0	\$0	\$0	\$0
\$300,000	Construction	\$300,000	\$300,000	\$0	\$0	\$0	\$0	\$0	\$0	\$0
\$24,000	Overhead	\$24,000	\$24,000	\$0	\$0	\$0	\$0	\$0	\$0	\$0
\$434,000	Total	\$434,000	\$434,000	\$0	\$0	\$0	\$0	\$0	\$0	\$0
More (Less) Than Prior Year Program: \$0		\$0	\$0	\$0	\$0	\$0	\$0	\$0	\$0	

July 1, 2018 Page 174a

# **Capital Budget and Program**

Q570600 Cocky Creek Dredging 2 Class: Dredging FY2019 Council Approved

**Project Status** 

1. Current Status of this Project: Activet

2. Action Taken in Current FY: Design

3. Action Required to Complete This Project: Construction and Performance

**Change from Prior Year** 

1. Change In Name Or Description: None

2. Change In Total Project Cost: None

3. Change In Scope: Nonet

4. Change In Timing: None

**Estimated Operating Budget Impact:** Indeterminate

#### **Initial Total Project Cost Estimate**

#### **Financial Activity**

FY 2017	\$434,000		Expended	Encumbered	Total
		April 1, 2017	\$0	\$68,974	\$68,974
		April 1, 2018	\$63,444	\$195,489	\$258,934

Prior Year			Prior	Budget		Beyond				
Project Total Funding	Funding	Project Total	Approval	FY2019	FY2020	FY2021	FY2022	FY2023	FY2024	6 Years
\$242,000	General County Bonds	\$242,000	\$242,000	\$0	\$0	\$0	\$0	\$0	\$0	\$0
\$192,000	MD Waterway Improvement	\$192,000	\$192,000	\$0	\$0	\$0	\$0	\$0	\$0	\$0
\$434,000	Total	\$434,000	\$434,000	\$0	\$0	\$0	\$0	\$0	\$0	\$0
More	(Less) Than Prior Year Program:	\$0	\$0	\$0	\$0	\$0	\$0	\$0	\$0	\$0

July 1, 2018 Page 174b

### Q570700 Parker Creek Dredging 2

## **Class: Dredging**

### FY2019 Council Approved

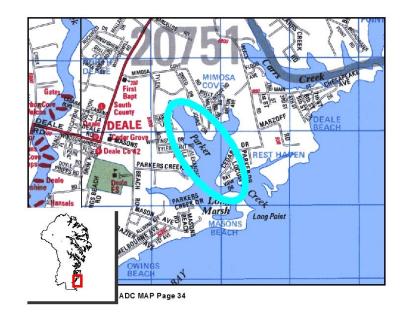
### **Description**

This project funds the design, permitting and construction services associated with dredging of Parker Creek to restore recreational boating. Approximately 4,700 cubic yards of material will be dredged from Parker Creek and placed upland.

#### **Benefit**

Restore recreational boating to the community.

### **Amendment History**



Prior Year		Prior	Budget	Capital Program (\$000)					Beyond	
Project Total	Phase	Project Total	Approval	FY2019	FY2020	FY2021	FY2022	FY2023	FY2024	6 Years
\$90,000	Plans and Engineering	\$90,000	\$90,000	\$0	\$0	\$0	\$0	\$0	\$0	\$0
\$20,000	Land	\$20,000	\$20,000	\$0	\$0	\$0	\$0	\$0	\$0	\$0
\$682,000	Construction	\$682,000	\$682,000	\$0	\$0	\$0	\$0	\$0	\$0	\$0
\$48,000	Overhead	\$48,000	\$48,000	\$0	\$0	\$0	\$0	\$0	\$0	\$0
\$840,000	Total	\$840,000	\$840,000	\$0	\$0	\$0	\$0	\$0	\$0	\$0
More	(Less) Than Prior Year Program:	\$0	\$0	\$0	\$0	\$0	\$0	\$0	\$0	\$0

July 1, 2018 Page 175a

# **Capital Budget and Program**

Q570700 Parker Creek Dredging 2 Class: Dredging FY2019 Council Approved

#### **Project Status**

1. Current Status of this Project: Active

2. Action Taken in Current FY: Design

3. Action Required to Complete This Project: Construction and Performance

#### **Change from Prior Year**

1. Change In Name Or Description: None

2. Change In Total Project Cost: None

3. Change In Scope: None

4. Change In Timing: None

**Estimated Operating Budget Impact:** Indeterminate

#### **Initial Total Project Cost Estimate**

#### **Financial Activity**

FY 2017	\$840,000		Expended	Encumbered	Total
		April 1, 2017	\$0	\$68,639	\$68,639
		April 1, 2018	\$826,410	\$2,021	\$828,431

Prior Year				Budget		Capital Program (\$000)				
Project Total F	Funding	Project Total	Approval	FY2019	FY2020	FY2021	FY2022	FY2023	FY2024	6 Years
\$457,000	General County Bonds	\$457,000	\$457,000	\$0	\$0	\$0	\$0	\$0	\$0	\$0
\$383,000	MD Waterway Improvement	\$383,000	\$383,000	\$0	\$0	\$0	\$0	\$0	\$0	\$0
\$840,000	Total	\$840,000	\$840,000	\$0	\$0	\$0	\$0	\$0	\$0	\$0
More	(Less) Than Prior Year Program:	\$0	\$0	\$0	\$0	\$0	\$0	\$0	\$0	\$0

July 1, 2018 Page 175b

# Q573500 Broadwater Creek Dredging 2

## **Class: Dredging**

# FY2019 Council Approved

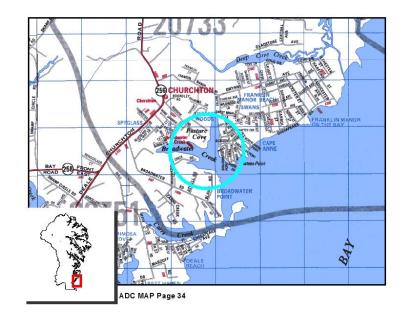
### **Description**

This project funds the design, permitting and construction services associated with dredging of Broadwater Creek to restore recreational boating. Approximately 8,200 cubic yards of material will be dredged from Broadwater Creek and placed upland.

#### **Benefit**

Restore recreational boating to the community.

### **Amendment History**



Prior Year			Prior	Budget	Capital Program (\$000)					Beyond
Project Total	Phase	Project Total	Approval	FY2019	FY2020	FY2021	FY2022	FY2023	FY2024	6 Years
\$95,000	Plans and Engineering	\$95,000	\$95,000	\$0	\$0	\$0	\$0	\$0	\$0	\$0
\$20,000	Land	\$20,000	\$20,000	\$0	\$0	\$0	\$0	\$0	\$0	\$0
\$975,000	Construction	\$975,000	\$975,000	\$0	\$0	\$0	\$0	\$0	\$0	\$0
\$55,000	Overhead	\$55,000	\$55,000	\$0	\$0	\$0	\$0	\$0	\$0	\$0
\$1,145,000	Total	\$1,145,000	\$1,145,000	\$0	\$0	\$0	\$0	\$0	\$0	\$0
More	(Less) Than Prior Year Program:	\$0	\$0	\$0	\$0	\$0	\$0	\$0	\$0	\$0

July 1, 2018 Page 176a

# **Capital Budget and Program**

Q573500 Broadwater Creek Dredging 2 Class: Dredging FY2019 Council Approved

**Project Status** 

1. Current Status of this Project: Active

2. Action Taken in Current FY: Design

3. Action Required to Complete This Project: Construction and Performance

#### **Change from Prior Year**

1. Change In Name Or Description: None

2. Change In Total Project Cost: None

3. Change In Scope: None

4. Change In Timing: None

**Estimated Operating Budget Impact:** Indeterminate

#### **Initial Total Project Cost Estimate**

#### **Financial Activity**

FY 2018	\$1,145,000		Expended	Encumbered	Total
		April 1, 2017	\$0	\$0	\$0
		April 1, 2018	\$26,355	\$103,591	\$129,946

<b>Prior Year</b>			Prior	Budget		Capital Program (\$000)					
Project Total F	Funding	Project Total	Approval	FY2019	FY2020	FY2021	FY2022	FY2023	FY2024	6 Years	
\$619,000	General County Bonds	\$619,000	\$619,000	\$0	\$0	\$0	\$0	\$0	\$0	\$0	
\$526,000	MD Waterway Improvement	\$526,000	\$526,000	\$0	\$0	\$0	\$0	\$0	\$0	\$0	
\$1,145,000	Total	\$1,145,000	\$1,145,000	\$0	\$0	\$0	\$0	\$0	\$0	\$0	
More	(Less) Than Prior Year Program:	\$0	\$0	\$0	\$0	\$0	\$0	\$0	\$0	\$0	

July 1, 2018 Page 176b

### Q573600 Carrs Creek Dredging 2

## **Class: Dredging**

# FY2019 Council Approved

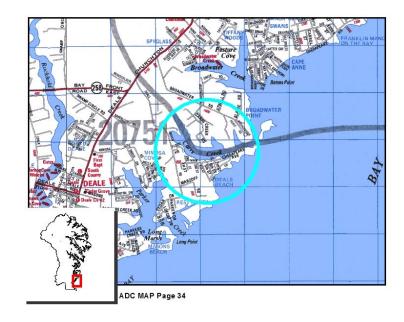
### **Description**

This project funds the design, permitting and construction services associated with dredging of Carrs Creek to restore recreational boating. Approximately 6,000 cubic yards of material will be dredged from Carrs Creek and placed upland.

### **Benefit**

Restore recreational boating to the community.

### **Amendment History**



Prior Year			Prior Budget	Budget	Capital Program (\$000)					Beyond
Project Total	Phase	Project Total Ap	Approval	FY2019	FY2020	FY2021	FY2022	FY2023	FY2024	6 Years
\$95,000	Plans and Engineering	\$95,000	\$95,000	\$0	\$0	\$0	\$0	\$0	\$0	\$0
\$20,000	Land	\$20,000	\$20,000	\$0	\$0	\$0	\$0	\$0	\$0	\$0
\$737,000	Construction	\$737,000	\$737,000	\$0	\$0	\$0	\$0	\$0	\$0	\$0
\$43,000	Overhead	\$43,000	\$43,000	\$0	\$0	\$0	\$0	\$0	\$0	\$0
\$895,000	Total	\$895,000	\$895,000	\$0	\$0	\$0	\$0	\$0	\$0	\$0
More	(Less) Than Prior Year Program:	\$0	\$0	\$0	\$0	\$0	\$0	\$0	\$0	\$0

July 1, 2018 Page 177a

# **Capital Budget and Program**

Q573600 Carrs Creek Dredging 2 Class: Dredging FY2019 Council Approved

**Project Status** 

1. Current Status of this Project: Active

2. Action Taken in Current FY: Design

3. Action Required to Complete This Project: Construction and Performance

**Change from Prior Year** 

1. Change In Name Or Description: None

2. Change In Total Project Cost: None

3. Change In Scope: None

4. Change In Timing: None

**Estimated Operating Budget Impact:** Indeterminate

#### **Initial Total Project Cost Estimate**

#### **Financial Activity**

FY 2018	\$895,000		Expended	Encumbered	Total
		April 1, 2017	\$0	\$0	\$0
		April 1, 2018	\$22,880	\$92,983	\$115,863

Prior Year			Prior	Budget		Beyond				
Project Total	Funding	Project Total	Approval	FY2019	FY2020	FY2021	FY2022	FY2023	FY2024	6 Years
\$488,000	General County Bonds	\$488,000	\$488,000	\$0	\$0	\$0	\$0	\$0	\$0	\$0
\$407,000	MD Waterway Improvement	\$407,000	\$407,000	\$0	\$0	\$0	\$0	\$0	\$0	\$0
\$895,000	Total	\$895,000	\$895,000	\$0	\$0	\$0	\$0	\$0	\$0	\$0
More	(Less) Than Prior Year Program:	\$0	\$0	\$0	\$0	\$0	\$0	\$0	\$0	\$0

July 1, 2018 Page 177b

### **Q576600** Snug Harbor Dredging

# Class: Dredging

### FY2019 Council Approved

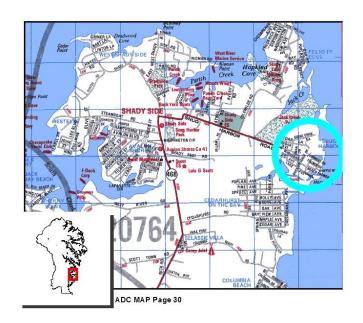
### **Description**

This project funds the design, permitting and construction services associated with dredging of Snug Harbor to restore recreational boating. Approximately 2,000 cubic yards of material will be dredged from Snug Harbor and placed upland.

### **Benefit**

Restore recreational boating to the community.

### **Amendment History**



Prior Year			Prior Budget	Capital Program (\$000)					Beyond	
Project Total	Phase	Project Total	Approval	FY2019	FY2020	FY2021	FY2022	FY2023	FY2024	6 Years
	Plans and Engineering	\$38,000	\$0	\$38,000	\$0	\$0	\$0	\$0	\$0	\$0
	Land	\$20,000	\$0	\$20,000	\$0	\$0	\$0	\$0	\$0	\$0
	Construction	\$300,000	\$0	\$300,000	\$0	\$0	\$0	\$0	\$0	\$0
	Overhead	\$18,000	\$0	\$18,000	\$0	\$0	\$0	\$0	\$0	\$0
\$0	Total	\$376,000	\$0	\$376,000	\$0	\$0	\$0	\$0	\$0	\$0
More	(Less) Than Prior Year Program:	\$376,000	\$0	\$376,000	\$0	\$0	\$0	\$0	\$0	\$0

July 1, 2018 Page 178a

# **Capital Budget and Program**

### **Q576600** Snug Harbor Dredging

### Class: Dredging

### FY2019

### **Council Approved**

#### **Project Status**

1. Current Status of this Project: New Project

2. Action Taken in Current Fiscal Year: New Project

3. Action Required to Complete this Project: New Project

#### **Change from Prior Year**

1. Change in Name or Description: New Project

2. Change in Total Project Cost: New Project

Total

3. Change in Scope: New Project

4. Change in Timing: New Project

**Estimated Operating Budget Impact:** Indeterminate

#### **Initial Total Project Cost Estimate**

\$0

FY 0

#### **Financial Activity**

**Encumbered** 

		Ap	oril 1, 2017	\$0	\$0		\$0				
		Ap	oril 1, 2018	\$0	\$0		\$0				
Prior Year		Books of Total	Prior	Budget			Capit	al Program (	\$000)		Beyond
Project Total	Funding	Project Total	Approval	FY2019		FY2020	FY2021	FY2022	FY2023	FY2024	6 Years
	General County Bonds	\$215,000	\$0	\$215,000		\$0	\$0	\$0	\$0	\$0	\$0
	MD Waterway Improvement	\$161,000	\$0	\$161,000		\$0	\$0	\$0	\$0	\$0	\$0
\$0	Total	\$376,000	\$0	\$376,000		\$0	\$0	\$0	\$0	\$0	\$0
More	(Less) Than Prior Year Program:	\$376,000	\$0	\$376,000		\$0	\$0	\$0	\$0	\$0	\$0

Expended

July 1, 2018 Page 178b

### Q576700 Bodkin Creek Dredging 2

### **Class: Dredging**

### FY2019 Council Approved

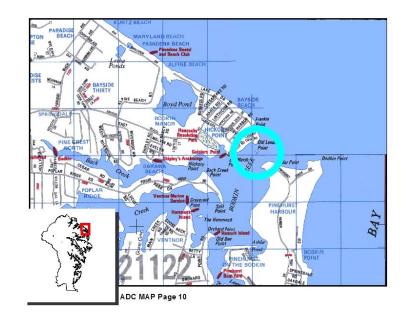
### **Description**

This project funds the design, permitting and construction services associated with dredging of Bodkin Creek to restore recreational boating. Approximately 4,000 cubic yards of material will be dredged from Bodkin Creek and placed upland.

#### **Benefit**

Restore recreational boating to the community.

### **Amendment History**



Prior Year	Phase		Prior	Budget		Beyond				
Project Total	Phase	Project Total	Approval	FY2019	FY2020	FY2021	FY2022	FY2023	FY2024	6 Years
	Plans and Engineering	\$93,000	\$0	\$93,000	\$0	\$0	\$0	\$0	\$0	\$0
	Land	\$20,000	\$0	\$20,000	\$0	\$0	\$0	\$0	\$0	\$0
	Construction	\$580,000	\$0	\$580,000	\$0	\$0	\$0	\$0	\$0	\$0
	Overhead	\$35,000	\$0	\$35,000	\$0	\$0	\$0	\$0	\$0	\$0
\$0	Total	\$728,000	\$0	\$728,000	\$0	\$0	\$0	\$0	\$0	\$0
More	(Less) Than Prior Year Program:	\$728,000	\$0	\$728,000	\$0	\$0	\$0	\$0	\$0	\$0

July 1, 2018 Page 179a

# **Capital Budget and Program**

**Council Approved** 

#### **Bodkin Creek Dredging 2** Q576700

#### **Project Status**

1. Current Status of this Project: New Project

2. Action Taken in Current Fiscal Year: New Project

3. Action Required to Complete this Project: New Project

## **Change from Prior Year**

1. Change in Name or Description: New Project

FY2019

2. Change in Total Project Cost: New Project

Total

3. Change in Scope: New Project

4. Change in Timing: New Project

**Estimated Operating Budget Impact:** Indeterminate

#### **Initial Total Project Cost Estimate**

\$0

FY 0

#### **Financial Activity**

**Encumbered** 

		Ap	oril 1, 2017	\$0	\$0		\$0				
		Ap	oril 1, 2018	\$0	\$0		\$0				
Prior Year Project Total	Funding	Project Total	Prior Approval	Budget FY2019		FY2020	Capit FY2021	al Program ( FY2022	\$000) FY2023	FY2024	Beyond 6 Years
	General County Bonds	\$399,000	\$0	\$399,000		\$0	\$0	\$0	\$0	\$0	\$0
	MD Waterway Improvement	\$329,000	\$0	\$329,000		\$0	\$0	\$0	\$0	\$0	\$0
\$0	Total	\$728,000	\$0	\$728,000		\$0	\$0	\$0	\$0	\$0	\$0
More	(Less) Than Prior Year Program:	\$728,000	\$0	\$728,000		\$0	\$0	\$0	\$0	\$0	\$0

Expended

**Class: Dredging** 

Page 179b July 1, 2018

### Q576800 Cornfield Creek Dredging 2

### FY2019 Cou

### 9 Council Approved

### **Description**

This project funds the design, permitting and construction services associated with dredging of Cornfield Creek to restore recreational boating. Approximately 3,100 cubic yards of material will be dredged from Cornfield Creek and placed upland.

#### **Benefit**

Restore recreational boating to the community.

### **Amendment History**



Prior Year			Prior	Budget	Capital Program (\$000)					
Project Total	Phase	Project Total	Approval	FY2019	FY2020	FY2021	FY2022	FY2023	FY2024	6 Years
	Plans and Engineering	\$88,000	\$0	\$88,000	\$0	\$0	\$0	\$0	\$0	\$0
	Land	\$20,000	\$0	\$20,000	\$0	\$0	\$0	\$0	\$0	\$0
	Construction	\$463,000	\$0	\$463,000	\$0	\$0	\$0	\$0	\$0	\$0
	Overhead	\$29,000	\$0	\$29,000	\$0	\$0	\$0	\$0	\$0	\$0
\$0	Total	\$600,000	\$0	\$600,000	\$0	\$0	\$0	\$0	\$0	\$0
More	(Less) Than Prior Year Program:	\$600,000	\$0	\$600,000	\$0	\$0	\$0	\$0	\$0	\$0

July 1, 2018 Page 180a

**Class: Dredging** 

# **Capital Budget and Program**

Q576800 Cornfield Creek Dredging 2 Class: Dredging FY2019 Council Approved

#### **Project Status**

FY 0

1. Current Status of this Project: New Project

2. Action Taken in Current Fiscal Year: New Project

3. Action Required to Complete this Project: New Project

#### **Change from Prior Year**

1. Change In Name Or Description: New Project

2. Change In Total Project Cost: New Project

Total

3. Change In Scope: New Project

4. Change In Timing: New Project

**Estimated Operating Budget Impact:** Indeterminate

#### Initial Total Project Cost Estimate

\$0

### **Financial Activity**

**Encumbered** 

		Ap	oril 1, 2017	\$0	\$0	\$0				
		Ap	oril 1, 2018	\$0	\$0	\$0				
Prior Year Project Total	Funding	Project Total	Prior Approval	Budget FY2019	FY2020	Capit FY2021	al Program ( FY2022	\$000) FY2023	FY2024	Beyond 6 Years
	General County Bonds	\$332,000	\$0	\$332,000	\$0	\$0	\$0	\$0	\$0	\$0
	MD Waterway Improvement	\$268,000	\$0	\$268,000	\$0	\$0	\$0	\$0	\$0	\$0
\$0	Total	\$600,000	\$0	\$600,000	\$0	\$0	\$0	\$0	\$0	\$0
More	(Less) Than Prior Year Program:	\$600,000	\$0	\$600,000	\$0	\$0	\$0	\$0	\$0	\$0

Expended

July 1, 2018 Page 180b

### Q576900 Cypress Creek Dredging 2

### Class: Dredging

### FY2019 Council Approved

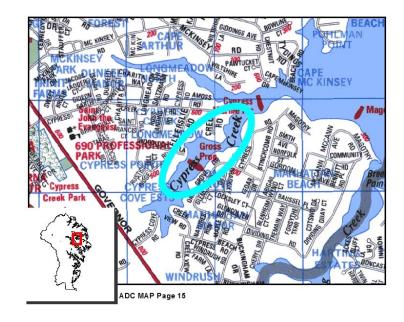
### **Description**

This project funds the design, permitting and construction services associated with dredging of Cypress Creek to restore recreational boating. Approximately 4,600 cubic yards of material will be dredged from Cypress Creek and placed upland.

#### **Benefit**

Restore recreational boating to the community.

### **Amendment History**



Prior Year	Phaso		Prior	Budget		Beyond				
Project Total	Phase	Project Total	Approval	FY2019	FY2020	FY2021	FY2022	FY2023	FY2024	6 Years
	Plans and Engineering	\$115,000	\$0	\$115,000	\$0	\$0	\$0	\$0	\$0	\$0
	Land	\$20,000	\$0	\$20,000	\$0	\$0	\$0	\$0	\$0	\$0
	Construction	\$658,000	\$0	\$658,000	\$0	\$0	\$0	\$0	\$0	\$0
	Overhead	\$40,000	\$0	\$40,000	\$0	\$0	\$0	\$0	\$0	\$0
\$0	Total	\$833,000	\$0	\$833,000	\$0	\$0	\$0	\$0	\$0	\$0
More	(Less) Than Prior Year Program:	\$833,000	\$0	\$833,000	\$0	\$0	\$0	\$0	\$0	\$0

July 1, 2018 Page 181a

# **Capital Budget and Program**

Q576900 Cypress Creek Dredging 2 Class: Dredging FY2019 Council Approved

#### **Project Status**

FY 0

1. Current Status of this Project: New Project

2. Action Taken in Current FY: New Project

3. Action Required to Complete This Project: New Project

#### **Change from Prior Year**

1. Change In Name Or Description: New Project

2. Change In Total Project Cost: New Project

Total

3. Change In Scope: New Project

4. Change In Timing: New Project

**Estimated Operating Budget Impact:** Indeterminate

#### **Initial Total Project Cost Estimate**

\$0

#### **Financial Activity**

**Encumbered** 

		Ар	oril 1, 2017	\$0	\$0		\$0				
		Ap	oril 1, 2018	\$0	\$0		\$0				
Prior Year		5 ·	Prior	Budget			Capit	al Program (	\$000)		Beyond
Project Total	Funding	Project Total	Approval	FY2019		FY2020	FY2021	FY2022	FY2023	FY2024	6 Years
	General County Bonds	\$454,000	\$0	\$454,000		\$0	\$0	\$0	\$0	\$0	\$0
	MD Waterway Improvement	\$379,000	\$0	\$379,000		\$0	\$0	\$0	\$0	\$0	\$0
\$0	Total	\$833,000	\$0	\$833,000		\$0	\$0	\$0	\$0	\$0	\$0
More	(Less) Than Prior Year Program:	\$833,000	\$0	\$833,000		\$0	\$0	\$0	\$0	\$0	\$0

Expended

July 1, 2018 Page 181b

# Q577000 Cattail Creek Dredging 2

### FY2019

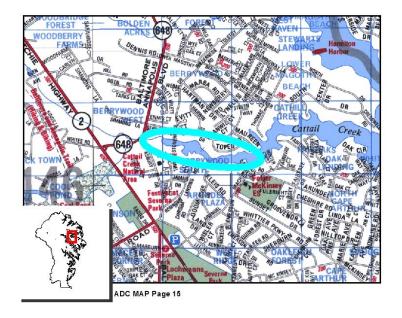
**Council Approved** 

### **Description**

This project funds the design, permitting and construction services associated with dredging of Cattail Creek to restore recreational boating. Approximately 1,100 cubic yards of material will be dredged from Cypress Creek and placed upland.

### **Benefit**

# **Amendment History**



Prior Year	Phase		Prior	Budget		Beyond				
Project Total	Phase	Project Total	Approval	FY2019	FY2020	FY2021	FY2022	FY2023	FY2024	6 Years
	Plans and Engineering	\$93,000	\$0	\$93,000	\$0	\$0	\$0	\$0	\$0	\$0
	Land	\$20,000	\$0	\$20,000	\$0	\$0	\$0	\$0	\$0	\$0
	Construction	\$188,000	\$0	\$188,000	\$0	\$0	\$0	\$0	\$0	\$0
	Overhead	\$15,000	\$0	\$15,000	\$0	\$0	\$0	\$0	\$0	\$0
\$0	Total	\$316,000	\$0	\$316,000	\$0	\$0	\$0	\$0	\$0	\$0
More	(Less) Than Prior Year Program:	\$316,000	\$0	\$316,000	\$0	\$0	\$0	\$0	\$0	\$0

July 1, 2018 Page 182a

**Class: Dredging** 

# **Capital Budget and Program**

Q577000 Cattail Creek Dredging 2 Class: Dredging

### FY2019 Council Approved

#### **Project Status**

1. Current Status of this Project: New Project

2. Action Taken in Current FY: New Project

3. Action Required to Complete This Project: New Project

#### **Change from Prior Year**

1. Change In Name Or Description: New Project

2. Change In Total Project Cost: New Project

Total

3. Change In Scope: New Project

4. Change In Timing: New Project

**Estimated Operating Budget Impact:** Indeterminate

#### **Initial Total Project Cost Estimate**

\$0

FY 0

### **Financial Activity**

Encumbered

		Ap	oril 1, 2017	\$0	\$0		\$0				
		Ap	oril 1, 2018	\$0	\$0		\$0				
Prior Year			Prior	Budget			Capit	al Program (	(\$000)		Beyond
Project Total	Funding	Project Total	Approval	FY2019		FY2020	FY2021	FY2022	FY2023	FY2024	6 Years
	General County Bonds	\$183,000	\$0	\$183,000		\$0	\$0	\$0	\$0	\$0	\$0
	MD Waterway Improvement	\$133,000	\$0	\$133,000		\$0	\$0	\$0	\$0	\$0	\$0
\$0	Total	\$316,000	\$0	\$316,000		\$0	\$0	\$0	\$0	\$0	\$0
More	(Less) Than Prior Year Program:	\$316,000	\$0	\$316,000		\$0	\$0	\$0	\$0	\$0	\$0

Expended

July 1, 2018 Page 182b

Q577100 Eli, Sloop/Long Coves Dredg 2

# Class: Dredging

## FY2019 Council Approved

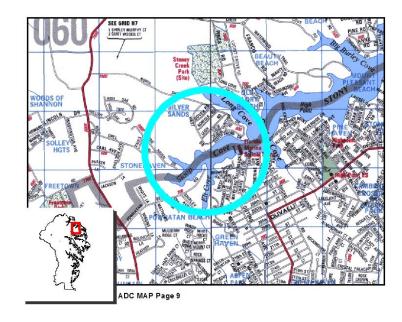
### **Description**

This project funds the design, permitting and construction services associated with dredging of Sloop, Eli and Long Coves to restore recreational boating. Approximately 4,200 cubic yards of material will be dredged and placed upland.

#### **Benefit**

Restore recreational boating to the community.

### **Amendment History**



Prior Year	Phase		Prior	Budget		Beyond				
Project Total	Phase	Project Total	Approval	FY2019	FY2020	FY2021	FY2022	FY2023	FY2024	6 Years
	Plans and Engineering	\$115,000	\$0	\$115,000	\$0	\$0	\$0	\$0	\$0	\$0
	Land	\$20,000	\$0	\$20,000	\$0	\$0	\$0	\$0	\$0	\$0
	Construction	\$606,000	\$0	\$606,000	\$0	\$0	\$0	\$0	\$0	\$0
	Overhead	\$37,000	\$0	\$37,000	\$0	\$0	\$0	\$0	\$0	\$0
\$0	Total	\$778,000	\$0	\$778,000	\$0	\$0	\$0	\$0	\$0	\$0
More	(Less) Than Prior Year Program:	\$778,000	\$0	\$778,000	\$0	\$0	\$0	\$0	\$0	\$0

July 1, 2018 Page 183a

# **Capital Budget and Program**

Q577100 Eli, Sloop/Long Coves Dredg 2 Class: Dredging FY2019 Council Approved

#### **Project Status**

1. Current Status of this Project: New Project

2. Action Taken in Current FY: New Project

3. Action Required to Complete This Project: New Project

#### **Change from Prior Year**

1. Change In Name Or Description: New Project

2. Change In Total Project Cost: New Project

Total

3. Change In Scope: New Project

4. Change In Timing: New Project

**Estimated Operating Budget Impact:** Indeterminate

#### **Initial Total Project Cost Estimate**

\$0

FY 0

#### **Financial Activity**

**Encumbered** 

		Ap	oril 1, 2017	\$0	\$0		\$0				
		Ap	oril 1, 2018	\$0	\$0		\$0				
Prior Year Project Total	Funding	Project Total	Prior Approval	Budget FY2019		FY2020	Capit FY2021	tal Program ( FY2022	\$000) FY2023	FY2024	Beyond 6 Years
	General County Bonds	\$425,000	\$0	\$425,000		\$0	\$0	\$0	\$0	\$0	\$0
	MD Waterway Improvement	\$353,000	\$0	\$353,000		\$0	\$0	\$0	\$0	\$0	\$0
\$0	Total	\$778,000	\$0	\$778,000		\$0	\$0	\$0	\$0	\$0	\$0
More	(Less) Than Prior Year Program:	\$778,000	\$0	\$778,000		\$0	\$0	\$0	\$0	\$0	\$0

Expended

July 1, 2018 Page 183b

# Q577200 Lake Ogleton Dredge 2

# Class: Dredging

### FY2019 Council Approved

### **Description**

This project funds the design, permitting and construction services associated with dredging of Lake Ogleton to restore recreational boating. Approximately 4,000 cubic yards of material will be dredged.

### **Benefit**

### **Amendment History**



Prior Year			Prior Budget			Capital Program (\$000)				
Project Total	Phase	Project Total	Approval	FY2019	FY2020	FY2021	FY2022	FY2023	FY2024	6 Years
	Plans and Engineering	\$93,000	\$0	\$93,000	\$0	\$0	\$0	\$0	\$0	\$0
	Land	\$20,000	\$0	\$20,000	\$0	\$0	\$0	\$0	\$0	\$0
	Construction	\$580,000	\$0	\$580,000	\$0	\$0	\$0	\$0	\$0	\$0
	Overhead	\$35,000	\$0	\$35,000	\$0	\$0	\$0	\$0	\$0	\$0
\$0	Total	\$728,000	\$0	\$728,000	\$0	\$0	\$0	\$0	\$0	\$0
More	(Less) Than Prior Year Program:	\$728,000	\$0	\$728,000	\$0	\$0	\$0	\$0	\$0	\$0

July 1, 2018 Page 184a

# **Capital Budget and Program**

Q577200 Lake Ogleton Dredge 2

**Class: Dredging** 

FY2019

**Council Approved** 

#### **Project Status**

1. Current Status of this Project: New Project

2. Action Taken in Current FY: New Project

3. Action Required to Complete This Project: New Project

#### **Change from Prior Year**

1. Change In Name Or Description: New Project

2. Change In Total Project Cost: New Project

Total

3. Change In Scope: New Project

4. Change In Timing: New Project

**Estimated Operating Budget Impact:** Indeterminate

#### **Initial Total Project Cost Estimate**

\$0

FY 0

#### **Financial Activity**

**Encumbered** 

		April 1, 2017 April 1, 2018		\$0	\$0		\$0				
				\$0	\$0		\$0				
Prior Year			Prior	Budget				Beyond			
Project Total	Funding	Project Total	Approval	FY2019		FY2020	FY2021	FY2022	FY2023	FY2024	6 Years
	General County Bonds	\$399,000	\$0	\$399,000		\$0	\$0	\$0	\$0	\$0	\$0
	MD Waterway Improvement	\$329,000	\$0	\$329,000		\$0	\$0	\$0	\$0	\$0	\$0
\$0	Total	\$728,000	\$0	\$728,000		\$0	\$0	\$0	\$0	\$0	\$0
More (Less) Than Prior Year Program:		\$728,000	\$0	\$728,000		\$0	\$0	\$0	\$0	\$0	\$0

Expended

July 1, 2018 Page 184b

### Q577300 Cox Creek Dredging 2

### FY2019

### **Council Approved**

### **Description**

This project funds the design, permitting and construction services associated with dredging of Cox Creek to restore recreational boating. Approximately 2,000 cubic yards of material will be dredged.

### **Benefit**

# **Amendment History**

SE ON STATE OF THE SERVICE AND	21122  I CLUSTER CT 2 COX LANDING CT B BEACHLAND CT R SEASIDE CT S OYSTER SHELL CT F CRESTWOOD CT F LIGHTHOUSE CT HIGHDEN CREEK WAY  STONEY
	Black Rocks Smith Point  STONEY BEACH  ADC MAP Page 4

Prior Year	Phase		Prior Approval	Budget		Beyond				
Project Total		Project Total		FY2019	FY2020	FY2021	FY2022	FY2023	FY2024	6 Years
	Plans and Engineering	\$88,000	\$0	\$88,000	\$0	\$0	\$0	\$0	\$0	\$0
	Land	\$20,000	\$0	\$20,000	\$0	\$0	\$0	\$0	\$0	\$0
	Construction	\$320,000	\$0	\$320,000	\$0	\$0	\$0	\$0	\$0	\$0
	Overhead	\$21,000	\$0	\$21,000	\$0	\$0	\$0	\$0	\$0	\$0
\$0	Total	\$449,000	\$0	\$449,000	\$0	\$0	\$0	\$0	\$0	\$0
More	(Less) Than Prior Year Program:	\$449,000	\$0	\$449,000	\$0	\$0	\$0	\$0	\$0	\$0

July 1, 2018 Page 185a

**Class: Dredging** 

# **Capital Budget and Program**

Q577300 Cox Creek Dredging 2 Class: Dredging FY2019 Council Approved

#### **Project Status**

FY 0

1. Current Status of this Project: New Project

2. Action Taken in Current FY: New Project

3. Action Required to Complete This Project: New Project

#### **Change from Prior Year**

1. Change In Name Or Description: New Project

2. Change In Total Project Cost: New Project

Total

3. Change In Scope: New Project

4. Change In Timing: New Project

**Estimated Operating Budget Impact:** Indeterminate

#### **Initial Total Project Cost Estimate**

\$0

#### **Financial Activity**

Encumbered

A	April 1, 2017 April 1, 2018		\$0	\$0					
A			\$0	\$0					
	Prior	Budget	Capital Program (\$000)						
Project Total	Approval	FY2019	FY20	20 FY2021	FY2022	FY2023	FY2024	6 Years	
\$253,000	\$0	\$253,000		\$0 \$0	\$0	\$0	\$0	\$0	
nent \$196,000	\$0	\$196,000		\$0 \$0	\$0	\$0	\$0	\$0	
\$449,000	\$0	\$449,000		\$0 \$0	\$0	\$0	\$0	\$0	
<b>Program:</b> \$449,000	\$0	\$449,000		\$0 \$0	\$0	\$0	\$0	\$0	
	Project Total \$253,000 nent \$196,000 \$449,000	April 1, 2018  Prior Approval  \$253,000 \$0  nent \$196,000 \$0  \$449,000 \$0	April 1, 2018 \$0  Prior Budget FY2019  \$253,000 \$0 \$253,000 enent \$196,000 \$0 \$1449,000	April 1, 2018 \$0 \$0  Prior Budget FY2019 FY2019  \$253,000 \$0 \$253,000 enent \$196,000 \$0 \$196,000  \$449,000 \$0 \$449,000	April 1, 2018 \$0 \$0 \$0  Prior Budget FY2019 FY2020 FY2021  \$253,000 \$0 \$253,000 \$0 \$0  \$196,000 \$0 \$196,000 \$0 \$0  \$449,000 \$0 \$449,000 \$0 \$0	April 1, 2018 \$0 \$0 \$0    Prior   Budget   FY2019   FY2020   FY2021   FY2022	April 1, 2018 \$0 \$0 \$0 \$0 \$0 \$0 \$0 \$0 \$0 \$0 \$0 \$0 \$0	April 1, 2018 \$0 \$0 \$0    Project Total Approval   Pry2019   Pry2020   Pry2021   Pry2023   Pry2024	

Expended

July 1, 2018 Page 185b

# Q577400 Rockhold Crk Fed Channel Drdg

### **Class: Dredging**

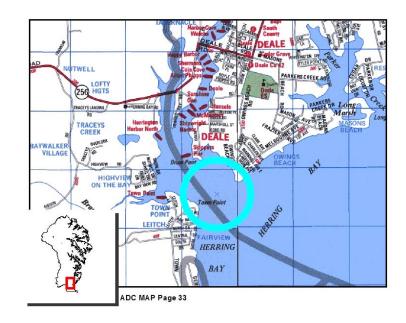
### FY2019 Council Approved

### **Description**

This project funds design, permitting and construction for dredging Rockhold Creek at the mouth of the jetties. Approximately 5,900 cubic yards will be dredged and placed upland.

**Benefit** 

### **Amendment History**



Prior Year Project Total	Phase		Prior Approval	Budget	Capital Program (\$000)					
		Project Total		FY2019	FY2020	FY2021	FY2022	FY2023	FY2024	6 Years
	Plans and Engineering	\$73,000	\$0	\$73,000	\$0	\$0	\$0	\$0	\$0	\$0
	Construction	\$585,000	\$0	\$585,000	\$0	\$0	\$0	\$0	\$0	\$0
	Overhead	\$32,000	\$0	\$32,000	\$0	\$0	\$0	\$0	\$0	\$0
\$0	Total	\$690,000	\$0	\$690,000	\$0	\$0	\$0	\$0	\$0	\$0
More	(Less) Than Prior Year Program:	\$690,000	\$0	\$690,000	\$0	\$0	\$0	\$0	\$0	\$0

July 1, 2018 Page 186a

# **Capital Budget and Program**

Q577400 Rockhold Crk Fed Channel Drdg Class: Dredging FY2019 Council Approved

#### **Project Status**

1. Current status of this project: New Project

2. Action taken in Current Fiscal Year: New Project

3. Action required to complete this project: New Project

#### **Change from Prior Year**

1. Change in Name or Description: New Project

2. Change in Total Project Cost: New Project

Total

3. Change in Scope: New Project

4. Change in Timing: New Project

**Estimated Operating Budget Impact:** Indeterminate

#### **Initial Total Project Cost Estimate**

\$0

FY 0

#### **Financial Activity**

**Encumbered** 

		April 1, 2017 April 1, 2018		\$0	\$0		\$0				
				\$0	\$0		\$0				
Prior Year	From dim or	Duniant Total	Prior	Budget		Capital Program (\$000)					Beyond
Project Total	Funding	Project Total	Approval	FY2019		FY2020	FY2021	FY2022	FY2023	FY2024	6 Years
	General County Bonds	\$460,000	\$0	\$460,000		\$0	\$0	\$0	\$0	\$0	\$0
	MD Waterway Improvement	\$230,000	\$0	\$230,000		\$0	\$0	\$0	\$0	\$0	\$0
\$0	Total	\$690,000	\$0	\$690,000		\$0	\$0	\$0	\$0	\$0	\$0
More (Less) Than Prior Year Program:		\$690,000	\$0	\$690,000		\$0	\$0	\$0	\$0	\$0	\$0

Expended

July 1, 2018 Page 186b

This page intentionally blank