# **Water Quality Improvements**

<b>Project Title</b>	Page
Chg Agst Clsd Projects	205
Cowhide Branch Retro	207
Rutland Rd Fish Passage	208
Shipley's Choice Dam Rehab	204
Stream & Ecological Restor	206

Project Class Summary - Projec	t Listing						Counc	il Approved
Project Project Title	Total	Prior	FY2021	FY2022	FY2023	FY2024	FY2025	FY2026
Project Class: Water Quality Improvements								
Q543000 Shipley's Choice Dam Rehab	\$8,065,000	\$7,358,000	\$707,000	\$0	\$0	\$0	\$0	\$0
Q416000 Chg Agst Clsd Projects	\$2,820	\$2,820	\$0	\$0	\$0	\$0	\$0	\$0
Q437300 Stream & Ecological Restor	\$1,280	\$26,280	(\$25,000)	\$0	\$0	\$0	\$0	\$0
Q517400 Cowhide Branch Retro	\$3,978,000	\$3,978,000	\$0	\$0	\$0	\$0	\$0	\$0
Q540300 Rutland Rd Fish Passage	\$3,139,000	\$3,139,000	\$0	\$0	\$0	\$0	\$0	\$0
<b>Total Water Quality Improvements</b>	\$15,186,101	\$14,504,101	\$682,000	\$0	\$0	\$0	\$0	\$0

# **Capital Budget and Program**

Project Class Summary - Funding Detail Council Appro										
Project Project Title	Total	Prior	FY2021	FY2022	FY2023	FY2024	FY2025	FY2026		
Project Class Water Quality Imp	rovements									
Bonds										
General County Bonds	\$12,392,415	\$11,917,415	\$475,000	\$0	\$0	\$0	\$0	\$0		
WPRF Bonds	\$0	\$0	\$0	\$0	\$0	\$0	\$0	\$0		
Bonds	\$12,392,415	\$11,917,415	\$475,000	\$0	\$0	\$0	\$0	\$0		
PayGo										
General Fund PayGo	\$38,820	\$38,820	\$0	\$0	\$0	\$0	\$0	\$0		
PayGo	\$38,820	\$38,820	\$0	\$0	\$0	\$0	\$0	\$0		
Grants & Aid										
Other Fed Grants	\$2,547,000	\$2,547,000	\$0	\$0	\$0	\$0	\$0	\$0		
Other State Grants	\$865	\$865	\$0	\$0	\$0	\$0	\$0	\$0		
Grants & Aid	\$2,547,865	\$2,547,865	\$0	\$0	\$0	\$0	\$0	\$0		
Other										
Miscellaneous	\$207,000	\$0	\$207,000	\$0	\$0	\$0	\$0	\$0		
Other	\$207,000	\$0	\$207,000	\$0	\$0	\$0	\$0	\$0		
Water Quality Improvements	\$15,186,101	\$14,504,101	\$682,000	\$0	\$0	\$0	\$0	\$0		

# **Capital Budget and Program**

## Q543000 Shipley's Choice Dam Rehab

**Class: Water Quality Improvements** 

FY2021 Council Approved

### **Description**

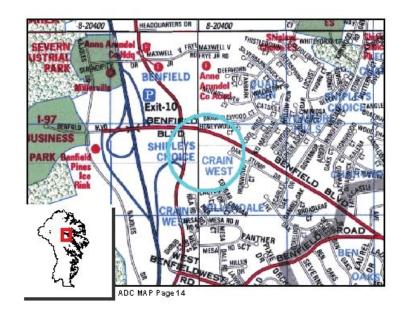
This project consists of the removal of the failing, existing dam, installation of stormwater management controls to replace those provided by the dam, reconstruction of the stream crossing under West Benfield Boulevard to prevent flooding of properties, and stream restoration. Stream restoration work is moved to and funded under new project B568000 within WPRP Class.

#### **Benefit**

Annual inspection of the dam revealed signs of eminent failure. After extensive study and in concert with the Maryland Department of the Environment, it was determined the best alternative is to remove the dam and install stormwater management controls, stream restoration and reconstruction of the crossing under West Benfield Road to prevent flooding of properties.

### **Amendment History**

County Council switched fundiing via amendment #94 to Bill 24-09. CC removed \$70k via AMD #28 to Bill 29-15. CC approved CE's supplemental AMD #110 to Bill 37-18 adding \$1.5m to FY19.



Prior Year			Prior	Budget		Capit	al Program	(\$000)		Beyond
Project Total	Phase	Project Total	Approval	FY2021	FY2022	FY2023	FY2024	FY2025	FY2026	6 Years
\$387,000	Plans and Engineering	\$387,000	\$387,000	\$0	\$0	\$0	\$0	\$0	\$0	\$0
\$923,000	Land	\$923,000	\$923,000	\$0	\$0	\$0	\$0	\$0	\$0	\$0
\$5,747,000	Construction	\$6,419,000	\$5,747,000	\$672,000	\$0	\$0	\$0	\$0	\$0	\$0
\$301,000	Overhead	\$336,000	\$301,000	\$35,000	\$0	\$0	\$0	\$0	\$0	\$0
\$7,358,000	Total	\$8,065,000	\$7,358,000	\$707,000	\$0	\$0	\$0	\$0	\$0	\$0
More	(Less) Than Prior Year Program:	\$707,000	\$0	\$707,000	\$0	\$0	\$0	\$0	\$0	\$0

# **Capital Budget and Program**

## **Q543000** Shipley's Choice Dam Rehab

## **Class: Water Quality Improvements**

# FY2021 Council Approved

#### **Project Status**

- 1. Current Status Of This Project: Active
- 2. Action Taken In Current Fiscal Year:
- 3. Action Required To Complete This Project: Construction

#### **Change from Prior Year**

- 1. Change in Name or Description: None
- 2. Change in Total Project Cost: Additional funds (\$707,000) needed to complete construction
- 3. Change in Scope Additional sewer installation, E&S Control Features, and unforeseen site conditions
- 4. Change in Timing:None

**Estimated Operating Budget Impact:** Indeterminate

#### **Initial Total Project Cost Estimate**

FY 2008	\$3,380,000		Expended	Encumbered	Total
		April 1, 2019	\$1,881,841	\$3,695,508	\$5,577,349
		April 1, 2020	\$4,369,785	\$1,995,029	\$6,364,814

Prior Year	Formally a		Prior	Prior Budget			Capital Program (\$000)				
Project Total	Funding	Project Total	Approval	FY2021	FY2022	FY2023	FY2024	FY2025	FY2026	6 Years	
\$7,322,000	General County Bonds	\$7,822,000	\$7,322,000	\$500,000	\$0	\$0	\$0	\$0	\$0	\$0	
\$36,000	General Fund PayGo	\$36,000	\$36,000	\$0	\$0	\$0	\$0	\$0	\$0	\$0	
	Miscellaneous	\$207,000	\$0	\$207,000	\$0	\$0	\$0	\$0	\$0	\$0	
\$7,358,000	Total	\$8,065,000	\$7,358,000	\$707,000	\$0	\$0	\$0	\$0	\$0	\$0	
More	e (Less) Than Prior Year Program:	\$707,000	\$0	\$707,000	\$0	\$0	\$0	\$0	\$0	\$0	

# **Capital Budget and Program**

# Q416000 Chg Agst Clsd Projects

**Class: Water Quality Improvements** 

FY2021 Cou

**Council Approved** 

## **Description**

Funds are approved to allow for settlement of claims and items required in Project Performance Phase on Waterway Improvement capital projects which have been closed out prior to the settlement of the claims. Available balances from completed projects will be the primary source of funding for this project.

# Location

# Countywide

#### **Benefit**

This fund ensures that claims can be settled in the most expedient manner, and provides a mechanism to provide for the "forward funding" of state grants.

# **Amendment History**

County Council removed \$2 million via amendment #36 to Bill 16-03. Prior approval has been adjusted to show the closing of jobs on this project. Council removed \$65,000 via amendment #46 to Bill 28-10. Council removed \$9,000 via amendments #27 and #61 to Bill 31-12.

Prior Year			Prior	Budget		Capit	al Program	(\$000)		Beyond
Project Total	Phase	Project Total	Approval	FY2021	FY2022	FY2023	FY2024	FY2025	FY2026	6 Years
(\$27,162)	Construction	(\$27,162)	(\$27,162)	\$0	\$0	\$0	\$0	\$0	\$0	
(\$1,178)	Overhead	(\$1,178)	(\$1,178)	\$0	\$0	\$0	\$0	\$0	\$0	
\$31,161	Other	\$31,161	\$31,161	\$0	\$0	\$0	\$0	\$0	\$0	
\$2,820	Total	\$2,820	\$2,820	\$0	\$0	\$0	\$0	\$0	\$0	
More	(Less) Than Prior Year Program:	\$0	\$0	\$0	\$0	\$0	\$0	\$0	\$0	Multi-Yr

# **Capital Budget and Program**

Q416000 Chg Agst Clsd Projects

**Class: Water Quality Improvements** 

FY2021

**Council Approved** 

#### **Project Status**

- 1. Current Status Of This Project:
- 2. Action Taken In Current Fiscal Year:
- 3. Action Required To Complete This Project:

#### **Change from Prior Year**

- 1. Change in Name or Description: None
- 2. Change in Total Project Cost: None
- 3. Change in Scope None
- 4. Change in Timing: None

**Estimated Operating Budget Impact:** None

## **Initial Total Project Cost Estimate**

FY 1993	\$50,000		Expended	Encumbered	Total
		April 1, 2019	\$0	\$1,528	\$1,528
		April 1, 2020	\$1,528		

Prior Year			Prior	Capital Program (\$000)					Beyond	
Project Total	Funding	Project Total	Approval	FY2021	FY2022	FY2023	FY2024	FY2025	FY2026	6 Years
\$0	General County Bonds	\$0	\$0	\$0	\$0	\$0	\$0	\$0	\$0	
\$2,820	General Fund PayGo	\$2,820	\$2,820	\$0	\$0	\$0	\$0	\$0	\$0	
\$2,820	Total	\$2,820	\$2,820	\$0	\$0	\$0	\$0	\$0	\$0	
More	(Less) Than Prior Year Program:	\$0	\$0	\$0	\$0	\$0	\$0	\$0	\$0	Multi-Yr

# **Capital Budget and Program**

## Q437300 Stream & Ecological Restor

**Class: Water Quality Improvements** 

FY2021

**Council Approved** 

## **Description**

Funds are requested to design, acquire rights of way and construct stream restoration and ecological facilities to improve both water quality and aquatic habitat. Stream restoration and ecological facilities will include fish passages at culverts and dams to allow fish to migrate, stream bank stabilization structures such as rosgen structures to prevent erosion, provide self-maintaining channel velocities, and facilitate aquatic habit growth. This project will require funding beyond the program. This multi-year project is replaced in the form of a variety projects in the new Watershed Protection and Restoration Project Class.

## Location

# Countywide

#### **Benefit**

Water quality and habitat improvement.

### **Amendment History**

Prior approval has been adjusted to show the closing of jobs on this project. CC removed \$85k via AMD #29 to Bill 37-18.

Prior Year		Project Total		Budget	Capital Program (\$000)					Beyond
Project Total	Phase	Project Total	Approval	FY2021	FY2022	FY2023	FY2024	FY2025	FY2026	6 Years
(\$407,613)	Plans and Engineering	(\$646,613)	(\$646,613)	\$0	\$0	\$0	\$0	\$0	\$0	
(\$95,409)	Land	(\$95,409)	(\$95,409)	\$0	\$0	\$0	\$0	\$0	\$0	
(\$216,821)	Construction	(\$216,821)	(\$216,821)	\$0	\$0	\$0	\$0	\$0	\$0	
(\$20,741)	Overhead	(\$35,247)	(\$35,247)	\$0	\$0	\$0	\$0	\$0	\$0	
\$1,020,370	Other	\$995,370	\$1,020,370	(\$25,000)	\$0	\$0	\$0	\$0	\$0	
\$279,787	Total	\$1,280	\$26,280	(\$25,000)	\$0	\$0	\$0	\$0	\$0	
More	(Less) Than Prior Year Program:	(\$278,507)	(\$253,507)	(\$25,000)	\$0	\$0	\$0	\$0	\$0	Multi-Yr

# **Capital Budget and Program**

Q437300 Stream & Ecological Restor

**Class: Water Quality Improvements** 

FY2021

**Council Approved** 

#### **Project Status**

- 1. Current Status Of This Project: Inactive
- 2. Action Taken In Current Fiscal Year: None
- 3. Action Required To Complete This Project: None

#### **Change from Prior Year**

- 1. Change in Name or Description: None
- 2. Change in Total Project Cost: None
- 3. Change in Scope None
- 4. Change in Timing: None

Estimated Operating Budget Impact: None

#### **Initial Total Project Cost Estimate**

FY 1996	\$1,360,000		Expended	Encumbered	Total
		April 1, 2019	\$253,507	\$11,573	\$265,080
		April 1, 2020	\$253,507	\$11,573	\$265,080

Prior Year			Prior	Budget	Capital Program (\$000)					Beyond
Project Total	Funding	Project Total	Approval	FY2021	FY2022	FY2023	FY2024	FY2025	FY2026	6 Years
\$278,922	General County Bonds	\$415	\$25,415	(\$25,000)	\$0	\$0	\$0	\$0	\$0	
\$0	WPRF Bonds	\$0	\$0	\$0	\$0	\$0	\$0	\$0	\$0	
\$865	Other State Grants	\$865	\$865	\$0	\$0	\$0	\$0	\$0	\$0	
\$279,787	Total	\$1,280	\$26,280	(\$25,000)	\$0	\$0	\$0	\$0	\$0	
More	(Less) Than Prior Year Program:	(\$278,507)	(\$253,507)	(\$25,000)	\$0	\$0	\$0	\$0	\$0	Multi-Yr

# **Capital Budget and Program**

## Q517400 Cowhide Branch Retro

**Class: Water Quality Improvements** 

FY2021 Council Approved

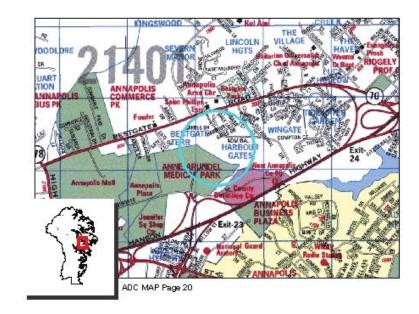
## **Description**

Construction of an upgrade to the Cowhide Branch of Weems Creek. This will include removal of a fish blockage and excess sediment and grading, realignment and planting in the Floodplain to establish a more stable and natural Watershed.

#### **Benefit**

Water quality and habitat improvement.

## **Amendment History**



Prior Year	Phase	Project Total	Prior	Budget	Capital Program (\$000)					Beyond
Project Total			Approval	FY2021	FY2022	FY2023	FY2024	FY2025	FY2026	6 Years
\$675,000	Plans and Engineering	\$675,000	\$675,000	\$0	\$0	\$0	\$0	\$0	\$0	\$0
\$43,000	Land	\$43,000	\$43,000	\$0	\$0	\$0	\$0	\$0	\$0	\$0
\$3,093,000	Construction	\$3,093,000	\$3,093,000	\$0	\$0	\$0	\$0	\$0	\$0	\$0
\$167,000	Overhead	\$167,000	\$167,000	\$0	\$0	\$0	\$0	\$0	\$0	\$0
\$3,978,000	Total	\$3,978,000	\$3,978,000	\$0	\$0	\$0	\$0	\$0	\$0	\$0
More (Less) Than Prior Year Program: \$		\$0	\$0	\$0	\$0	\$0	\$0	\$0	\$0	\$0

# **Capital Budget and Program**

## **Q517400** Cowhide Branch Retro

## **Class: Water Quality Improvements**

#### FY2021

## **Council Approved**

#### **Project Status**

- 1. Current Status Of This Project: Active
- 2. Action Taken In Current Fiscal Year: Design, Construction, Performance, Multi-Year
- 3. Action Required To Complete This Project: Construction, Performance, Multi-Year

#### **Change from Prior Year**

- 1. Change in Name or Description: None
- 2. Change in Total Project Cost: None
- 3. Change in Scope None
- 4. Change in Timing: None

Estimated Operating Budget Impact: Less than \$100,000 per year

#### **Initial Total Project Cost Estimate**

FY 2003	\$1,126,000		Expended	Encumbered	Total
		April 1, 2019	\$2,148,317	\$1,290,609	\$3,438,926
		April 1, 2020	\$2,191,506	\$1,259,234	\$3,450,740

Prior Year	Funding	Project Total	Prior Approval	Budget FY2021	Capital Program (\$000)					Beyond
Project Total					FY2022	FY2023	FY2024	FY2025	FY2026	6 Years
\$2,178,000	General County Bonds	\$2,178,000	\$2,178,000	\$0	\$0	\$0	\$0	\$0	\$0	\$0
\$0	WPRF Bonds	\$0	\$0	\$0	\$0	\$0	\$0	\$0	\$0	\$0
\$1,800,000	Other Fed Grants	\$1,800,000	\$1,800,000	\$0	\$0	\$0	\$0	\$0	\$0	\$0
\$3,978,000	Total	\$3,978,000	\$3,978,000	\$0	\$0	\$0	\$0	\$0	\$0	\$0
More (Less) Than Prior Year Program: \$0		\$0	\$0	\$0	\$0	\$0	\$0	\$0	\$0	

# **Capital Budget and Program**

# Q540300 Rutland Rd Fish Passage

**Class: Water Quality Improvements** 

FY2021 Council Approved

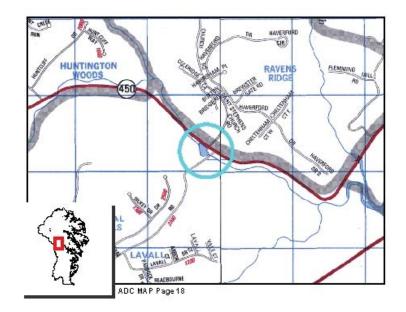
## **Description**

Project consists of the removal of fish migration barriers at Rutland Road cross culvert near the intersection of Rutland Road and MD Route 450.

## **Benefit**

Project is high on the priority list.

# **Amendment History**



Prior Year	Phase	Project Total	Prior	Budget	Capital Program (\$000)					Beyond
Project Total			Approval	FY2021	FY2022	FY2023	FY2024	FY2025	FY2026	6 Years
\$520,000	Plans and Engineering	\$520,000	\$520,000	\$0	\$0	\$0	\$0	\$0	\$0	\$0
\$22,000	Land	\$22,000	\$22,000	\$0	\$0	\$0	\$0	\$0	\$0	\$0
\$2,391,000	Construction	\$2,391,000	\$2,391,000	\$0	\$0	\$0	\$0	\$0	\$0	\$0
\$147,000	Overhead	\$147,000	\$147,000	\$0	\$0	\$0	\$0	\$0	\$0	\$0
\$59,000	Other	\$59,000	\$59,000	\$0	\$0	\$0	\$0	\$0	\$0	\$0
\$3,139,000	Total	\$3,139,000	\$3,139,000	\$0	\$0	\$0	\$0	\$0	\$0	\$0
More (Less) Than Prior Year Program:		\$0	\$0	\$0	\$0	\$0	\$0	\$0	\$0	\$0

# **Capital Budget and Program**

#### **Rutland Rd Fish Passage** Q540300

## **Class: Water Quality Improvements**

#### FY2021

## **Council Approved**

#### **Project Status**

**Prior Year** 

**Project Total** \$2,392,000

\$747,000

\$3,139,000

\$0

- 1. Current Status Of This Project: Complete
- 2. Action Taken In Current Fiscal Year: Performance
- 3. Action Required To Complete This Project: None

#### **Change from Prior Year**

- 1. Change in Name or Description: None
- 2. Change in Total Project Cost: Decreased based on actual costs and fiscal analysis.
- 3. Change in Scope None
- 4. Change in Timing: None

#### Estimated Operating Budget Impact: None

#### **Initial Total Project Cost Estimate**

General County Bonds

#### FY 2010

**Funding** 

WPRF Bonds

Other Fed Grants

Total

More (Less) Than Prior Year Program:

#### \$1,111,000

April 1, 2019

**Project Total** 

\$2,392,000

\$747,000

\$3,139,000

\$0

\$0

## April 1, 2020

\$0

# \$2,932,429

# \$2,667,510

Expended

**Financial Activity** 

# \$386,497

\$0

**Encumbered** 

#### \$148,088 \$3,080,517

Total

\$3,054,007

\$0

Prior	Budget		Beyond				
Approval	FY2021	FY2022	FY2023	FY2024	FY2025	FY2026	6 Years
\$2,392,000	\$0	\$0	\$0	\$0	\$0	\$0	\$0
\$0	\$0	\$0	\$0	\$0	\$0	\$0	\$0
\$747,000	\$0	\$0	\$0	\$0	\$0	\$0	\$0
\$3,139,000	\$0	\$0	\$0	\$0	\$0	\$0	\$0

\$0

\$0

\$0

\$0

\$0

