
Roads & Bridges

Project Title	Page	Project Title
AACC B&A Connector	133	Odenton Grid Streets
ADA ROW Compliance	136	Parole Transportation Center
Alley Reconstruction	144	Pasadena Rd Improvements
Arundel Mills LDC Roads	135	Ped Improvement - SHA
Bridge Const. Placeholder	154	Polling House/Rock Branch
Brock Brdg/Ltl Patuxent Bank	143	R & B Project Plan
Brock Bridge/MD 198	165	Race Road - Jessup Village
Cap St Claire Rd Wide	113	Rd Reconstruction
Catherine Avenue Widening	121	Riva Bridge Pile Repairs
Chesapeake Center Drive	114	Riva Rd at Gov Bridge Rd
Chg Agst R & B Clsd Projects	162	Road Agreement W/T Devlpr
Conway Rd/Little Pax River	152	Road Resurfacing
Furnace Ave Brdg/Deep Run	126	Route 2 Improvements
Gov Bridge Over Pax River	140	Route 3 Improvements
Hanover Road Corridor Imprv	137	Safety Improv. on SHA Roads
Hanover Road/Deep Run	151	Severn-Harman Ped Net
Harwood Rd Brdg/Stocketts Run	125	Sidewalk/Bikeway Fund
Hwy Sfty Improv (HSI) - Paren	117	Tanyard Springs Ln Ext
Jacobs Road/Severn Run	153	Town Cntr To Reece Rd
Jennifer Road Shared Use Path	158	Trans Facility Planning
Jumpers Hole Rd Improvements	146	Transit Improvements
Masonry Reconstruction	119	Transportation Placeholder
McKendree Rd/Lyons Creek	138	Waugh Chapel Road Improvements
MD 170 Widening	145	Wayson Rd/Davidsonville
MD 214 & Loch Haven Road	147	
MD 214 @ MD 468 Impr	163	
MD Rte 175 Sidewalks	168	
Mgthy Bridge Rd Brdg/Mgthy Riv	124	
Mjr Bridge Rehab (MBR)	116	
Monterey Ave Sidewalk Improv	141	
Mt. Rd Corridor Revita. Ph 1	167	
O'Connor Rd / Deep Run	129	
Odenton Area Sidewalks	150	




Projec	t Class Summary - Projec	et Listing						Coun	cil Approved
Project	Project Title	Total	Prior	FY2021	FY2022	FY2023	FY2024	FY2025	FY2026
Project	Class: Roads & Bridges								
H371200	Town Cntr To Reece Rd	\$6,217,746	\$289,746	\$354,000	\$242,000	\$5,332,000	\$0	\$0	\$0
H461000	Cap St Claire Rd Wide	\$4,382,000	\$4,488,000	(\$106,000)	\$0	\$0	\$0	\$0	\$0
H474600	Chesapeake Center Drive	\$4,811,000	\$4,884,000	(\$73,000)	\$0	\$0	\$0	\$0	\$0
H478600	Road Resurfacing	\$135,681,710	\$52,631,710	\$14,675,000	\$13,675,000	\$13,675,000	\$13,675,000	\$13,675,000	\$13,675,000
H478700	Mjr Bridge Rehab (MBR)	\$6,981,736	\$2,781,736	\$700,000	\$700,000	\$700,000	\$700,000	\$700,000	\$700,000
H478800	Hwy Sfty Improv (HSI) - Paren	\$6,514,916	\$2,614,916	\$650,000	\$650,000	\$650,000	\$650,000	\$650,000	\$650,000
H478900	Rd Reconstruction	\$121,357,454	\$54,607,454	\$11,750,000	\$11,000,000	\$11,000,000	\$11,000,000	\$11,000,000	\$11,000,000
H479000	Masonry Reconstruction	\$9,556,230	\$3,356,230	\$1,200,000	\$1,000,000	\$1,000,000	\$1,000,000	\$1,000,000	\$1,000,000
H508400	Sidewalk/Bikeway Fund	\$4,711,123	\$1,711,123	\$500,000	\$500,000	\$500,000	\$500,000	\$500,000	\$500,000
H510000	Catherine Avenue Widening	\$1,051,000	\$1,104,000	(\$53,000)	\$0	\$0	\$0	\$0	\$0
H525700	Pasadena Rd Improvements	\$4,315,408	\$4,108,408	\$207,000	\$0	\$0	\$0	\$0	\$0
H529700	Riva Rd at Gov Bridge Rd	\$6,379,750	\$4,932,750	\$1,447,000	\$0	\$0	\$0	\$0	\$0
H534900	Mgthy Bridge Rd Brdg/Mgthy Riv	\$5,808,000	\$4,710,000	\$1,098,000	\$0	\$0	\$0	\$0	\$0
H535100	Harwood Rd Brdg/Stocketts Run	\$3,079,000	\$2,532,000	\$547,000	\$0	\$0	\$0	\$0	\$0
H535200	Furnace Ave Brdg/Deep Run	\$1,820,000	\$1,613,000	\$207,000	\$0	\$0	\$0	\$0	\$0
H539600	Trans Facility Planning	\$2,976,248	\$1,176,248	\$300,000	\$300,000	\$300,000	\$300,000	\$300,000	\$300,000
H546000	Wayson Rd/Davidsonville	\$1,984,000	\$2,238,000	(\$254,000)	\$0	\$0	\$0	\$0	\$0
H561000	O'Connor Rd / Deep Run	\$559,000	\$269,000	\$290,000	\$0	\$0	\$0	\$0	\$0
H561100	Polling House/Rock Branch	\$183,000	\$46,000	\$137,000	\$0	\$0	\$0	\$0	\$0
H561200	Riva Bridge Pile Repairs	\$1,665,000	\$1,681,000	(\$16,000)	\$0	\$0	\$0	\$0	\$0
H563700	Ped Improvement - SHA	\$4,254,445	\$1,254,445	\$500,000	\$500,000	\$500,000	\$500,000	\$500,000	\$500,000
H563900	AACC B&A Connector	\$1,132,592	\$1,090,592	\$42,000	\$0	\$0	\$0	\$0	\$0
H564000	Severn-Harman Ped Net	\$21,221,348	\$6,221,348	\$0	\$6,000,000	\$6,000,000	\$1,000,000	\$1,000,000	\$1,000,000
H564100	Arundel Mills LDC Roads	\$4,342,527	\$1,342,527	\$500,000	\$500,000	\$500,000	\$500,000	\$500,000	\$500,000
H566600	ADA ROW Compliance	\$8,012,815	\$2,012,815	\$1,000,000	\$1,000,000	\$1,000,000	\$1,000,000	\$1,000,000	\$1,000,000
H566700	Hanover Road Corridor Imprv	\$12,208,000	\$6,180,000	\$6,028,000	\$0	\$0	\$0	\$0	\$0
H566800	McKendree Rd/Lyons Creek	\$1,829,000	\$1,202,000	\$85,000	\$542,000	\$0	\$0	\$0	\$0
H566900	Tanyard Springs Ln Ext	\$1,750,000	\$1,063,000	\$687,000	\$0	\$0	\$0	\$0	\$0

Project	t Class Summary - Project	Listing						Coun	cil Approved
Project	Project Title	Total	Prior	FY2021	FY2022	FY2023	FY2024	FY2025	FY2026
H569500	Gov Bridge Over Pax River	\$1,314,000	\$946,000	\$0	\$0	\$368,000	\$0	\$0	\$0
H569600	Monterey Ave Sidewalk Improv	\$3,540,000	\$1,302,000	\$372,000	\$1,866,000	\$0	\$0	\$0	\$0
H573100	Race Road - Jessup Village	\$19,070,000	\$14,700,000	\$0	\$4,370,000	\$0	\$0	\$0	\$0
H575300	Brock Brdg/Ltl Patuxent Bank	\$2,274,000	\$524,000	\$1,750,000	\$0	\$0	\$0	\$0	\$0
H575400	Alley Reconstruction	\$4,000,000	\$1,000,000	\$500,000	\$500,000	\$500,000	\$500,000	\$500,000	\$500,000
H575500	MD 170 Widening	\$5,000,000	\$0	\$0	\$5,000,000	\$0	\$0	\$0	\$0
H575600	Jumpers Hole Rd Improvements	\$12,121,000	\$0	\$0	\$0	\$961,000	\$157,000	\$11,003,000	\$0
H575700	MD 214 & Loch Haven Road	\$14,594,000	\$1,275,000	\$520,000	\$3,607,000	\$0	\$9,192,000	\$0	\$0
H578400	Transit Improvements	\$350,000	\$50,000	\$50,000	\$50,000	\$50,000	\$50,000	\$50,000	\$50,000
H578500	Transportation Placeholder	\$19,251,000	\$0	\$0	\$0	\$0	\$19,251,000	\$0	\$0
H579700	Odenton Area Sidewalks	\$2,577,000	\$1,873,000	\$704,000	\$0	\$0	\$0	\$0	\$0
H580800	Hanover Road/Deep Run	\$192,000	\$0	\$149,000	\$43,000	\$0	\$0	\$0	\$0
H580900	Conway Rd/Little Pax River	\$440,000	\$0	\$390,000	\$50,000	\$0	\$0	\$0	\$0
H581000	Jacobs Road/Severn Run	\$232,000	\$0	\$189,000	\$43,000	\$0	\$0	\$0	\$0
H581100	Bridge Const. Placeholder	\$30,000,000	\$0	\$0	\$0	\$7,500,000	\$7,500,000	\$7,500,000	\$7,500,000
H581200	Parole Transportation Center	\$14,175,000	\$0	\$882,000	\$2,600,000	\$10,693,000	\$0	\$0	\$0
H581300	Waugh Chapel Road Improvement	\$13,921,000	\$0	\$1,061,000	\$0	\$603,000	\$12,257,000	\$0	\$0
H581400	Route 2 Improvements	\$16,503,000	\$0	\$1,306,000	\$0	\$1,307,000	\$13,890,000	\$0	\$0
H581500	Jennifer Road Shared Use Path	\$2,275,000	\$0	\$341,000	\$41,000	\$1,893,000	\$0	\$0	\$0
H581600	Route 3 Improvements	\$21,835,000	\$0	\$1,269,000	\$0	\$6,224,000	\$14,342,000	\$0	\$0
H581700	Safety Improv. on SHA Roads	\$1,500,000	\$0	\$250,000	\$250,000	\$250,000	\$250,000	\$250,000	\$250,000
H161200	Road Agreement W/T Devlpr	\$2,647,205	\$2,647,205	\$0	\$0	\$0	\$0	\$0	\$0
H346600	Chg Agst R & B Clsd Projects	\$57,541	\$57,541	\$0	\$0	\$0	\$0	\$0	\$0
H512800	MD 214 @ MD 468 Impr	\$7,766,000	\$7,766,000	\$0	\$0	\$0	\$0	\$0	\$0
H545900	R & B Project Plan	\$293,310	\$293,310	\$0	\$0	\$0	\$0	\$0	\$0
H547800	Brock Bridge/MD 198	\$4,875,000	\$4,875,000	\$0	\$0	\$0	\$0	\$0	\$0
H563800	Odenton Grid Streets	\$11,384,000	\$11,384,000	\$0	\$0	\$0	\$0	\$0	\$0
H569400	Mt. Rd Corridor Revita. Ph 1	\$2,560,000	\$2,560,000	\$0	\$0	\$0	\$0	\$0	\$0
H580000	MD Rte 175 Sidewalks	\$1,345,000	\$1,345,000	\$0	\$0	\$0	\$0	\$0	\$0

Capital Budget and Program

Anne Arundel County, Maryland

Project Class Summary - Project Listing Council Approved										
Project Project Title	Total	Prior	FY2021	FY2022	FY2023	FY2024	FY2025	FY2026		
Total Roads & Bridges	\$600,877,105	\$224,740,105	\$52,135,000	\$55,029,000	\$71,506,000	\$108,214,000	\$50,128,000	\$39,125,000		



Capital Budget and Program

Project Class Summary - Fun	ding Detail						Coun	icil Approved
Project Project Title	Total	Prior	FY2021	FY2022	FY2023	FY2024	FY2025	FY2026
Project Class Roads & Bridges								
Bonds								
General County Bonds	\$267,154,126	\$79,347,126	\$11,637,000	\$34,218,000	\$32,877,000	\$35,842,000	\$42,118,000	\$31,115,000
Hwy Impact Fee Bonds Dist 1	\$21,000	\$21,000	\$0	\$0	\$0	\$0	\$0	\$0
Hwy Impact Fee Bonds Dist 3	\$561,000	\$561,000	\$0	\$0	\$0	\$0	\$0	\$0
Hwy Impact Fee Bonds Dist 5	\$206,000	\$206,000	\$0	\$0	\$0	\$0	\$0	\$0
PPI Fund Bonds	\$75,000,000	\$0	\$4,518,000	\$2,600,000	\$16,827,000	\$51,055,000	\$0	\$0
Bonds	\$342,942,126	\$80,135,126	\$16,155,000	\$36,818,000	\$49,704,000	\$86,897,000	\$42,118,000	\$31,115,000
PayGo								
General Fund PayGo	\$61,466,564	\$27,734,564	\$25,810,000	\$800,000	\$1,270,000	\$4,832,000	\$510,000	\$510,000
PayGo	\$61,466,564	\$27,734,564	\$25,810,000	\$800,000	\$1,270,000	\$4,832,000	\$510,000	\$510,000
Impact Fees								
Hwy Impact Fees Dist 1	\$22,641,800	\$11,094,000	\$5,990,400	\$5,024,200	\$533,200	\$0	\$0	\$0
Hwy Impact Fees Dist 2	\$5,020,000	\$4,541,000	\$479,000	\$0	\$0	\$0	\$0	\$0
Hwy Impact Fees Dist 3	\$9,028,750	\$5,928,750	\$1,100,000	\$0	\$2,000,000	\$0	\$0	\$0
Hwy Impact Fees Dist 4	\$31,641,946	\$22,781,746	\$318,600	\$1,742,800	\$4,798,800	\$2,000,000	\$0	\$0
Hwy Impact Fees Dist 5	\$7,641,000	\$6,721,000	\$520,000	\$200,000	\$0	\$200,000	\$0	\$0
Hwy Impact Fees Dist 6	\$12,350,000	\$9,750,000	\$0	\$1,800,000	\$700,000	\$100,000	\$0	\$0
Impact Fees	\$88,323,496	\$60,816,496	\$8,408,000	\$8,767,000	\$8,032,000	\$2,300,000	\$0	\$0
Grants & Aid								
Fed Bridge Repair Prgm	\$29,539,000	\$5,056,000	\$395,000	\$88,000	\$6,000,000	\$6,000,000	\$6,000,000	\$6,000,000
Other Fed Grants	\$370,000	\$225,000	\$145,000	\$0	\$0	\$0	\$0	\$0
Other State Grants	\$8,378,111	\$1,153,111	\$350,000	\$190,000	\$0	\$6,685,000	\$0	\$0
Grants & Aid	\$38,287,111	\$6,434,111	\$890,000	\$278,000	\$6,000,000	\$12,685,000	\$6,000,000	\$6,000,000
Other								
Developer Contribution	\$5,950,205	\$5,950,205	\$0	\$0	\$0	\$0	\$0	\$0
Other Funding Sources	\$3,368,000	\$1,130,000	\$372,000	\$1,866,000	\$0	\$0	\$0	\$0
Miscellaneous	\$1,685,000	\$1,685,000	\$0	\$0	\$0	\$0	\$0	\$0
Bond Premium	\$33,290,000	\$33,290,000	\$0	\$0	\$0	\$0	\$0	\$0
Video Lottery Impact Aid	\$25,563,875	\$7,563,875	\$500,000	\$6,500,000	\$6,500,000	\$1,500,000	\$1,500,000	\$1,500,000
Natl. Bus Park Tax Dist	\$728	\$728	\$0	\$0	\$0	\$0	\$0	\$0
Other	\$69,857,808	\$49,619,808	\$872,000	\$8,366,000	\$6,500,000	\$1,500,000	\$1,500,000	\$1,500,000
Roads & Bridges	\$600,877,105	\$224,740,105	\$52,135,000	\$55,029,000	\$71,506,000	\$108,214,000	\$50,128,000	\$39,125,000
TIONED TO DITUGUE								

H371200 Town Cntr To Reece Rd

Class: Roads & Bridges

FY2021 Council Approved

Description

Recognized in the General Development Plan, this project creates a .23 mile link from Reece Road to Town Center Boulevard constructed through Fort Meade property, including improvements to Town Center Boulevard from Jacobs Road to Pine Cove Ave. This link is needed to complete a new road linking Fort Meade North at Reece Road with the MARC train station at Annapolis Road. The Seven Oaks community and communities to the north using Reece Road will have more direct access to the MARC station and the future Odenton Town Center development.

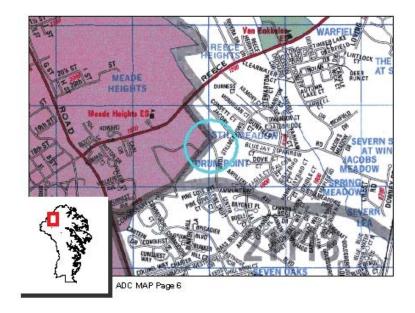
The project is 90% impact fee eligible in district 4 and 10% eligible in district 1.

Benefit

Improved safety and additional roadway capacity.

Amendment History

County Council deleted \$1,840,000 of prior approved funds via amendment #19 to Bill 29-05.



Prior Year			Prior	Budget		Capital Program (\$000)				
Project Total	Phase	Project Total	Approval	FY2021	FY2022	FY2023	FY2024	FY2025	FY2026	6 Years
\$281,300	Plans and Engineering	\$437,130	\$104,130	\$333,000	\$0	\$0	\$0	\$0	\$0	\$0
\$17,400	Land	\$219,170	(\$13,830)	\$0	\$233	\$0	\$0	\$0	\$0	\$0
\$190,800	Construction	\$5,323,679	\$190,679	\$0	\$0	\$5,133	\$0	\$0	\$0	\$0
\$18,500	Overhead	\$237,767	\$8,767	\$21,000	\$9	\$199	\$0	\$0	\$0	\$0
\$508,000	Total	\$6,217,746	\$289,746	\$354,000	\$242	\$5,332	\$0	\$0	\$0	\$0
More	(Less) Than Prior Year Program:	\$5,709,746	(\$218,254)	\$354,000	\$242	\$5,332	\$0	\$0	\$0	\$0

Capital Budget and Program

H371200 Town Cntr To Reece Rd Class: Roads & Bridges FY2021 Council Approved

Project Status

- 1. Current Status Of This Project: Active
- 2. Action Taken In Current Fiscal Year: Planning
- 3. Action Required To Complete This Project: Design, ROW, Construction, Performance

Change from Prior Year

- 1. Change in Name or Description: Removed: "one of two connections"; Added: "Bicycle and pedestrian improvements will be extended south to Pine Cove Avenue."
- 2. Change in Total Project Cost: Increase based on most current cost estimates.
- 3. Change in Scope None
- 4. Change in Timing: None

Estimated Operating Budget Impact: Less than \$100,000 per year

Initial Total Project Cost Estimate

FY 1989	\$1,000		Expended	Encumbered	Total
		April 1, 2019	\$218,254	\$0	\$218,254
		April 1, 2020	\$4,324	\$123,074	\$127,398

Prior Year	Formalina	5	Prior	Budget		Capital Program (\$000)				
Project Total	Funding	Project Total	Approval	FY2021	FY2022	FY2023	FY2024	FY2025	FY2026	6 Years
\$0	General County Bonds	\$0	\$0	\$0	\$0	\$0	\$0	\$0	\$0	\$0
\$51,000	Hwy Impact Fees Dist 1	\$643,800	\$51,000	\$35,400	\$24	\$533	\$0	\$0	\$0	\$0
\$457,000	Hwy Impact Fees Dist 4	\$5,573,946	\$238,746	\$318,600	\$218	\$4,799	\$0	\$0	\$0	\$0
\$508,000	Total	\$6,217,746	\$289,746	\$354,000	\$242	\$5,332	\$0	\$0	\$0	\$0
More	(Less) Than Prior Year Program:	\$5,709,746	(\$218,254)	\$354,000	\$242	\$5,332	\$0	\$0	\$0	\$0

Capital Budget and Program

H461000 Cap St Claire Rd Wide

Class: Roads & Bridges

FY2021 Council Approved

Description

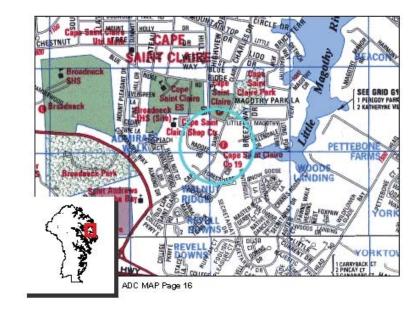
This project is a Highway Safety Improvement to design and construct widening of Cape St. Claire Road between Woodland Circle and Hilltop Drive and to provide sidewalks.

This project is 75% eligible for use of impact fees in district 3.

Benefit

Improved roadway capacity and pedestrian safety.

Amendment History



Prior Year		Prior		3		Capital Program (\$000)				
Project Total	Phase	Project Total	Approval	FY2021	FY2022	FY2023	FY2024	FY2025	FY2026	6 Years
\$305,000	Plans and Engineering	\$416,000	\$305,000	\$111,000	\$0	\$0	\$0	\$0	\$0	\$0
\$770,000	Land	\$430,000	\$770,000	(\$340,000)	\$0	\$0	\$0	\$0	\$0	\$0
\$3,182,000	Construction	\$3,344,000	\$3,182,000	\$162,000	\$0	\$0	\$0	\$0	\$0	\$0
\$231,000	Overhead	\$192,000	\$231,000	(\$39,000)	\$0	\$0	\$0	\$0	\$0	\$0
\$4,488,000	Total	\$4,382,000	\$4,488,000	(\$106,000)	\$0	\$0	\$0	\$0	\$0	\$0
More	(Less) Than Prior Year Program:	(\$106,000)	\$0	(\$106,000)	\$0	\$0	\$0	\$0	\$0	\$0

Capital Budget and Program

H461000 Cap St Claire Rd Wide Class: Roads & Bridges FY2021 Council Approved

Project Status

- 1. Current Status Of This Project: Active
- 2. Action Taken In Current Fiscal Year: None
- 3. Action Required To Complete This Project: None

Change from Prior Year

- 1. Change in Name or Description: None
- 2. Change in Total Project Cost: None
- 3. Change in Scope None
- 4. Change in Timing: None

Estimated Operating Budget Impact: Less than \$100,000 per year

Initial Total Project Cost Estimate

Financial Activity

FY 1997	\$455,000		Expended	Encumbered	Total
		April 1, 2019	\$4,401,315	\$31.697	\$4.433.012

April 1, 2020 \$4,417,179

Prior Year Prior Beyond **Budget** Capital Program (\$000) **Project Total Funding** 6 Years **Project Total** Approval FY2021 FY2022 FY2023 FY2024 FY2025 FY2026 **General County Bonds** \$1,117,250 \$1,011,250 \$1,117,250 (\$106,000)\$0 \$0 \$0 \$0 \$0 \$0 \$561,000 Hwy Impact Fee Bonds Dist 3 \$561,000 \$561,000 \$0 \$0 \$0 \$0 \$0 \$0 \$0 Hwy Impact Fees Dist 3 \$0 \$0 \$2,809,750 \$2,809,750 \$2,809,750 \$0 \$0 \$0 \$0 \$4,488,000 Total \$4,382,000 \$4,488,000 (\$106,000) \$0 \$0 \$0 \$0 \$0 \$0 \$0 \$0 \$0 \$0 \$0 \$0 \$0 More (Less) Than Prior Year Program: (\$106,000)(\$106,000)

Capital Budget and Program

H474600 Chesapeake Center Drive

Class: Roads & Bridges

FY2021 Council Approved

Description

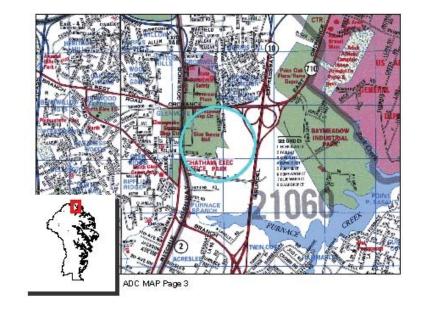
This project provides a connection from Ordnance Road to Dover Road establishing an alternative route for patrons of the Chesapeake Center and for general traffic in the vicinity.

This project is 100% eligible for use of Impact Fees in District 1.

Benefit

Improved roadway capacity and safety.

Amendment History



Prior Year			Prior	Budget	Capital Program (\$000)					Beyond
Project Total	Phase	Project Total	Approval	FY2021	FY2022	FY2023	FY2024	FY2025	FY2026	6 Years
\$245,000	Plans and Engineering	\$245,000	\$245,000	\$0	\$0	\$0	\$0	\$0	\$0	\$0
\$154,000	Land	\$154,000	\$154,000	\$0	\$0	\$0	\$0	\$0	\$0	\$0
\$4,235,000	Construction	\$4,162,000	\$4,235,000	(\$73,000)	\$0	\$0	\$0	\$0	\$0	\$0
\$250,000	Overhead	\$250,000	\$250,000	\$0	\$0	\$0	\$0	\$0	\$0	\$0
\$4,884,000	Total	\$4,811,000	\$4,884,000	(\$73,000)	\$0	\$0	\$0	\$0	\$0	\$0
More	(Less) Than Prior Year Program:	(\$73,000)	\$0	(\$73,000)	\$0	\$0	\$0	\$0	\$0	\$0

Capital Budget and Program

H474600 Chesapeake Center Drive Class: Roads & Bridges FY2021 Council Approved

Project Status

- 1. Current Status Of This Project: Active
- 2. Action Taken In Current Fiscal Year: Construction, Performance
- 3. Action Required To Complete This Project: Performance

Change from Prior Year

- 1. Change in Name or Description: None
- 2. Change in Total Project Cost: Decreased based on actual costs and fiscal analysis.
- 3. Change in Scope None
- 4. Change in Timing: None

Estimated Operating Budget Impact: Less than \$100,000 per year

Initial Total Project Cost Estimate

FY 1998	\$2,000		Expended	Encumbered	Total
		April 1, 2019	\$2,303,259	\$1,806,149	\$4,109,407
		April 1, 2020	\$4,080,963	\$515,510	\$4,596,473

Prior Year				Prior Budget			Capital Program (\$000)				
Project Total	Funding	Project Total	Approval	FY2021	FY2022	FY2023	FY2024	FY2025	FY2026	6 Years	
\$0	General County Bonds	\$0	\$0	\$0	\$0	\$0	\$0	\$0	\$0	\$0	
\$21,000	Hwy Impact Fee Bonds Dist 1	\$21,000	\$21,000	\$0	\$0	\$0	\$0	\$0	\$0	\$0	
\$4,863,000	Hwy Impact Fees Dist 1	\$4,790,000	\$4,863,000	(\$73,000)	\$0	\$0	\$0	\$0	\$0	\$0	
\$4,884,000	Total	\$4,811,000	\$4,884,000	(\$73,000)	\$0	\$0	\$0	\$0	\$0	\$0	
More	(Less) Than Prior Year Program:	(\$73,000)	\$0	(\$73,000)	\$0	\$0	\$0	\$0	\$0	\$0	

Capital Budget and Program

H478600 Road Resurfacing

Class: Roads & Bridges

FY2021

Council Approved

Description

Funds are requested for resurfacing, preventative and routine maintenance of County roads and ancillary related work.

Location

Countywide

Benefit

Extended useful life of roadway infrastructure.

Amendment History

Prior approval has been adjusted to show the combination of H467400, Rd Resurfacing 98. Prior approval has been adjusted to show the closing of jobs on this project. County Council removed \$200k via AMD #24 to Bill 16-03, prior approval was increased by \$172k by Bill #74-04. County Council removed \$900k via AMD #61 to Bill 29-15, \$325k/year in the prgm via AMD #96 to Bill 29-15, and switched \$435k in funding via AMD #156 to Bill 29-19.

Prior Year			Prior Approval	Budget		Beyond				
Project Total	Phase	Project Total		FY2021	FY2022	FY2023	FY2024	FY2025	FY2026	6 Years
\$118,142,991	Construction	\$129,112,480	\$49,901,480	\$14,111,000	\$13,020	\$13,020	\$13,020	\$13,020	\$13,020	
\$6,131,050	Overhead	\$6,569,230	\$2,730,230	\$564,000	\$655	\$655	\$655	\$655	\$655	
\$124,274,040	Total	\$135,681,710	\$52,631,710	\$14,675,000	\$13,675	\$13,675	\$13,675	\$13,675	\$13,675	
More	(Less) Than Prior Year Program:	\$11,407,669	(\$3,267,331)	\$1,000,000	\$0	\$0	\$0	\$0	\$13,675	Multi-Yr

Capital Budget and Program

H478600 Road Resurfacing Class: Roads & Bridges FY2021 Council Approved

Project Status

1. Current Status Of This Project: Active

2. Action Taken In Current Fiscal Year: Multi-Year

3. Action Required To Complete This Project: Multi-Year

Change from Prior Year

- 1. Change in Name or Description: None
- 2. Change in Total Project Cost: Increase due to inflation. Added FY26 funding.
- 3. Change in Scope None
- 4. Change in Timing: None

Estimated Operating Budget Impact: Potential savings/cost avoidance

Initial Total Project Cost Estimate

FY 1999	\$18,000,000		Expended	Encumbered	Total
		April 1, 2019	\$27,279,133	\$6,945,642	\$34,224,775
		April 1, 2020	\$35,564,525	\$8,993,376	\$44,557,901

Prior Year			Prior	Budget	Capital Program (\$000)					Beyond
Project Total	Funding	Project Total	Approval	FY2021	FY2022	FY2023	FY2024	FY2025	FY2026	6 Years
\$72,080,196	General County Bonds	\$85,537,865	\$19,112,865	\$500,000	\$12,985	\$13,005	\$13,005	\$13,465	\$13,465	
\$35,257,006	General Fund PayGo	\$33,207,006	\$16,962,006	\$13,985,000	\$500	\$670	\$670	\$210	\$210	
\$1,305,111	Other State Grants	\$1,305,111	\$925,111	\$190,000	\$190	\$0	\$0	\$0	\$0	
\$15,631,000	Bond Premium	\$15,631,000	\$15,631,000	\$0	\$0	\$0	\$0	\$0	\$0	
\$728	Natl. Bus Park Tax Dist	\$728	\$728	\$0	\$0	\$0	\$0	\$0	\$0	
\$124,274,040	Total	\$135,681,710	\$52,631,710	\$14,675,000	\$13,675	\$13,675	\$13,675	\$13,675	\$13,675	
More	e (Less) Than Prior Year Program:	\$11,407,669	(\$3,267,331)	\$1,000,000	\$0	\$0	\$0	\$0	\$13,675	Multi-Yr

Capital Budget and Program

H478700 Mjr Bridge Rehab (MBR)

Class: Roads & Bridges

FY2021

Council Approved

Description

This project will perform substantial rehabilitation necessary to maintain the structural integrity of bridges throughout the County. This project will require funding beyond the program.

Location

Countywide

Benefit

Extended useful life of roadway infrastructure.

Amendment History

Prior approval has been adjusted to show the combination of H4672, Major Brdg Rehab 98. Prior approval has been adjusted to show the closing of jobs on this project. Prior approved was decreased by \$110k in Council Bill #72-08. Removed \$200,000 via AMD #40 to Bill 23-14.

Prior Year			Prior	Prior Budget		Capital Program (\$000)					
Project Total	Phase	Project Total	Approval	FY2021	FY2022	FY2023	FY2024	FY2025	FY2026	6 Years	
\$1,670,574	Plans and Engineering	\$1,861,574	\$715,574	\$191,000	\$191	\$191	\$191	\$191	\$191		
\$19,632	Land	\$20,632	\$14,632	\$1,000	\$1	\$1	\$1	\$1	\$1		
\$4,330,817	Construction	\$4,841,817	\$1,955,817	\$481,000	\$481	\$481	\$481	\$481	\$481		
\$365,522	Overhead	\$362,522	\$200,522	\$27,000	\$27	\$27	\$27	\$27	\$27		
(\$104,810)	Other	(\$104,810)	(\$104,810)	\$0	\$0	\$0	\$0	\$0	\$0		
\$6,281,736	Total	\$6,981,736	\$2,781,736	\$700,000	\$700	\$700	\$700	\$700	\$700		
More	(Less) Than Prior Year Program:	\$700,000	\$0	\$0	\$0	\$0	\$0	\$0	\$700	Multi-Yr	

Capital Budget and Program

H478700 Mjr Bridge Rehab (MBR) Class: Roads & Bridges FY2021 Council Approved

Project Status

- 1. Current Status Of This Project: Active
- 2. Action Taken In Current Fiscal Year: Multi-Year
- 3. Action Required To Complete This Project: Multi-Year

Change from Prior Year

- 1. Change in Name or Description: None
- 2. Change in Total Project Cost: Added FY26 funding.
- 3. Change in Scope None
- 4. Change in Timing: None

Estimated Operating Budget Impact: Potential savings/cost avoidance

Initial Total Project Cost Estimate

FY 1999	\$1,200,000		Expended	Encumbered	Total
		April 1, 2019	\$1,025,340	\$719,850	\$1,745,191
		April 1, 2020	\$1,497,297	\$578,280	\$2,075,577

Prior Year			Prior	Budget		Beyond				
Project Total	Funding	Project Total	Approval	FY2021	FY2022	FY2023	FY2024	FY2025	FY2026	6 Years
\$6,281,736	General County Bonds	\$6,981,736	\$2,781,736	\$700,000	\$700	\$700	\$700	\$700	\$700	
\$6,281,736	Total	\$6,981,736	\$2,781,736	\$700,000	\$700	\$700	\$700	\$700	\$700	
More	(Less) Than Prior Year Program:	\$700,000	\$0	\$0	\$0	\$0	\$0	\$0	\$700	Multi-Yr

Capital Budget and Program

H478800 Hwy Sfty Improv (HSI) - Paren

Class: Roads & Bridges

FY2021 Council Approved

Description

This project provides for design and construction of various Highway Safety Improvements. These improvements are selected based on a combination of traffic accident statistics and road geometrics.

Location

Countywide

Benefit

This program is intended to do small scale spot improvements to improve road capacity and safety.

Amendment History

County Council added \$250k via amendment # 94 to Bill # 34-99. Prior approval has been adjusted to show the combination of H4671, Hgwy Sfty Improv 98. Prior approval has been adjusted to show the closing of jobs on this project. Removed \$350,000 via AMD #37 to Bill 23-14.

Prior Year			Prior	Prior Budget			Capital Program (\$000)					
Project Total	Phase	Project Total	Approval	FY2021	FY2022	FY2023	FY2024	FY2025	FY2026	6 Years		
\$1,308,220	Plans and Engineering	\$1,337,866	\$335,866	\$167,000	\$167	\$167	\$167	\$167	\$167			
\$255,831	Land	\$236,349	\$224,349	\$2,000	\$2	\$2	\$2	\$2	\$2			
\$4,392,833	Construction	\$4,588,766	\$1,882,766	\$450,000	\$450	\$450	\$450	\$450	\$456			
\$344,878	Overhead	\$351,936	\$171,936	\$31,000	\$31	\$31	\$31	\$31	\$25			
\$0	Other	\$0	\$0	\$0	\$0	\$0	\$0	\$0	\$0			
\$6,301,763	Total	\$6,514,916	\$2,614,916	\$650,000	\$650	\$650	\$650	\$650	\$650			
More	(Less) Than Prior Year Program:	\$213,154	(\$436,846)	\$0	\$0	\$0	\$0	\$0	\$650	Multi-Yr		

Capital Budget and Program

H478800 Hwy Sfty Improv (HSI) - Paren Class: Roads & Bridges FY2021 Council Approved

Project Status

- 1. Current Status Of This Project: Active
- 2. Action Taken In Current Fiscal Year: Multi-Year
- 3. Action Required To Complete This Project: Multi-Year

Change from Prior Year

- 1. Change in Name or Description: None
- 2. Change in Total Project Cost: Added FY26 funding.
- 3. Change in Scope None
- 4. Change in Timing: None

Estimated Operating Budget Impact: Less than \$100,000 per year

Initial Total Project Cost Estimate

FY 1999	\$2,100,000		Expended	Encumbered	Total
		April 1, 2019	\$1,544,830	\$696,783	\$2,241,613
		April 1, 2020	\$1,690,846	\$491,127	\$2,181,973

Prior Year			Prior	Budget		Beyond				
Project Total	Funding	Project Total	Approval	FY2021	FY2022	FY2023	FY2024	FY2025	FY2026	6 Years
\$6,301,763	General County Bonds	\$6,514,916	\$2,614,916	\$650,000	\$650	\$650	\$650	\$650	\$650	
\$6,301,763	Total	\$6,514,916	\$2,614,916	\$650,000	\$650	\$650	\$650	\$650	\$650	
More	(Less) Than Prior Year Program:	\$213,154	(\$436,846)	\$0	\$0	\$0	\$0	\$0	\$650	Multi-Yr

Capital Budget and Program

H478900 Rd Reconstruction

Class: Roads & Bridges

FY2021 Council Approved

Description

Funds are requested for the reconstruction / rehabilitation of County roads and associated ancillary related work. Funds are also requested for the programming, design, rights of way acquisition, construction management, and inspection of the Pavement Management Program.

Location

Countywide

Benefit

Rehabilitation of deteriorated roadway providing community enhancement.

Amendment History

Prior approval has been adjusted to show the combination of C4673, Rd Reconstruction 98. Prior approval has been adjusted to show the closing of jobs on this project. The FY05 Supplemental Budget added \$2,256,000 via amendment #29 to Bill 24-04. County Council removed \$300k via AMD #62 to Bill 29-15, and \$86,361 via AMD #26 to Bill 29-19.

Prior Year			Prior	Budget	Capital Program (\$000)					
Project Total	Phase	Project Total	Approval	FY2021	FY2022	FY2023	FY2024	FY2025	FY2026	6 Years
\$21,922,980	Plans and Engineering	\$22,802,240	\$16,862,240	\$990,000	\$990	\$990	\$990	\$990	\$990	
\$2,047,956	Land	\$2,153,541	\$1,493,541	\$110,000	\$110	\$110	\$110	\$110	\$110	
\$85,728,986	Construction	\$88,701,717	\$31,038,717	\$10,198,000	\$9,493	\$9,493	\$9,493	\$9,493	\$9,493	
\$5,089,943	Overhead	\$5,245,011	\$2,758,011	\$452,000	\$407	\$407	\$407	\$407	\$407	
\$2,454,946	Other	\$2,454,946	\$2,454,946	\$0	\$0	\$0	\$0	\$0	\$0	
\$117,244,811	Total	\$121,357,454	\$54,607,454	\$11,750,000	\$11,000	\$11,000	\$11,000	\$11,000	\$11,000	
More	(Less) Than Prior Year Program:	\$4,112,644	(\$7,637,356)	\$750,000	\$0	\$0	\$0	\$0	\$11,000	Multi-Yr

Capital Budget and Program

H478900 Rd Reconstruction Class: Roads & Bridges FY2021 Council Approved

Project Status

- 1. Current Status Of This Project: Active
- 2. Action Taken In Current Fiscal Year: Multi-Year
- 3. Action Required To Complete This Project: Multi-Year

Change from Prior Year

- 1. Change in Name or Description: None
- 2. Change in Total Project Cost: Increase due to inflation. Added FY26 funding.
- 3. Change in Scope None
- 4. Change in Timing: None

Estimated Operating Budget Impact: Potential savings/cost avoidance

Initial Total Project Cost Estimate

FY 1999	\$3,000,000		Expended	Encumbered	Total
		April 1, 2019	\$27,691,362	\$12,168,403	\$39,859,765
		April 1, 2020	\$34,230,999	\$11,551,840	\$45,782,839

Prior Year			Prior	Budget		Beyond				
Project Total	Funding	Project Total	Approval	FY2021	FY2022	FY2023	FY2024	FY2025	FY2026	6 Years
\$63,343,810	General County Bonds	\$79,506,454	\$28,668,454	\$0	\$11,000	\$10,700	\$7,138	\$11,000	\$11,000	
\$37,201,000	General Fund PayGo	\$25,151,000	\$9,239,000	\$11,750,000	\$0	\$300	\$3,862	\$0	\$0	
\$0	Other Fed Grants	\$0	\$0	\$0	\$0	\$0	\$0	\$0	\$0	
\$16,700,000	Bond Premium	\$16,700,000	\$16,700,000	\$0	\$0	\$0	\$0	\$0	\$0	
\$117,244,811	Total	\$121,357,454	\$54,607,454	\$11,750,000	\$11,000	\$11,000	\$11,000	\$11,000	\$11,000	
More	(Less) Than Prior Year Program:	\$4,112,644	(\$7,637,356)	\$750,000	\$0	\$0	\$0	\$0	\$11,000	Multi-Yr

Capital Budget and Program

H479000 Masonry Reconstruction

Class: Roads & Bridges

FY2021 Council Approved

Description

Funds are requested for the design and replacement of existing sidewalks and curb and gutter which are structurally deficient and deemed the County's responsibility in accordance with County policy.

Location

Countywide

Benefit

Rehabilitation of deteriorated sidewalks and curb and gutter infrastructure.

Amendment History

Prior approval has been adjusted to show the combination of H4675, Sdwk Curb Gutter 98. Prior approval has been adjusted to show the closing of jobs on this project. County Council removed \$30k via AMD #63 to Bill 29-15.

Prior Year				rior Budget		Capital Program (\$000)					
Project Total	Phase	Project Total	Approval	FY2021	FY2022	FY2023	FY2024	FY2025	FY2026	6 Years	
\$2,709,458	Plans and Engineering	\$2,822,458	\$2,144,458	\$113,000	\$113	\$113	\$113	\$113	\$113		
\$47,852	Land	\$49,852	\$37,852	\$2,000	\$2	\$2	\$2	\$2	\$2		
\$5,003,213	Construction	\$6,042,213	\$903,213	\$1,039,000	\$820	\$820	\$820	\$820	\$820		
\$595,706	Overhead	\$641,706	\$270,706	\$46,000	\$65	\$65	\$65	\$65	\$65		
\$8,356,230	Total	\$9,556,230	\$3,356,230	\$1,200,000	\$1,000	\$1,000	\$1,000	\$1,000	\$1,000		
More	(Less) Than Prior Year Program:	\$1,200,000	\$0	\$200,000	\$0	\$0	\$0	\$0	\$1,000	Multi-Yr	

Capital Budget and Program

Masonry Reconstruction H479000

Class: Roads & Bridges

Council Approved FY2021

Project Status

- 1. Current Status Of This Project: Active
- 2. Action Taken In Current Fiscal Year: Multi-Year
- 3. Action Required To Complete This Project: Multi-Year

Change from Prior Year

1. Change in Name or Description: None

Total

\$2,043,692

\$0

\$0

\$0

- 2. Change in Total Project Cost: Increased in FY21 due to current backlog. Added FY26 funding.
- 3. Change in Scope None
- 4. Change in Timing: None

Estimated Operating Budget Impact: Potential savings/cost avoidance

\$2,100,000

Initial Total Project Cost Estimate

More (Less) Than Prior Year Program:

FY 1999

Financial Activity

Encumbered

\$980,630

		Aı	oril 1, 2020	\$2,215,112	\$492,539	\$2,707,6	51				
Prior Year			Prior	Budge	t		Capit	al Program (\$000)	!	Beyond
Project Total	Funding	Project Total	Approval	FY202	1	FY2022	FY2023	FY2024	FY2025	FY2026	6 Years
\$7,397,230	General County Bonds	\$8,597,230	\$2,397,230	\$1,200,00	00	\$1,000	\$1,000	\$1,000	\$1,000	\$1,000	
\$959,000	Bond Premium	\$959,000	\$959,000	9	0	\$0	\$0	\$0	\$0	\$0	
\$8,356,230	Total	\$9,556,230	\$3,356,230	\$1,200,00	0	\$1,000	\$1,000	\$1,000	\$1,000	\$1,000	

\$200,000

Expended

\$1,063,062

April 1, 2019

\$0

\$1,200,000

\$1,000

Multi-Yr

\$0

Capital Budget and Program

H508400 Sidewalk/Bikeway Fund

Class: Roads & Bridges

FY2021 Council Approved

Description

This project includes design and construction of needed sidewalk, bikeway, and transit links along County roadways.

Location

Countywide

Benefit

Improved pedestrian and bicycling safety.

Amendment History

Prior approval has been adjusted to show the closing of jobs on this project. County Council removed \$200,000 via amendment #34 to Bill 28-10. County Council removed \$75k via AMD #64 to Bill 29-15.

Prior Year			Prior	3		Capital Program (\$000)					
Project Total	Phase	Project Total	Approval	FY2021	FY2022	FY2023	FY2024	FY2025	FY2026	6 Years	
\$819,248	Plans and Engineering	\$900,050	\$330,050	\$95,000	\$95	\$95	\$95	\$95	\$95		
\$2,950	Land	(\$21,418)	(\$27,418)	\$1,000	\$1	\$1	\$1	\$1	\$1		
\$3,307,557	Construction	\$3,617,160	\$1,307,160	\$385,000	\$385	\$385	\$385	\$385	\$385		
\$240,997	Overhead	\$229,023	\$115,023	\$19,000	\$19	\$19	\$19	\$19	\$19		
(\$13,692)	Other	(\$13,692)	(\$13,692)	\$0	\$0	\$0	\$0	\$0	\$0		
\$4,357,060	Total	\$4,711,123	\$1,711,123	\$500,000	\$500	\$500	\$500	\$500	\$500		
More	(Less) Than Prior Year Program:	\$354,063	(\$145,937)	\$0	\$0	\$0	\$0	\$0	\$500	Multi-Yr	

Capital Budget and Program

H508400 Sidewalk/Bikeway Fund Class: Roads & Bridges FY2021 Council Approved

Project Status

- 1. Current Status Of This Project: Active
- 2. Action Taken In Current Fiscal Year: Multi-Year
- 3. Action Required To Complete This Project: Multi-Year

Change from Prior Year

1. Change in Name or Description: None

Total

\$1,008,712

- 2. Change in Total Project Cost: Added FY26 funding.
- 3. Change in Scope None
- 4. Change in Timing: None

Estimated Operating Budget Impact: Less than \$100,000 per year

\$100,000

Initial Total Project Cost Estimate

FY 2001

Financial Activity

Encumbered

\$384,404

		Α	pril 1, 2020	\$877,180	\$169,684	\$1,046,8	64				
Prior Year			Prior	Budget			Beyond				
Project Total	Funding	Project Total	Approval	FY2021		FY2022	FY2023	FY2024	FY2025	FY2026	6 Years
\$4,357,060	General County Bonds	\$4,631,123	\$1,711,123	\$420,00	0	\$500	\$500	\$500	\$500	\$500	
	Other State Grants	\$80,000	\$0	\$80,00)	\$0	\$0	\$0	\$0	\$0	
\$4,357,060	Total	\$4,711,123	\$1,711,123	\$500,00	0	\$500	\$500	\$500	\$500	\$500	
More	e (Less) Than Prior Year Program:	\$354,063	(\$145,937)	\$)	\$0	\$0	\$0	\$0	\$500	Multi-Yr

Expended

\$624,308

April 1, 2019

Capital Budget and Program

H510000 Catherine Avenue Widening

Class: Roads & Bridges

FY2021 Council Approved

Description

This project will widen Catherine Avenue between 228th Street and 231st Street thus creating two thru travel lanes in the northbound direction.

This Project was initially Designed Under the Highway Safety Improvement Project (H478800).

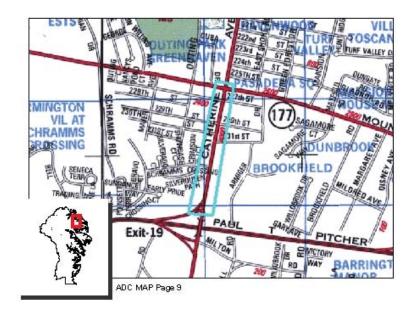
This project is 100% eligible for use of impact fees in District 2.



Improved safety and capacity.

Amendment History

County Council removed \$487,000 and replaced with Impact Fee Bonds via amendment #77 to Bill 28-10.



Prior Year			Prior Approval	Budget			Beyond			
Project Total	Phase	Project Total		FY2021	FY2022	FY2023	FY2024	FY2025	FY2026	6 Years
\$317,000	Plans and Engineering	\$317,000	\$317,000	\$0	\$0	\$0	\$0	\$0	\$0	\$0
\$137,000	Land	\$137,000	\$137,000	\$0	\$0	\$0	\$0	\$0	\$0	\$0
\$613,000	Construction	\$560,000	\$613,000	(\$53,000)	\$0	\$0	\$0	\$0	\$0	\$0
\$37,000	Overhead	\$37,000	\$37,000	\$0	\$0	\$0	\$0	\$0	\$0	\$0
\$1,104,000	Total	\$1,051,000	\$1,104,000	(\$53,000)	\$0	\$0	\$0	\$0	\$0	\$0
More	(Less) Than Prior Year Program:	(\$53,000)	\$0	(\$53,000)	\$0	\$0	\$0	\$0	\$0	\$0

Capital Budget and Program

H510000 Catherine Avenue Widening Class: Roads & Bridges FY2021 Council Approved

Project Status

- 1. Current Status Of This Project: Complete
- 2. Action Taken In Current Fiscal Year: Performance
- 3. Action Required To Complete This Project: None

Change from Prior Year

- 1. Change in Name or Description: None
- 2. Change in Total Project Cost: Decreased based on actual costs and fiscal analysis.
- 3. Change in Scope None
- 4. Change in Timing: None

Estimated Operating Budget Impact: Less than \$100,000 per year

Initial Total Project Cost Estimate

Financial Activity

FY 2002	\$260,000			Encumbered	Total
		April 1, 2019	\$1,039,695	\$49,834	\$1,089,529

April 1, 2020 \$1,047,743

Prior Year			Prior	Budget		Capital Program (\$000)					
Project Total	Funding	Project Total	Approval	FY2021	FY2022	FY2023	FY2024	FY2025	FY2026	6 Years	
\$918,000	Hwy Impact Fees Dist 2	\$865,000	\$918,000	(\$53,000)	\$0	\$0	\$0	\$0	\$0	\$0	
\$186,000	Developer Contribution	\$186,000	\$186,000	\$0	\$0	\$0	\$0	\$0	\$0	\$0	
\$1,104,000	Total	\$1,051,000	\$1,104,000	(\$53,000)	\$0	\$0	\$0	\$0	\$0	\$0	
More	e (Less) Than Prior Year Program:	(\$53,000)	\$0	(\$53,000)	\$0	\$0	\$0	\$0	\$0	\$0	

Capital Budget and Program

H525700 Pasadena Rd Improvements

Class: Roads & Bridges

FY2021 Council Approved

Description

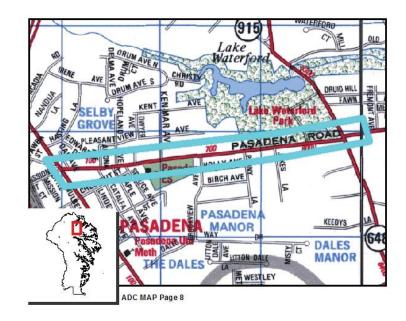
Based on input from the Citizen's Advisory Committee, funds are requested to address impacts of East-West Boulevard traffic on Pasadena Road. This project will include sidewalks along the south side of the road, two median islands with associated road widening, a raised intersection at Penny Lane, and the relocation of the intersection at Spruce Avenue to improve the sight distance.

This project is 98% eligible for use of impact fees in District 3.

Benefit

Improve safety and address impacts of East-West Boulevard traffic on Pasadena Road.

Amendment History



Prior Year	Phase		Prior	Budget		Beyond				
Project Total	Phase	Project Total	Approval	FY2021	FY2022	FY2023	FY2024	FY2025	FY2026	6 Years
\$867,081	Plans and Engineering	\$862,081	\$867,081	(\$5,000)	\$0	\$0	\$0	\$0	\$0	\$0
\$345,000	Land	\$345,000	\$345,000	\$0	\$0	\$0	\$0	\$0	\$0	\$0
\$2,690,435	Construction	\$2,942,435	\$2,690,435	\$252,000	\$0	\$0	\$0	\$0	\$0	\$0
\$205,893	Overhead	\$165,893	\$205,893	(\$40,000)	\$0	\$0	\$0	\$0	\$0	\$0
\$4,108,408	Total	\$4,315,408	\$4,108,408	\$207,000	\$0	\$0	\$0	\$0	\$0	\$0
More	(Less) Than Prior Year Program:	\$207,000	\$0	\$207,000	\$0	\$0	\$0	\$0	\$0	\$0

Capital Budget and Program

H525700 Pasadena Rd Improvements

Class: Roads & Bridges

FY2021 Council Approved

Project Status

- 1. Current Status Of This Project: Active
- 2. Action Taken In Current Fiscal Year: Construction, Performance
- 3. Action Required To Complete This Project: Performance

Change from Prior Year

- 1. Change in Name or Description: None
- 2. Change in Total Project Cost: Increased based on current cost estimates and fiscal analysis.
- 3. Change in Scope None
- 4. Change in Timing: None

Estimated Operating Budget Impact: Less than \$100,000 per year

Initial Total Project Cost Estimate

FY 2004	\$2,140,000		Expended	Encumbered	Total
		April 1, 2019	\$3,044,534	\$616,989	\$3,661,523
		April 1, 2020	\$4,046,712	\$46,734	\$4,093,446

Prior Year			Prior	Budget		Beyond				
Project Total	Funding	Project Total	Approval	FY2021	FY2022	FY2023	FY2024	FY2025	FY2026	6 Years
\$989,408	General County Bonds	\$96,408	\$989,408	(\$893,000)	\$0	\$0	\$0	\$0	\$0	\$0
\$0	Hwy Impact Fees Dist 2	\$0	\$0	\$0	\$0	\$0	\$0	\$0	\$0	\$0
\$3,119,000	Hwy Impact Fees Dist 3	\$4,219,000	\$3,119,000	\$1,100,000	\$0	\$0	\$0	\$0	\$0	\$0
\$4,108,408	Total	\$4,315,408	\$4,108,408	\$207,000	\$0	\$0	\$0	\$0	\$0	\$0
More	e (Less) Than Prior Year Program:	\$207,000	\$0	\$207,000	\$0	\$0	\$0	\$0	\$0	\$0

Capital Budget and Program

H529700 Riva Rd at Gov Bridge Rd

Class: Roads & Bridges

FY2021 Council Approved

Description

This project will evaluate the intersection of Riva Rd. at Governor Bridge Rd. including approach geometrics, traffic control devices, driver sight distances and other issues that contribute to the operation of the intersection under current conditions. Alternative operational improvements will be evaluated for forecast travel demand.

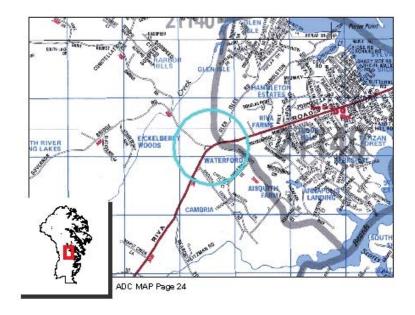
This project is 100% eligible for use of impact fees in Districts 4 and 5.

Benefit

Sight distance and operational improvements.

Amendment History

County Council removed \$75,000 of prior approved PayGo funding and replaced with bond funding via amendment #49 to Bill 28-10.



Prior Year	Dhaca		Prior	Budget			Beyond			
Project Total	Phase	Project Total	Approval	FY2021	FY2022	FY2023	FY2024	FY2025	FY2026	6 Years
\$674,670	Plans and Engineering	\$836,670	\$674,670	\$162,000	\$0	\$0	\$0	\$0	\$0	\$0
\$58,000	Land	\$53,000	\$58,000	(\$5,000)	\$0	\$0	\$0	\$0	\$0	\$0
\$3,973,533	Construction	\$5,240,533	\$3,973,533	\$1,267,000	\$0	\$0	\$0	\$0	\$0	\$0
\$226,547	Overhead	\$249,547	\$226,547	\$23,000	\$0	\$0	\$0	\$0	\$0	\$0
\$4,932,750	Total	\$6,379,750	\$4,932,750	\$1,447,000	\$0	\$0	\$0	\$0	\$0	\$0
More	(Less) Than Prior Year Program:	\$1,447,000	\$0	\$1,447,000	\$0	\$0	\$0	\$0	\$0	\$0

Capital Budget and Program

H529700 Riva Rd at Gov Bridge Rd Class: Roads & Bridges FY2021 Council Approved

Project Status

- 1. Current Status Of This Project: Active
- 2. Action Taken In Current Fiscal Year: Design, ROW
- 3. Action Required To Complete This Project: Construction, Performance

Change from Prior Year

- 1. Change in Name or Description: None
- 2. Change in Total Project Cost: Increase based on most current cost estimates
- 3. Change in Scope None
- 4. Change in Timing: None

Estimated Operating Budget Impact: Indeterminate

Initial Total Project Cost Estimate

FY 2010	\$1,704,000		Expended	Encumbered	Total
		April 1, 2019	\$407,668	\$901,644	\$1,309,313
		April 1, 2020	\$984,985	\$810,608	\$1,795,593

Prior Year Project Total	Funding		Prior	Budget Capital Program (\$000)					Beyond	
		Project Total	Approval	FY2021	FY2022	FY2023	FY2024	FY2025	FY2026	6 Years
\$738,750	General County Bonds	\$2,185,750	\$738,750	\$1,447,000	\$0	\$0	\$0	\$0	\$0	\$0
\$4,194,000	Hwy Impact Fees Dist 4	\$4,194,000	\$4,194,000	\$0	\$0	\$0	\$0	\$0	\$0	\$0
\$4,932,750	Total	\$6,379,750	\$4,932,750	\$1,447,000	\$0	\$0	\$0	\$0	\$0	\$0
More	e (Less) Than Prior Year Program:	\$1,447,000	\$0	\$1,447,000	\$0	\$0	\$0	\$0	\$0	\$0

Capital Budget and Program

H534900 Mgthy Bridge Rd Brdg/Mgthy Riv

Class: Roads & Bridges

FY2021 Council Approved

Description

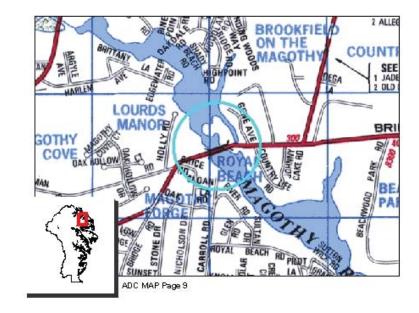
This project will reconstruct the existing bridge on Magothy Bridge Road over the Magothy River to correct existing deficiencies and substandard bridge deck geometry.

The project is eligible for 80% construction cost funding through the Federal Highway Bridge Program (HBP).

Benefit

Improved roadway safety.

Amendment History



Prior Year			Prior Budget Capital Program (\$000)						Beyond	
Project Total	Phase	Project Total	Approval	FY2021	FY2022	FY2023	FY2024	FY2025	FY2026	6 Years
\$495,000	Plans and Engineering	\$621,000	\$495,000	\$126,000	\$0	\$0	\$0	\$0	\$0	\$0
\$2,000	Land	\$2,000	\$2,000	\$0	\$0	\$0	\$0	\$0	\$0	\$0
\$3,986,000	Construction	\$4,962,000	\$3,986,000	\$976,000	\$0	\$0	\$0	\$0	\$0	\$0
\$227,000	Overhead	\$223,000	\$227,000	(\$4,000)	\$0	\$0	\$0	\$0	\$0	\$0
\$4,710,000	Total	\$5,808,000	\$4,710,000	\$1,098,000	\$0	\$0	\$0	\$0	\$0	\$0
More	(Less) Than Prior Year Program:	\$1,098,000	\$0	\$1,098,000	\$0	\$0	\$0	\$0	\$0	\$0

Capital Budget and Program

H534900 Mgthy Bridge Rd Brdg/Mgthy Riv

Class: Roads & Bridges

FY2021 Council Approved

Project Status

- 1. Current Status Of This Project: Active
- 2. Action Taken In Current Fiscal Year: Design
- 3. Action Required To Complete This Project: Construction, Performance

Change from Prior Year

1. Change in Name or Description: None

Total

\$507,607

- 2. Change in Total Project Cost: Increase based on most current cost estimates and fiscal analysis.
- 3. Change in Scope None
- 4. Change in Timing: None

Estimated Operating Budget Impact: Potential savings/cost avoidance

\$3,279,000

Initial Total Project Cost Estimate

FY 2010

Financial Activity

Encumbered

\$64,206

		A	pril 1, 2020	\$554,079	\$85,371	\$639,4	50				
Prior Year			Prior	Budget	Budget Capital Program (\$000)						Beyond
Project Total	Funding	Project Total	Approval	FY2021		FY2022	FY2023	FY2024	FY2025	25 FY2026	6 Years
\$2,698,000	General County Bonds	\$3,796,000	\$2,698,000	\$1,098,000		\$0	\$0	\$0	\$0	\$0	\$0
\$2,012,000	Fed Bridge Repair Prgm	\$2,012,000	\$2,012,000	\$0		\$0	\$0	\$0	\$0	\$0	\$0
\$4,710,000	Total	\$5,808,000	\$4,710,000	\$1,098,000		\$0	\$0	\$0	\$0	\$0	\$0
More	(Less) Than Prior Year Program:	\$1,098,000	\$0	\$1,098,000		\$0	\$0	\$0	\$0	\$0	\$0

Expended

\$443,401

April 1, 2019

Capital Budget and Program

H535100 Harwood Rd Brdg/Stocketts Run

Class: Roads & Bridges

FY2021 Council Approved

Description

This project will reconstruct the existing bridge on Harwood Road over Stocketts Run to correct existing deficiencies, substandard approach road and bridge deck geometry.

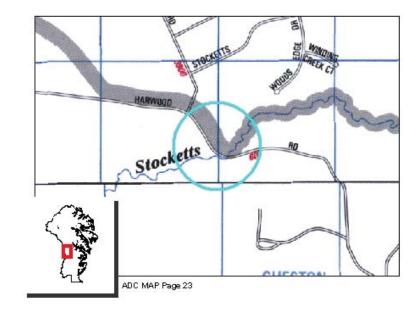
The project is eligible for 80% construction cost funding through Federal Highway Bridge Program (HBP).

Benefit

Improved roadway safety.

Amendment History

County Council removed \$115,000 via amendment #39 to Bill 35-08.



Prior Year			Prior Budget Capital Program (\$000)							Beyond	
Project Total	Phase	Project Total	Approval	FY2021	FY2022	FY2023	FY2024	FY2025	FY2026	6 Years	
\$214,000	Plans and Engineering	\$219,000	\$214,000	\$5,000	\$0	\$0	\$0	\$0	\$0	\$0	
\$76,000	Land	\$63,000	\$76,000	(\$13,000)	\$0	\$0	\$0	\$0	\$0	\$0	
\$2,122,000	Construction	\$2,679,000	\$2,122,000	\$557,000	\$0	\$0	\$0	\$0	\$0	\$0	
\$120,000	Overhead	\$118,000	\$120,000	(\$2,000)	\$0	\$0	\$0	\$0	\$0	\$0	
\$2,532,000	Total	\$3,079,000	\$2,532,000	\$547,000	\$0	\$0	\$0	\$0	\$0	\$0	
More	(Less) Than Prior Year Program:	\$547,000	\$0	\$547,000	\$0	\$0	\$0	\$0	\$0	\$0	

Capital Budget and Program

H535100 Harwood Rd Brdg/Stocketts Run Class: Roads & Bridges FY2021 Council Approved

Project Status

- 1. Current Status Of This Project: Active
- 2. Action Taken In Current Fiscal Year: Design
- 3. Action Required To Complete This Project: Design, ROW, Construction, Performance

Change from Prior Year

- 1. Change in Name or Description: None
- 2. Change in Total Project Cost: Increase based on most recent cost estimates and fiscal analysis.
- 3. Change in Scope None
- 4. Change in Timing: None

Estimated Operating Budget Impact: Potential savings/cost avoidance

Initial Total Project Cost Estimate

FY 2010	\$1,401,000		Expended	Encumbered	Total
		April 1, 2019	\$113,014	\$53,880	\$166,894
		April 1, 2020	\$182,030	\$2,011	\$184,040
W		Deian	D.	d a.t	

Prior Year Project Total	Funding		Prior	Budget	Budget Capital Program (\$000)					Beyond
		Project Total	Approval	FY2021	FY2022	FY2023	FY2024	FY2025	FY2026	6 Years
\$1,094,000	General County Bonds	\$1,246,000	\$1,094,000	\$152,000	\$0	\$0	\$0	\$0	\$0	\$0
\$1,438,000	Fed Bridge Repair Prgm	\$1,833,000	\$1,438,000	\$395,000	\$0	\$0	\$0	\$0	\$0	\$0
\$2,532,000	Total	\$3,079,000	\$2,532,000	\$547,000	\$0	\$0	\$0	\$0	\$0	\$0
More	e (Less) Than Prior Year Program:	\$547,000	\$0	\$547,000	\$0	\$0	\$0	\$0	\$0	\$0

Capital Budget and Program

H535200 Furnace Ave Brdg/Deep Run

Class: Roads & Bridges

FY2021 Council Approved

Description

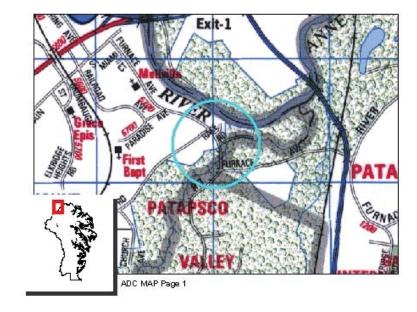
This project will reconstruct the existing bridge on Furnace Avenue over Deep Run to correct existing deficiencies, substandard approach road and bridge deck geometry.

This project is eligible for 80% construction cost funding through Federal Highway Bridge Program (HBP).

Benefit

Improved roadway safety.

Amendment History



Prior Year			Prior	Budget Capital Program (\$000)						Beyond
Project Total	Phase	Project Total	Approval	FY2021	FY2022	FY2023	FY2024	FY2025	FY2026	6 Years
\$103,000	Plans and Engineering	\$310,000	\$103,000	\$207,000	\$0	\$0	\$0	\$0	\$0	\$0
\$84,000	Land	\$84,000	\$84,000	\$0	\$0	\$0	\$0	\$0	\$0	\$0
\$1,321,000	Construction	\$1,321,000	\$1,321,000	\$0	\$0	\$0	\$0	\$0	\$0	\$0
\$105,000	Overhead	\$105,000	\$105,000	\$0	\$0	\$0	\$0	\$0	\$0	\$0
\$1,613,000	Total	\$1,820,000	\$1,613,000	\$207,000	\$0	\$0	\$0	\$0	\$0	\$0
More	(Less) Than Prior Year Program:	\$207,000	\$0	\$207,000	\$0	\$0	\$0	\$0	\$0	\$0

Capital Budget and Program

H535200 Furnace Ave Brdg/Deep Run Class: Roads & Bridges FY2021 Council Approved

Project Status

- 1. Current Status Of This Project: Active
- 2. Action Taken In Current Fiscal Year: Design
- 3. Action Required To Complete This Project: Design, ROW, Construction, Performance

Change from Prior Year

1. Change in Name or Description: None

Total

\$0

\$0

\$0

\$0

\$61,530

- 2. Change in Total Project Cost: Increase based on most recent cost estimates and fiscal analysis.
- 3. Change in Scope None
- 4. Change in Timing: None

Estimated Operating Budget Impact: Potential savings/cost avoidance

\$1,613,000

More (Less) Than Prior Year Program:

Initial Total Project Cost Estimate

FY 2010

Financial Activity

Encumbered

\$4,791

Expended

\$56,739

April 1, 2019

\$0

\$207,000

		A	pril 1, 2020	\$61,046 \$4,	285 \$65,	330				
Prior Year			Prior	Budget		Capit	tal Program (\$000)		Beyond
Project Total	Funding	Project Total	Approval	FY2021	FY2022	FY2023	FY2024	FY2025	FY2026	6 Years
\$353,000	General County Bonds	\$560,000	\$353,000	\$207,000	\$0	\$0	\$0	\$0	\$0	\$0
\$0	General Fund PayGo	\$0	\$0	\$0	\$0	\$0	\$0	\$0	\$0	\$0
\$920,000	Fed Bridge Repair Prgm	\$920,000	\$920,000	\$0	\$0	\$0	\$0	\$0	\$0	\$0
\$340,000	Miscellaneous	\$340,000	\$340,000	\$0	\$0	\$0	\$0	\$0	\$0	\$0
\$1,613,000	Total	\$1,820,000	\$1,613,000	\$207,000	\$0	\$0	\$0	\$0	\$0	\$0

\$207,000

\$0

Capital Budget and Program

H539600 Trans Facility Planning

Class: Roads & Bridges

FY2021 Cou

Council Approved

Description

This project will perform planning and conceptual design studies as recommended in the adopted General Development Plan, Small Area Plans, Transportation Functional Master Plan, and Transit Development Plan to relieve local transportation network congestion, increase capacity, increase pedestrian and bicycle safety, and to support land development.

Location

Countywide

Benefit

Identify and program projects to improve or expand overall efficiency, provide added capacity and upgrade infrastructure.

Amendment History

Prior approval has been adjusted to show the closing of jobs on this project. County Council approved County Executive's supplemental AMD #86 to Bill 31-16 adding \$75k in FY17.

Prior Year			Prior	Budget		Beyond				
Project Total	Phase	Project Total	Approval	FY2021	FY2022	FY2023	FY2024	FY2025	FY2026	6 Years
\$2,738,028	Plans and Engineering	\$2,824,351	\$1,096,351	\$288,000	\$288	\$288	\$288	\$288	\$288	
\$163,720	Overhead	\$151,897	\$79,897	\$12,000	\$12	\$12	\$12	\$12	\$12	
\$2,901,748	Total	\$2,976,248	\$1,176,248	\$300,000	\$300	\$300	\$300	\$300	\$300	
More	(Less) Than Prior Year Program:	\$74,500	(\$225,500)	\$0	\$0	\$0	\$0	\$0	\$300	Multi-Yr

Capital Budget and Program

H539600 Trans Facility Planning

Class: Roads & Bridges

FY2021 Council Approved

Project Status

- 1. Current Status Of This Project: Active
- 2. Action Taken In Current Fiscal Year: Multi-Year
- 3. Action Required To Complete This Project: Multi-Year

Change from Prior Year

- 1. Change in Name or Description: None
- 2. Change in Total Project Cost: Added FY26 funding.
- 3. Change in Scope None
- 4. Change in Timing: None

Estimated Operating Budget Impact: None

Initial Total Project Cost Estimate

FY 2010	\$1,200,000		Expended	Encumbered	Total
		April 1, 2019	\$759,951	\$55,022	\$814,973
		April 1, 2020	\$677,102	\$70,397	\$747,498

Prior Year	- "		Prior	Budget		Beyond				
Project Total	Funding	Project Total	Approval	FY2021	FY2022	FY2023	FY2024	FY2025	FY2026	6 Years
\$2,676,748	General Fund PayGo	\$2,526,248	\$951,248	\$75,000	\$300	\$300	\$300	\$300	\$300	
\$225,000	Other Fed Grants	\$370,000	\$225,000	\$145,000	\$0	\$0	\$0	\$0	\$0	
	Other State Grants	\$80,000	\$0	\$80,000	\$0	\$0	\$0	\$0	\$0	
\$2,901,748	Total	\$2,976,248	\$1,176,248	\$300,000	\$300	\$300	\$300	\$300	\$300	
More	e (Less) Than Prior Year Program:	\$74,500	(\$225,500)	\$0	\$0	\$0	\$0	\$0	\$300	Multi-Yr

Capital Budget and Program

H546000 Wayson Rd/Davidsonville

Class: Roads & Bridges

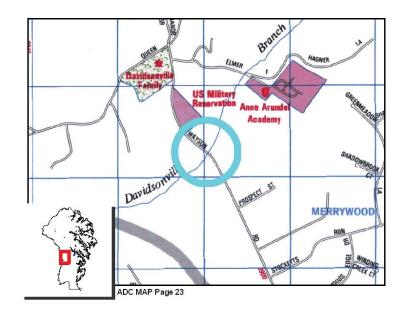
FY2021 Council Approved

Description

This project will reconstruct the existing bridge on Wayson Road over Davidsonville Branch to correct existing deficiencies, structurally deficient substructure, and substandard bridge deck geometry.

Benefit

Improved roadway safety.



Prior Year			Prior	Budget		Beyond				
Project Total	Phase	Project Total	Approval	FY2021	FY2022	FY2023	FY2024	FY2025	FY2026	6 Years
\$449,000	Plans and Engineering	\$473,000	\$449,000	\$24,000	\$0	\$0	\$0	\$0	\$0	\$0
\$41,000	Land	\$15,000	\$41,000	(\$26,000)	\$0	\$0	\$0	\$0	\$0	\$0
\$1,659,000	Construction	\$1,420,000	\$1,659,000	(\$239,000)	\$0	\$0	\$0	\$0	\$0	\$0
\$89,000	Overhead	\$76,000	\$89,000	(\$13,000)	\$0	\$0	\$0	\$0	\$0	\$0
\$2,238,000	Total	\$1,984,000	\$2,238,000	(\$254,000)	\$0	\$0	\$0	\$0	\$0	\$0
More	(Less) Than Prior Year Program:	(\$254,000)	\$0	(\$254,000)	\$0	\$0	\$0	\$0	\$0	\$0

Capital Budget and Program

H546000 Wayson Rd/Davidsonville

Class: Roads & Bridges

FY2021 Council Approved

Project Status

- 1. Current Status Of This Project: Active
- 2. Action Taken In Current Fiscal Year: Construction, Performance
- 3. Action Required To Complete This Project: Performance

Change from Prior Year

- 1. Change in Name or Description: None
- 2. Change in Total Project Cost: None
- 3. Change in Scope None
- 4. Change in Timing: None

Estimated Operating Budget Impact: Potential savings/cost avoidance

Initial Total Project Cost Estimate

FY 2010	\$1,129,000		Expended	Encumbered	Total
		April 1, 2019	\$501,825	\$1,322,979	\$1,824,804
		April 1, 2020	\$1,786,736	\$138,477	\$1,925,213

Prior Year		Project Total	Prior Approval	Budget	Capital Program (\$000)					
Project Total	Funding			FY2021	FY2022	FY2023	FY2024	FY2025	FY2026	6 Years
\$2,238,000	General County Bonds	\$1,984,000	\$2,238,000	(\$254,000)	\$0	\$0	\$0	\$0	\$0	\$0
\$2,238,000	Total	\$1,984,000	\$2,238,000	(\$254,000)	\$0	\$0	\$0	\$0	\$0	\$0
More	(Less) Than Prior Year Program:	(\$254,000)	\$0	(\$254,000)	\$0	\$0	\$0	\$0	\$0	\$0

Capital Budget and Program

H561000 O'Connor Rd / Deep Run

Class: Roads & Bridges

FY2021 Council Approved

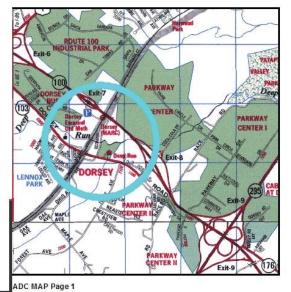
Description

This project will reconstruct the existing bridge along O'Connor Road over Deep Run to correct the deficient substructure and obsolete deck geometry.

This project is eligible for 80% construction cost funding through the Federal Highway Bridge Program (HBP).

Benefit

Replacement of County infrastructure to extend useful life and improve roadway safety.



Prior Year			Prior	Budget	Capital Program (\$000)					Beyond
Project Total	Phase	Project Total	Approval	FY2021	FY2022	FY2023	FY2024	FY2025	FY2026	6 Years
\$210,000	Plans and Engineering	\$278,000	\$210,000	\$68,000	\$0	\$0	\$0	\$0	\$0	\$0
\$46,000	Land	\$258,000	\$46,000	\$212,000	\$0	\$0	\$0	\$0	\$0	\$0
\$1,037,000	Construction	\$0	\$0	\$0	\$0	\$0	\$0	\$0	\$0	\$0
\$86,000	Overhead	\$23,000	\$13,000	\$10,000	\$0	\$0	\$0	\$0	\$0	\$0
\$1,379,000	Total	\$559,000	\$269,000	\$290,000	\$0	\$0	\$0	\$0	\$0	\$0
More	(Less) Than Prior Year Program:	(\$820,000)	\$0	(\$820,000)	\$0	\$0	\$0	\$0	\$0	\$0

Capital Budget and Program

H561000 O'Connor Rd / Deep Run

Class: Roads & Bridges

FY2021 Council Approved

Project Status

- 1. Current Status Of This Project: Active
- 2. Action Taken In Current Fiscal Year: Planning, Design
- 3. Action Required To Complete This Project: Design, ROW, Construction, Performance

Change from Prior Year

- 1. Change in Name or Description: None
- 2. Change in Total Project Cost: Increase based on most current cost estimates and fiscal analysis.
- 3. Change in Scope None
- 4. Change in Timing: None

Estimated Operating Budget Impact: Potential savings/cost avoidance

Initial Total Project Cost Estimate

FY 2014	\$1,228,000		Expended	Encumbered	Total
		April 1, 2019	\$51,451	\$7,250	\$58,701
		April 1, 2020	\$74,422	\$10,972	\$85,394

Prior Year			Prior	Budget		Beyond				
Project Total	Funding	Project Total	Approval	FY2021	FY2022	FY2023	FY2024	FY2025	FY2026	6 Years
\$408,000	General County Bonds	\$559,000	\$269,000	\$290,000	\$0	\$0	\$0	\$0	\$0	\$0
\$661,000	Fed Bridge Repair Prgm	\$0	\$0	\$0	\$0	\$0	\$0	\$0	\$0	\$0
\$310,000	Miscellaneous	\$0	\$0	\$0	\$0	\$0	\$0	\$0	\$0	\$0
\$1,379,000	Total	\$559,000	\$269,000	\$290,000	\$0	\$0	\$0	\$0	\$0	\$0
More	e (Less) Than Prior Year Program:	(\$820,000)	\$0	(\$820,000)	\$0	\$0	\$0	\$0	\$0	\$0

Capital Budget and Program

H561100 Polling House/Rock Branch

Class: Roads & Bridges

FY2021 Council Approved

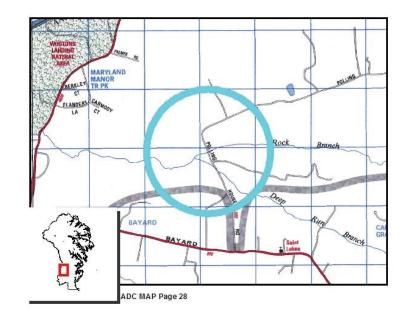
Description

This project will replace the existing bridge along Polling House Road over Rock Branch to correct the deteriorated structure and obsolete deck geometry.

The project is eligible for up to 80% construction cost funding through the Federal Highway Bridge Program (HBP).

Benefit

Replacement of County infrastructure to extend useful life and improve roadway safety.



Prior Year			Prior	Budget		Beyond				
Project Total	Phase	Project Total	Approval	FY2021	FY2022	FY2023	FY2024	FY2025	FY2026	6 Years
\$43,000	Plans and Engineering	\$125,000	\$43,000	\$82,000	\$0	\$0	\$0	\$0	\$0	\$0
\$0	Land	\$50,000	\$0	\$50,000	\$0	\$0	\$0	\$0	\$0	\$0
\$1,100,000	Construction	\$0	\$0	\$0	\$0	\$0	\$0	\$0	\$0	\$0
\$80,000	Overhead	\$8,000	\$3,000	\$5,000	\$0	\$0	\$0	\$0	\$0	\$0
\$1,223,000	Total	\$183,000	\$46,000	\$137,000	\$0	\$0	\$0	\$0	\$0	\$0
More	(Less) Than Prior Year Program:	(\$1,040,000)	\$0	\$73,000	(\$1,113)	\$0	\$0	\$0	\$0	\$0

Capital Budget and Program

Polling House/Rock Branch H561100

Class: Roads & Bridges

FY2021

Council Approved

Project Status

- 1. Current Status Of This Project: Active
- 2. Action Taken In Current Fiscal Year: Planning, Design
- 3. Action Required To Complete This Project: Design, ROW, Construction, Performance

Change from Prior Year

1. Change in Name or Description: None

Total

- 2. Change in Total Project Cost: Increase based on most current cost estimates and fiscal analysis.
- 3. Change in Scope None
- 4. Change in Timing: None

Estimated Operating Budget Impact: Potential savings/cost avoidance

\$1,223,000

Initial Total Project Cost Estimate

FY 2014

Financial Activity

Encumbered

		April 1, 2019		\$0 \$	0	\$0				
		Ap	oril 1, 2020	\$0 \$	0	\$0				
Prior Year Project Total	Funding	Project Total	Prior Approval	Budget FY2021	FY2022	Capit	tal Program (FY2024	(\$000) FY2025	FY2026	Beyond 6 Years
\$390,000	General County Bonds	\$183,000	\$46,000	\$137,000	\$0	\$0	\$0	\$0	\$0	\$0
\$833,000	Fed Bridge Repair Prgm	\$0	\$0	\$0	\$0	\$0	\$0	\$0	\$0	\$0
\$1,223,000	Total	\$183,000	\$46,000	\$137,000	\$0	\$0	\$0	\$0	\$0	\$0
More	(Less) Than Prior Year Program:	(\$1,040,000)	\$0	\$73,000	(\$1,113)	\$0	\$0	\$0	\$0	\$0

Expended

Capital Budget and Program

H561200 Riva Bridge Pile Repairs

Class: Roads & Bridges

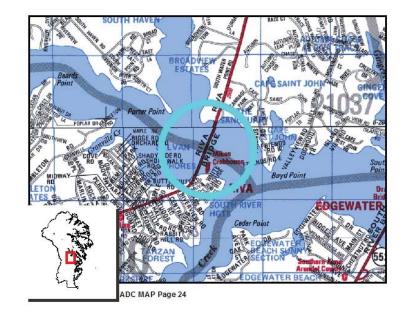
FY2021 Council Approved

Description

This project will perform repairs and rehabilitation to the pile foundations of the bridge along Riva Road crossing the South River.

Benefit

Rehabilitation of County infrastructure to extend useful life.



Prior Year			Prior	9			Capital Program (\$000)					
Project Total	Phase	Project Total	Approval	FY2021	FY2022	FY2023	FY2024	FY2025	FY2026	6 Years		
\$247,000	Plans and Engineering	\$247,000	\$247,000	\$0	\$0	\$0	\$0	\$0	\$0	\$0		
\$1,324,000	Construction	\$1,324,000	\$1,324,000	\$0	\$0	\$0	\$0	\$0	\$0	\$0		
\$110,000	Overhead	\$94,000	\$110,000	(\$16,000)	\$0	\$0	\$0	\$0	\$0	\$0		
\$1,681,000	Total	\$1,665,000	\$1,681,000	(\$16,000)	\$0	\$0	\$0	\$0	\$0	\$0		
More	(Less) Than Prior Year Program:	(\$16,000)	\$0	(\$16,000)	\$0	\$0	\$0	\$0	\$0	\$0		

Capital Budget and Program

H561200 Riva Bridge Pile Repairs Class: Roads & Bridges FY2021 Council Approved

Project Status

- 1. Current Status Of This Project: Complete
- 2. Action Taken In Current Fiscal Year: None
- 3. Action Required To Complete This Project: None

Change from Prior Year

- 1. Change in Name or Description: None
- 2. Change in Total Project Cost: Decreased based on actual costs and fiscal analysis.
- 3. Change in Scope None
- 4. Change in Timing: None

Estimated Operating Budget Impact: Indeterminate

Initial Total Project Cost Estimate

FY 2014 \$1,681,000

Financial Activity

Expended Encumbered Total

April 1, 2019 \$1,662,430 \$9,448 \$1,671,878

April 1, 2020 \$1,664,566

Prior Year			Prior Budget	Budget	Capital Program (\$000)					
Project Total	Funding	Project Total	Approval	FY2021	FY2022	FY2023	FY2024	FY2025	FY2026	6 Years
\$1,681,000	General County Bonds	\$1,665,000	\$1,681,000	(\$16,000)	\$0	\$0	\$0	\$0	\$0	\$0
\$1,681,000	Total	\$1,665,000	\$1,681,000	(\$16,000)	\$0	\$0	\$0	\$0	\$0	\$0
More	(Less) Than Prior Year Program:	(\$16,000)	\$0	(\$16,000)	\$0	\$0	\$0	\$0	\$0	\$0

Capital Budget and Program

H563700 Ped Improvement - SHA

Class: Roads & Bridges

FY2021 Council Approved

Description

This project is to cover the County's share of costs for the State Highway Administration (SHA) to construct new sidewalk and reconstruct existing sidewalks along State Highways. This project would also fund the County's participation in Public Outreach in support of the SHA and acquisition of Rights of Way necessary for construction outside of existing SHA Right of Way.

acquisition of Rights of Way necessary for construction outside of existing SHA Right of Way.

Location

Sidewalk Projects are identified in the County's Priority Letters to the Maryland Department of

Transportation (MDOT) and are located within the State Priority Funding Area. Sidewalks to be constructed shall be funded equally between State and the County, except under special circumstances, which the State will fund up to 100% of the costs.

Countywide

Benefit

Service Expansion and Improved Efficiency. Upgrade existing pedestrian facilities to provide accessibility to pedestrian generators such as transit, government and public facilities; removing significant impediments to pedestrian access, filling in gaps in the existing sidewalk network; and eliminating public safety risks.

Amendment History

County Council reduced \$245k via AMD #144 to Bill 29-19.

Prior Year			Prior			Capital Program (\$000)					
Project Total	Phase	Project Total	Approval	FY2021	FY2022	FY2023	FY2024	FY2025	FY2026	6 Years	
(\$550)	Plans and Engineering	(\$550)	(\$550)	\$0	\$0	\$0	\$0	\$0	\$0		
\$230,000	Land	\$253,000	\$115,000	\$23,000	\$23	\$23	\$23	\$23	\$23		
\$19,995	Overhead	\$15,995	\$9,995	\$1,000	\$1	\$1	\$1	\$1	\$1		
\$2,255,000	Other	\$3,986,000	\$1,130,000	\$476,000	\$476	\$476	\$476	\$476	\$476		
\$2,504,445	Total	\$4,254,445	\$1,254,445	\$500,000	\$500	\$500	\$500	\$500	\$500		
More	(Less) Than Prior Year Program:	\$1,750,000	\$0	\$250,000	\$250	\$250	\$250	\$250	\$500	Multi-Yr	

Capital Budget and Program

Ped Improvement - SHA Class: Roads & Bridges FY2021 **Council Approved** H563700

Project Status

- 1. Current Status Of This Project: Active
- 2. Action Taken In Current Fiscal Year: Multi-Year
- 3. Action Required To Complete This Project: Multi-Year

Change from Prior Year

- 1. Change in Name or Description: None
- 2. Change in Total Project Cost: Increase based on most current cost estimates and fiscal analysis. Added FY26 funding.
- 3. Change in Scope None
- 4. Change in Timing: None

Estimated Operating Budget Impact: Indeterminate

Initial Total Project Cost Estimate

FY 2015

\$1,500,000

	Expended	Encumbered	Total
April 1, 2019	\$431,857	\$0	\$431,857
April 1, 2020	\$444,501	\$399,151	\$843,652

Prior Year			Prior	Prior Budget		Capital Program (\$000)					
Project Total	Funding	Project Total	Approval	FY2021	FY2022	FY2023	FY2024	FY2025	FY2026	6 Years	
\$2,504,445	General County Bonds	\$4,254,445	\$1,254,445	\$500,000	\$500	\$500	\$500	\$500	\$500		
\$2,504,445	Total	\$4,254,445	\$1,254,445	\$500,000	\$500	\$500	\$500	\$500	\$500		
More	(Less) Than Prior Year Program:	\$1,750,000	\$0	\$250,000	\$250	\$250	\$250	\$250	\$500	Multi-Yr	

H563900 AACC B&A Connector

Class: Roads & Bridges

FY2021 Council Approved

Description

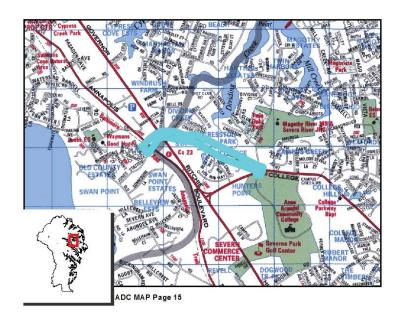
This project includes design, right-of-way acquisition and construction of a hiker / biker trail along Jones Station Road from the Anne Arundel Community College west entrance on College Parkway to the B&A Trail. A location study for a grade separated trail connection between College Parkway across MD 2 (Ritchie Highway) to the B&A Trail will also be performed.

Benefit

Improved Efficiency and Service Expansion. To provide safe and efficient trail connection between College Parkway and one of the most important non-vehicular and recreational assets in the County, the B&A Trail.

Amendment History

County Council removed \$150k in FY17 and \$2,860,000 in FY18 via AMD #166 to Bill 29-15.



Prior Year			Prior	Budget			Beyond			
Project Total	Phase	Project Total	Approval	FY2021	FY2022	FY2023	FY2024	FY2025	FY2026	6 Years
\$385,922	Plans and Engineering	\$387,922	\$385,922	\$2,000	\$0	\$0	\$0	\$0	\$0	\$0
\$24,000	Land	\$19,000	\$24,000	(\$5,000)	\$0	\$0	\$0	\$0	\$0	\$0
\$628,500	Construction	\$683,500	\$628,500	\$55,000	\$0	\$0	\$0	\$0	\$0	\$0
\$52,170	Overhead	\$42,170	\$52,170	(\$10,000)	\$0	\$0	\$0	\$0	\$0	\$0
\$1,090,592	Total	\$1,132,592	\$1,090,592	\$42,000	\$0	\$0	\$0	\$0	\$0	\$0
More	(Less) Than Prior Year Program:	\$42,000	\$0	\$42,000	\$0	\$0	\$0	\$0	\$0	\$0

Capital Budget and Program

H563900 AACC B&A Connector Class: Roads & Bridges FY2021 Council Approved

Project Status

- 1. Current Status Of This Project: Active
- 2. Action Taken In Current Fiscal Year: Design, ROW, Construction
- 3. Action Required To Complete This Project: Construction, Performance

Change from Prior Year

- 1. Change in Name or Description: None
- 2. Change in Total Project Cost: None
- 3. Change in Scope None
- 4. Change in Timing: None

Estimated Operating Budget Impact: Indeterminate

Initial Total Project Cost Estimate

FY 2015	\$526,000		Expended	Encumbered	Total
		April 1, 2019	\$359,759	\$159,963	\$519,722
		April 1, 2020	\$647,905	\$369,574	\$1,017,479

Prior Year			Prior	3		Capital Program (\$000)					
Project Total	Funding	Project Total	Approval	FY2021	FY2022	FY2023	FY2024	FY2025	FY2026	6 Years	
\$862,592	General County Bonds	\$904,592	\$862,592	\$42,000	\$0	\$0	\$0	\$0	\$0	\$0	
\$228,000	Other State Grants	\$228,000	\$228,000	\$0	\$0	\$0	\$0	\$0	\$0	\$0	
\$1,090,592	Total	\$1,132,592	\$1,090,592	\$42,000	\$0	\$0	\$0	\$0	\$0	\$0	
More	(Less) Than Prior Year Program:	\$42,000	\$0	\$42,000	\$0	\$0	\$0	\$0	\$0	\$0	

H564000 Severn-Harman Ped Net

Class: Roads & Bridges

FY2021 Council Approved

Description

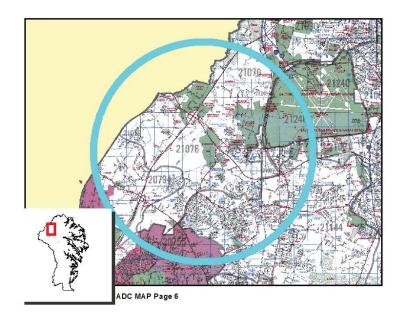
This project will fund design, right-of-way acquisition and construction of pedestrian, bicycle, and transit facility improvements, creating a network as recommended in the Pedestrian and Bicycle Master Plan Update (2013) and Transit Development Plan connecting communities with public and major privately owned facilities and activity centers.

Improvements include projects identified in the Master Plans and will provide sidewalks at missing segments, new sidewalk segments, crosswalks, pedestrian signals, and multipurpose trail segments creating a network supporting walking, biking, and transit needs of communities near Arundel Mills - MarylandLive!. Projects are consistent with recommendations in the adopted Small Area Plans, the prior Anne Arundel County Pedestrian and Bicycle Master Plan (2003), and the Transit Development Plan.

Legislation established funding to reduce impacts on neighboring communities of MarylandLive!.

Benefit

Service Expansion and Improved Efficiency. Provide network of pedestrian and bicycle facilities to safely and efficiently enhance accessibility to communities within a thee mile radius of Arundel Mills - MarylandLive!.



Prior Year		Project Total	Prior	Budget		Capit	al Program	(\$000)		Beyond
Project Total	Phase		Approval	FY2021	FY2022	FY2023	FY2024	FY2025	FY2026	6 Years
\$567,114	Plans and Engineering	\$472,930	\$472,930	\$0	\$0	\$0	\$0	\$0	\$0	
\$5,000	Land	\$5,000	\$5,000	\$0	\$0	\$0	\$0	\$0	\$0	
\$5,479,543	Construction	\$16,999,543	\$5,479,543	\$0	\$5,760	\$5,760	\$0	\$0	\$0	
\$334,729	Overhead	\$810,851	\$330,851	\$0	\$240	\$240	\$0	\$0	\$0	
(\$66,976)	Other	\$2,933,024	(\$66,976)	\$0	\$0	\$0	\$1,000	\$1,000	\$1,000	
\$6,319,410	Total	\$21,221,348	\$6,221,348	\$0	\$6,000	\$6,000	\$1,000	\$1,000	\$1,000	
More	(Less) Than Prior Year Program:	\$14,901,938	(\$98,062)	\$0	\$6,000	\$6,000	\$1,000	\$1,000	\$1,000	Multi-Yr

Capital Budget and Program

Council Approved Class: Roads & Bridges FY2021 H564000 Severn-Harman Ped Net

Project Status

- 1. Current Status Of This Project: Active
- 2. Action Taken In Current Fiscal Year: Multi-Year
- 3. Action Required To Complete This Project: Multi-Year

Change from Prior Year

- 1. Change in Name or Description: None
- 2. Change in Total Project Cost: Restored program year funding. Increase based on most current cost estimates.
- 3. Change in Scope None
- 4. Change in Timing: None

Estimated Operating Budget Impact: Indeterminate

Initial Total Project Cost Estimate

FY 2015

\$3,100,000

April 1, 2019 April 1, 2020 Expended \$421,098 \$422,970

\$795,462

Encumbered

\$1,216,560

Financial Activity

\$915,950

\$1,338,920

Total

Prior Year			Prior	Budget		Beyond				
Project Total	Funding	Project Total	Approval	FY2021	FY2022	FY2023	FY2024	FY2025	FY2026	6 Years
\$6,319,410	Video Lottery Impact Aid	\$21,221,348	\$6,221,348	\$0	\$6,000	\$6,000	\$1,000	\$1,000	\$1,000	
\$6,319,410	Total	\$21,221,348	\$6,221,348	\$0	\$6,000	\$6,000	\$1,000	\$1,000	\$1,000	
More	(Less) Than Prior Year Program:	\$14,901,938	(\$98,062)	\$0	\$6,000	\$6,000	\$1,000	\$1,000	\$1,000	Multi-Yr

Capital Budget and Program

H564100 Arundel Mills LDC Roads

Class: Roads & Bridges

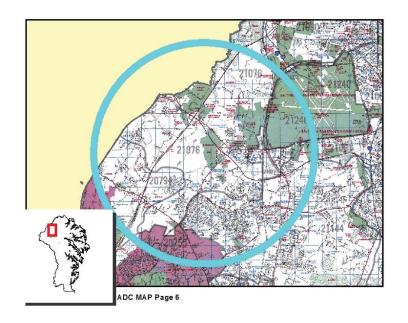
FY2021 Council Approved

Description

The project funds all aspects of road and pedestrian rehabilitation, and safety improvements as identified by the Anne Arundel County Arundel Mills - MarylandLive! Local Development Council for the purpose of improving motorist and pedestrian facilities for communities near Arundel Mills - MarylandLive!.

Benefit

Improved Efficiency to reduce impacts to neighboring communities within a three mile radius of Arundel Mills - MarylandLive!; Rehabilitation/Replacement and Corrective Maintenance to extend the useful life of County infrastructure.



Prior Year			Prior			Capital Program (\$000)					
Project Total	Phase	Project Total	Approval	FY2021	FY2022	FY2023	FY2024	FY2025	FY2026	6 Years	
\$950,000	Plans and Engineering	\$1,025,000	\$575,000	\$75,000	\$75	\$75	\$75	\$75	\$75		
\$15,000	Land	\$16,000	\$10,000	\$1,000	\$1	\$1	\$1	\$1	\$1		
\$3,154,846	Construction	\$3,056,374	\$626,374	\$405,000	\$405	\$405	\$405	\$405	\$405		
\$314,967	Overhead	\$245,153	\$131,153	\$19,000	\$19	\$19	\$19	\$19	\$19		
\$4,434,814	Total	\$4,342,527	\$1,342,527	\$500,000	\$500	\$500	\$500	\$500	\$500		
More	(Less) Than Prior Year Program:	(\$92,286)	(\$592,286)	\$0	\$0	\$0	\$0	\$0	\$500	Multi-Yr	

Capital Budget and Program

H564100 Arundel Mills LDC Roads Class: Roads & Bridges FY2021 Council Approved

Project Status

- 1. Current Status Of This Project: Active
- 2. Action Taken In Current Fiscal Year: Multi-Year
- 3. Action Required To Complete This Project: Multi-Year

Change from Prior Year

- 1. Change in Name or Description: None
- 2. Change in Total Project Cost: Added FY26 funding.
- 3. Change in Scope None
- 4. Change in Timing: None

Estimated Operating Budget Impact: Indeterminate

Initial Total Project Cost Estimate

FY 2015	\$3,900,000		Expended	Encumbered	Total
		April 1, 2019	\$592,286	\$321,528	\$913,814
		April 1, 2020	\$213,148	\$683,761	\$896,909

Prior Year			Prior	Budget		Beyond				
Project Total	Funding	Project Total	Approval	FY2021	FY2022	FY2023	FY2024	FY2025	FY2026	6 Years
\$4,434,814	Video Lottery Impact Aid	\$4,342,527	\$1,342,527	\$500,000	\$500	\$500	\$500	\$500	\$500	
\$4,434,814	Total	\$4,342,527	\$1,342,527	\$500,000	\$500	\$500	\$500	\$500	\$500	
More	(Less) Than Prior Year Program:	(\$92,286)	(\$592,286)	\$0	\$0	\$0	\$0	\$0	\$500	Multi-Yr

Capital Budget and Program

H566600 ADA ROW Compliance

Class: Roads & Bridges

FY2021 Council Approved

Description

Funds are requested for the rehabilitation of sidewalks, curb ramps, and accessible pedestrian signals within the public right of way, including ancillary work such as system-wide evaluations, to ensure compliance with Federal Americans with Disabilities Act (ADA) and Section 504 of the Rehabilitation Act of 1973.

Location

Countywide

Benefit

Federal and State Regulatory Compliance and corrective maintenance of County infrastructure to ensure Americans with Disability Act compliance.

Prior Year			Prior	Budget		Beyond				
Project Total	Phase	Project Total	Approval	FY2021	FY2022	FY2023	FY2024	FY2025	FY2026	6 Years
\$380,000	Plans and Engineering	\$380,000	\$380,000	\$0	\$0	\$0	\$0	\$0	\$0	
\$6,760,750	Construction	\$7,297,993	\$1,525,993	\$962,000	\$962	\$962	\$962	\$962	\$962	
\$364,673	Overhead	\$334,822	\$106,822	\$38,000	\$38	\$38	\$38	\$38	\$38	
\$7,505,423	Total	\$8,012,815	\$2,012,815	\$1,000,000	\$1,000	\$1,000	\$1,000	\$1,000	\$1,000	
More	(Less) Than Prior Year Program:	\$507,392	(\$492,608)	\$0	\$0	\$0	\$0	\$0	\$1,000	Multi-Yr

Capital Budget and Program

H566600 ADA ROW Compliance

Class: Roads & Bridges

FY2021 Council Approved

Project Status

- 1. Current Status Of This Project: Active
- 2. Action Taken In Current Fiscal Year: Multi-Year
- 3. Action Required To Complete This Project: Multi-Year

Change from Prior Year

- 1. Change in Name or Description: None
- 2. Change in Total Project Cost: Added FY26 funding.
- 3. Change in Scope None
- 4. Change in Timing: None

Estimated Operating Budget Impact: Indeterminate

Initial Total Project Cost Estimate

FY 2016	\$400,000		Expended	Encumbered	Total
		April 1, 2019	\$866,061	\$604,791	\$1,470,853
		April 1, 2020	\$1,080,694	\$579,653	\$1,660,347

Prior Year			Prior	Budget		Beyond				
Project Total	Funding	Project Total	Approval	FY2021	FY2022	FY2023	FY2024	FY2025	FY2026	6 Years
\$7,405,423	General County Bonds	\$8,012,815	\$2,012,815	\$1,000,000	\$1,000	\$1,000	\$1,000	\$1,000	\$1,000	
\$100,000	General Fund PayGo	\$0	\$0	\$0	\$0	\$0	\$0	\$0	\$0	
\$7,505,423	Total	\$8,012,815	\$2,012,815	\$1,000,000	\$1,000	\$1,000	\$1,000	\$1,000	\$1,000	
More	(Less) Than Prior Year Program:	\$507,392	(\$492,608)	\$0	\$0	\$0	\$0	\$0	\$1,000	Multi-Yr

Capital Budget and Program

H566700 Hanover Road Corridor Imprv

Class: Roads & Bridges

FY2021 Council Approved

Description

This project is to provide design and rights of way acquisition of a section of Hanover Road on a new alignment from west of Ridge Road to New Ridge Road in Hanover.

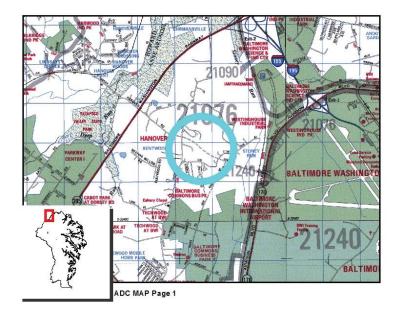
This project is 100% impact fee eligible in District 1.

Benefit

Improved efficiency of traffic operations and service expansion to provide added capacity.

Amendment History

County Council removed \$30k via AMD #65 to Bill 29-15. County Council removed \$200k in FY18 and \$100k in FY20 via AMD #97 to Bill 29-15.



Prior Year			Prior	Budget		Capital Program (\$000)					
Project Total	Phase	Project Total	Approval	FY2021	FY2022	FY2023	FY2024	FY2025	FY2026	6 Years	
\$1,119,000	Plans and Engineering	\$1,139,000	\$1,119,000	\$20,000	\$0	\$0	\$0	\$0	\$0	\$0	
\$4,760,000	Land	\$10,600,000	\$4,760,000	\$5,840,000	\$0	\$0	\$0	\$0	\$0	\$0	
\$0	Construction	\$0	\$0	\$0	\$0	\$0	\$0	\$0	\$0	\$0	
\$301,000	Overhead	\$469,000	\$301,000	\$168,000	\$0	\$0	\$0	\$0	\$0	\$0	
\$6,180,000	Total	\$12,208,000	\$6,180,000	\$6,028,000	\$0	\$0	\$0	\$0	\$0	\$0	
More	(Less) Than Prior Year Program:	\$6,028,000	\$0	\$6,028,000	\$0	\$0	\$0	\$0	\$0	\$0	

Capital Budget and Program

H566700 Hanover Road Corridor Imprv Class: Roads & Bridges FY2021 Council Approved

Project Status

- 1. Current Status Of This Project: Active
- 2. Action Taken In Current Fiscal Year: Design
- 3. Action Required To Complete This Project: Design, ROW

Change from Prior Year

- 1. Change in Name or Description: Remove: "and construction"; Add: "from west of".
- 2. Change in Total Project Cost: Increase based on most recent cost estimates and fiscal analysis.
- 3. Change in Scope None
- 4. Change in Timing: None

Estimated Operating Budget Impact: Indeterminate

Initial Total Project Cost Estimate

<u>Estimate</u>

FY 2016	\$14,342,000		Expended	Encumbered	Total
		April 1, 2019	\$523,330	\$97,734	\$621,064
		April 1, 2020	\$1,229,954	\$66,271	\$1,296,226

Prior Year			Prior	Budget		Beyond				
Project Total	Funding	Project Total	Approval	FY2021	FY2022	FY2023	FY2024	FY2025	FY2026	6 Years
\$0	General County Bonds	\$0	\$0	\$0	\$0	\$0	\$0	\$0	\$0	\$0
\$6,180,000	Hwy Impact Fees Dist 1	\$12,208,000	\$6,180,000	\$6,028,000	\$0	\$0	\$0	\$0	\$0	\$0
\$6,180,000	Total	\$12,208,000	\$6,180,000	\$6,028,000	\$0	\$0	\$0	\$0	\$0	\$0
More	(Less) Than Prior Year Program:	\$6,028,000	\$0	\$6,028,000	\$0	\$0	\$0	\$0	\$0	\$0

Capital Budget and Program

H566800 McKendree Rd/Lyons Creek

Class: Roads & Bridges

FY2021 Council Approved

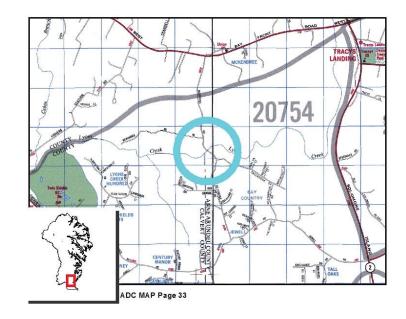
Description

This project is to remove and replace the culvert on McKendree Road over Lyons Creek to correct the structurally deficient condition of the existing multicell culvert.

This project is eligible for up to 80% construction cost funding through the Federal Highway Bridge Program (HBP).

Benefit

Replacement of County Infrastructure to extend its useful life.



Prior Year	Disease		Prior	Budget	Capital Program (\$000)					Beyond
Project Total	Phase	Project Total	Approval	FY2021	FY2022	FY2023	FY2024	FY2025	FY2026	6 Years
\$113,000	Plans and Engineering	\$273,000	\$113,000	\$160,000	\$0	\$0	\$0	\$0	\$0	\$0
\$89,000	Land	\$10,000	\$89,000	(\$79,000)	\$0	\$0	\$0	\$0	\$0	\$0
\$943,000	Construction	\$1,476,000	\$943,000	\$0	\$533	\$0	\$0	\$0	\$0	\$0
\$57,000	Overhead	\$70,000	\$57,000	\$4,000	\$9	\$0	\$0	\$0	\$0	\$0
\$1,202,000	Total	\$1,829,000	\$1,202,000	\$85,000	\$542	\$0	\$0	\$0	\$0	\$0
More	(Less) Than Prior Year Program:	\$627,000	\$0	\$85,000	\$542	\$0	\$0	\$0	\$0	\$0

Capital Budget and Program

H566800 McKendree Rd/Lyons Creek Class: Roads & Bridges FY2021 Council Approved

Project Status

- 1. Current Status Of This Project: Active
- 2. Action Taken In Current Fiscal Year: Planning, Design
- 3. Action Required To Complete This Project: Design, ROW, Construction, Performance

Change from Prior Year

- 1. Change in Name or Description: None
- 2. Change in Total Project Cost: Increase based on most current cost estimates and fiscal analysis.
- 3. Change in Scope None
- 4. Change in Timing: None

Estimated Operating Budget Impact: Potential savings/cost avoidance

Initial Total Project Cost Estimate

FY 2016	\$1,159,000		Expended	Encumbered	Total
		April 1, 2019	\$55,503	\$4,770	\$60,273
		April 1, 2020	\$87,914	\$110,250	\$198,163

Prior Year		Project Total	Prior	Budget		Beyond				
Project Total	Project Total Funding		Approval	FY2021	FY2022	FY2023	FY2024	FY2025	FY2026	6 Years
\$516,000	General County Bonds	\$1,055,000	\$516,000	\$85,000	\$454	\$0	\$0	\$0	\$0	\$0
\$686,000	Fed Bridge Repair Prgm	\$774,000	\$686,000	\$0	\$88	\$0	\$0	\$0	\$0	\$0
\$1,202,000	Total	\$1,829,000	\$1,202,000	\$85,000	\$542	\$0	\$0	\$0	\$0	\$0
More	e (Less) Than Prior Year Program:	\$627,000	\$0	\$85,000	\$542	\$0	\$0	\$0	\$0	\$0

Capital Budget and Program

H566900 Tanyard Springs Ln Ext

Class: Roads & Bridges

FY2021 Council Approved

Description

This project is to add shoulders and sidewalks along approximately 1/4 mile of Tanyard Springs Lane, and improve the intersection at Solley Road.

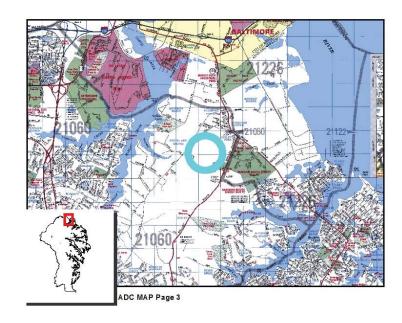
This project is 100% impact fee eligible in District 2.

Benefit

Improved efficiency of traffic operations and service expansion to provide added capacity.

Amendment History

County Council removed \$90k in FY17 and \$40k in FY18 via AMD #98 to Bill 29-15.



Prior Year			Prior	Budget		Beyond				
Project Total	Phase	Project Total	Approval	FY2021	FY2022	FY2023	FY2024	FY2025	FY2026	6 Years
\$288,000	Plans and Engineering	\$301,000	\$288,000	\$13,000	\$0	\$0	\$0	\$0	\$0	\$0
\$55,000	Land	\$0	\$55,000	(\$55,000)	\$0	\$0	\$0	\$0	\$0	\$0
\$666,000	Construction	\$1,380,000	\$666,000	\$714,000	\$0	\$0	\$0	\$0	\$0	\$0
\$54,000	Overhead	\$69,000	\$54,000	\$15,000	\$0	\$0	\$0	\$0	\$0	\$0
\$1,063,000	Total	\$1,750,000	\$1,063,000	\$687,000	\$0	\$0	\$0	\$0	\$0	\$0
More	(Less) Than Prior Year Program:	\$687,000	\$0	\$687,000	\$0	\$0	\$0	\$0	\$0	\$0

Capital Budget and Program

Tanyard Springs Ln Ext H566900

Class: Roads & Bridges

Council Approved FY2021

Project Status

- 1. Current Status Of This Project: Active
- 2. Action Taken In Current Fiscal Year: Design
- 3. Action Required To Complete This Project: Construction, Performance

Change from Prior Year

1. Change in Name or Description: None

Total

\$0

\$0

\$0

\$0

\$0

\$0

\$0

\$0

\$264,649

- 2. Change in Total Project Cost: Increase based on most current cost estimates and fiscal analysis.
- 3. Change in Scope None
- 4. Change in Timing: None

Estimated Operating Budget Impact: Less than \$100,000 per year

\$5,938,000

Initial Total Project Cost Estimate

Total

More (Less) Than Prior Year Program:

FY 2016

\$1,063,000

Financial Activity

Encumbered

\$137,359

		Ap	oril 1, 2020	\$190,143	\$286,199	\$476,3					
Prior Year	Funding	Ducient Total	Prior	Budge				al Program (•		Beyond
Project Total	Funding	Project Total	Approval	FY202	1	FY2022	FY2023	FY2024	FY2025	FY2026	6 Years
\$0	General County Bonds	\$155,000	\$0	\$155,00	00	\$0	\$0	\$0	\$0	\$0	\$0
\$1,063,000	Hwy Impact Fees Dist 2	\$1,595,000	\$1,063,000	\$532,00	00	\$0	\$0	\$0	\$0	\$0	\$0

\$687,000

\$687,000

Expended

\$127,290

April 1, 2019

\$1,063,000

\$0

\$1,750,000

\$687,000

\$0

\$0

\$0

\$0

Capital Budget and Program

H569500 Gov Bridge Over Pax River

Class: Roads & Bridges

FY2021 Council Approved

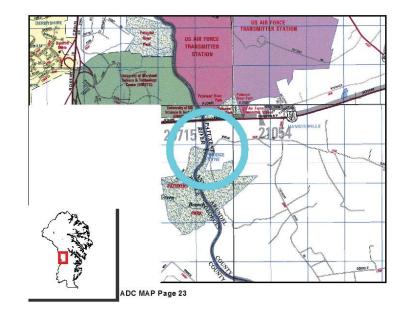
Description

This project will reimburse Prince George's County for Anne Arundel County's share of the cost to replace the bridge along Governor Bridge Road over the Patuxent River.

This project is eligible for 80% construction cost funding through the Federal Highway Bridge Program (HBP).

Benefit

Replacement of shared infrastructure and improved safety.



Prior Year	Phase		Prior	Budget	Capital Program (\$000)					
Project Total		Project Total	Approval	FY2021	FY2022	FY2023	FY2024	FY2025	FY2026	6 Years
\$946,000	Other	\$1,314,000	\$946,000	\$0	\$0	\$368	\$0	\$0	\$0	\$0
\$946,000	Total	\$1,314,000	\$946,000	\$0	\$0	\$368	\$0	\$0	\$0	\$0
More	(Less) Than Prior Year Program:	\$368,000	\$0	\$0	\$0	\$368	\$0	\$0	\$0	\$0

Capital Budget and Program

H569500 Gov Bridge Over Pax River

Class: Roads & Bridges

FY2021 Council Approved

Project Status

- 1. Current Status Of This Project: Active
- 2. Action Taken In Current Fiscal Year: Planning, Design
- 3. Action Required To Complete This Project: Design, ROW, Construction, Performance

Change from Prior Year

1. Change in Name or Description: None

Total

\$0

- 2. Change in Total Project Cost: Increase based on most recent cost estimates and fiscal analysis.
- 3. Change in Scope None
- 4. Change in Timing: None

Estimated Operating Budget Impact: Potential savings/cost avoidance

\$946,000

Initial Total Project Cost Estimate

FY 2017

Financial Activity

\$0

Encumbered

\$0

		April 1, 2020		\$0	\$0	\$0					
Prior Year			Prior	Budget		Capital Program (\$000)					
Project Total	Funding	Project Total	Approval	FY2021	FY2022	FY2023	FY2024	FY2025	FY2026	6 Years	
\$946,000	General County Bonds	\$1,314,000	\$946,000	\$0	\$0	\$368	\$0	\$0	\$0	\$0	
\$946,000	Total	\$1,314,000	\$946,000	\$0	\$0	\$368	\$0	\$0	\$0	\$0	
More	(Less) Than Prior Year Program:	\$368,000	\$0	\$0	\$0	\$368	\$0	\$0	\$0	\$0	

Expended

April 1, 2019

Capital Budget and Program

H569600 Monterey Ave Sidewalk Improv

Class: Roads & Bridges

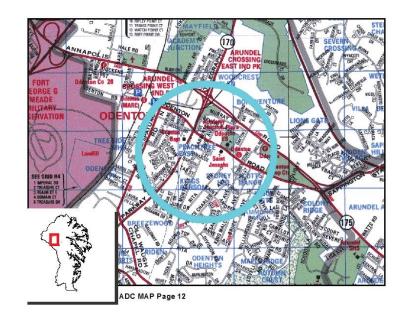
FY2021 Council Approved

Description

This project will provide sidewalk, curb and gutter, storm drain, and roadway improvements along Monterey Avenue between Odenton Road and June Drive.

Benefit

Improve vehicular and pedestrian safety. Primary community walking route to Odenton Elementary School.



Prior Year		Prior				Capital Program (\$000)				
Project Total	Phase	Project Total	Approval	FY2021	FY2022	FY2023	FY2024	FY2025	FY2026	6 Years
\$183,000	Plans and Engineering	\$441,000	\$183,000	\$258,000	\$0	\$0	\$0	\$0	\$0	\$0
\$5,000	Land	\$119,000	\$5,000	\$114,000	\$0	\$0	\$0	\$0	\$0	\$0
\$1,029,000	Construction	\$2,844,000	\$1,029,000	\$0	\$1,815	\$0	\$0	\$0	\$0	\$0
\$85,000	Overhead	\$136,000	\$85,000	\$0	\$51	\$0	\$0	\$0	\$0	\$0
\$1,302,000	Total	\$3,540,000	\$1,302,000	\$372,000	\$1,866	\$0	\$0	\$0	\$0	\$0
More	(Less) Than Prior Year Program:	\$2,238,000	\$0	\$372,000	\$1,866	\$0	\$0	\$0	\$0	\$0

Capital Budget and Program

H569600 Monterey Ave Sidewalk Improv Class: Roads & Bridges FY2021 Council Approved

Project Status

- 1. Current Status Of This Project: Active
- 2. Action Taken In Current Fiscal Year: Planning, Design
- 3. Action Required To Complete This Project: Design, ROW, Construction, Performance

Change from Prior Year

- 1. Change in Name or Description: None
- 2. Change in Total Project Cost: Increase based on most current cost estimates and fiscal analysis.
- 3. Change in Scope None
- 4. Change in Timing: None

Estimated Operating Budget Impact: Less than \$100,000 per year

Initial Total Project Cost Estimate

FY 2017	\$1,302,000		Expended	Encumbered	Total	
		April 1, 2019	\$85,735	\$134,626	\$220,361	
		April 1, 2020	\$165,603	\$240,114	\$405,717	
Voar		Prior	Ru	daet		C

Prior Year			Prior	Budget		Capital Program (\$000)					
Project Total	Funding	Project Total	Approval	FY2021	FY2022	FY2023	FY2024	FY2025	FY2026	6 Years	
\$1,302,000	General County Bonds	\$172,000	\$172,000	\$0	\$0	\$0	\$0	\$0	\$0	\$0	
	Other Funding Sources	\$3,368,000	\$1,130,000	\$372,000	\$1,866	\$0	\$0	\$0	\$0	\$0	
\$1,302,000	Total	\$3,540,000	\$1,302,000	\$372,000	\$1,866	\$0	\$0	\$0	\$0	\$0	
More	e (Less) Than Prior Year Program:	\$2,238,000	\$0	\$372,000	\$1,866	\$0	\$0	\$0	\$0	\$0	

Capital Budget and Program

H573100 Race Road - Jessup Village

Class: Roads & Bridges

FY2021 Council Approved

Description

This project will design, acquire rights of way, and construct improvements along MD 175 (Annapolis Road), Redbud Avenue, Champion Forest Avenue, Chestnut Avenue, Race Road, and National Business Parkway providing improved vehicular, bicycle, and pedestrian access to the new Jessup Elementary School and the corridor.

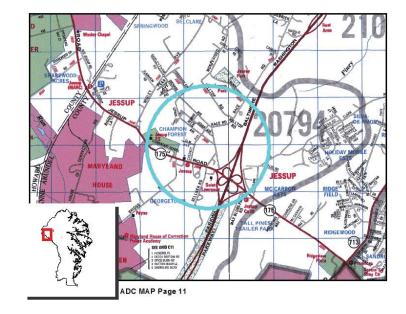
This project is 100% Impact Fee eligible in Transportation Districts 6 and 4.

Benefit

Improve vehicular, bicycle, and pedestrian safety, accessibility and mobility in the area.

Amendment History

CC removed \$500k via AMD #21 to Bill 36-17.



Prior Year			Prior	3			Capital Program (\$000)					
Project Total	Phase	Project Total	Approval	FY2021	FY2022	FY2023	FY2024	FY2025	FY2026	6 Years		
\$2,342,000	Plans and Engineering	\$2,342,000	\$2,342,000	\$0	\$0	\$0	\$0	\$0	\$0	\$0		
\$5,946,000	Land	\$5,946,000	\$5,946,000	\$0	\$0	\$0	\$0	\$0	\$0	\$0		
\$9,850,000	Construction	\$9,850,000	\$5,688,000	\$0	\$4,162	\$0	\$0	\$0	\$0	\$0		
\$932,000	Overhead	\$932,000	\$724,000	\$0	\$208	\$0	\$0	\$0	\$0	\$0		
\$0	Other	\$0	\$0	\$0	\$0	\$0	\$0	\$0	\$0	\$0		
\$19,070,000	Total	\$19,070,000	\$14,700,000	\$0	\$4,370	\$0	\$0	\$0	\$0	\$0		
More	(Less) Than Prior Year Program:	\$0	\$0	(\$4,370,000)	\$4,370	\$0	\$0	\$0	\$0	\$0		

Capital Budget and Program

H573100 Race Road - Jessup Village Class: Roads & Bridges FY2021 Council Approved

Project Status

- 1. Current Status Of This Project: Active
- 2. Action Taken In Current Fiscal Year: Design, ROW
- 3. Action Required To Complete This Project: Design, ROW, Construction, Performance

Change from Prior Year

- 1. Change in Name or Description: None
- 2. Change in Total Project Cost: None
- 3. Change in Scope None
- 4. Change in Timing: Deferred construction funding to FY22 based on most current schedule.

Estimated Operating Budget Impact: Between \$100,000 and \$500,000 per year

Initial Total Project Cost Estimate

FY 2018	\$19,070,000		Expended	Encumbered	Total
		April 1, 2019	\$87,949	\$832,983	\$920,932
		April 1, 2020	\$293,267	\$602,705	\$895,972

Prior Year			Prior	Budget		Capital Program (\$000)					
Project Total	Funding	Project Total	Approval	FY2021	FY2022	FY2023	FY2024	FY2025	FY2026	6 Years	
	General County Bonds	\$245,000	\$0	\$0	\$1,045	(\$700)	(\$100)	\$0	\$0	\$0	
\$0	General Fund PayGo	\$0	\$0	\$0	\$0	\$0	\$0	\$0	\$0	\$0	
\$0	Hwy Impact Fees Dist 1	\$0	\$0	\$0	\$0	\$0	\$0	\$0	\$0	\$0	
\$5,060,000	Hwy Impact Fees Dist 4	\$3,615,000	\$2,090,000	\$0	\$1,525	\$0	\$0	\$0	\$0	\$0	
\$11,150,000	Hwy Impact Fees Dist 6	\$12,350,000	\$9,750,000	\$0	\$1,800	\$700	\$100	\$0	\$0	\$0	
\$2,860,000	Developer Contribution	\$2,860,000	\$2,860,000	\$0	\$0	\$0	\$0	\$0	\$0	\$0	
\$0	Miscellaneous	\$0	\$0	\$0	\$0	\$0	\$0	\$0	\$0	\$0	
\$19,070,000	Total	\$19,070,000	\$14,700,000	\$0	\$4,370	\$0	\$0	\$0	\$0	\$0	
More	e (Less) Than Prior Year Program:	\$0	\$0	(\$4,370,000)	\$4,370	\$0	\$0	\$0	\$0	\$0	

Capital Budget and Program

H575300 Brock Brdg/Ltl Patuxent Bank

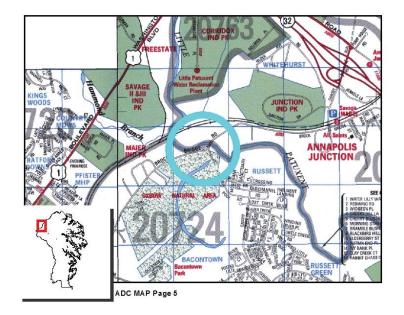
Class: Roads & Bridges

FY2021 Council Approved

Description

This project involves the design and rehabilitation of the Brock Bridge Road embankment at the Little Patuxent River. Flooding, scour, debris transport and repeated roadway overtopping following large storm events has stripped away soil and degraded existing natural manmade embankment protection.

Benefit



Prior Year			Prior	Budget		Capital Program (\$000)					
Project Total	Phase	Project Total	Approval	FY2021	FY2022	FY2023	FY2024	FY2025	FY2026	6 Years	
\$289,000	Plans and Engineering	\$289,000	\$289,000	\$0	\$0	\$0	\$0	\$0	\$0	\$0	
\$210,000	Land	\$210,000	\$210,000	\$0	\$0	\$0	\$0	\$0	\$0	\$0	
\$1,428,000	Construction	\$1,688,000	\$0	\$1,688,000	\$0	\$0	\$0	\$0	\$0	\$0	
\$96,000	Overhead	\$87,000	\$25,000	\$62,000	\$0	\$0	\$0	\$0	\$0	\$0	
\$2,023,000	Total	\$2,274,000	\$524,000	\$1,750,000	\$0	\$0	\$0	\$0	\$0	\$0	
More	(Less) Than Prior Year Program:	\$251,000	\$0	\$251,000	\$0	\$0	\$0	\$0	\$0	\$0	

Capital Budget and Program

H575300 Brock Brdg/Ltl Patuxent Bank Class: Roads & Bridges FY2021 Council Approved

Project Status

- 1. Current Status Of This Project: Active
- 2. Action Taken In Current Fiscal Year: Planning, Design
- 3. Action Required To Complete This Project: Design, ROW, Construction, Performance

Change from Prior Year

1. Change in Name or Description: None

Total

\$0

\$0

\$0

\$0

\$164,204

- 2. Change in Total Project Cost: Increase based on most current cost estimates and fiscal analysis.
- 3. Change in Scope None
- 4. Change in Timing: None

Estimated Operating Budget Impact: Indeterminate

Initial Total Project Cost Estimate

\$2,023,000

More (Less) Than Prior Year Program:

FY 2019

Financial Activity

Encumbered

\$159,547

		Ар	oril 1, 2020	\$146,907	\$26,983	\$173,8	89					
Prior Year			Prior	Budget			Capit	al Program (\$000)		Beyond	
Project Total F	Funding	Project Total	Approval	FY2021		FY2022	FY2023	FY2024	FY2025	FY2026	6 Years	
\$2,023,000	General County Bonds	\$2,274,000	\$524,000	\$1,750,000		\$0	\$0	\$0	\$0	\$0	\$0	
\$2,023,000	Total	\$2,274,000	\$524,000	\$1,750,000		\$0	\$0	\$0	\$0	\$0	\$0	

\$251,000

\$4,657

Expended

April 1, 2019

\$0

\$251,000

\$0

\$0

Capital Budget and Program

H575400 Alley Reconstruction

Class: Roads & Bridges

FY2021 Council Approved

Description

Funds are requested for the reconstruction / rehabilitation of County owned alleys and associated ancillary work.

Location

Countywide

Benefit

Rehabilitation of deteriorated alleys providing community enhancement.

Prior Year			Prior	rior Budget		Capital Program (\$000)					
Project Total	Phase	Project Total	Approval	FY2021	FY2022	FY2023	FY2024	FY2025	FY2026	6 Years	
\$3,332,000	Construction	\$3,838,000	\$952,000	\$481,000	\$481	\$481	\$481	\$481	\$481	\$0	
\$168,000	Overhead	\$162,000	\$48,000	\$19,000	\$19	\$19	\$19	\$19	\$19	\$0	
\$3,500,000	Total	\$4,000,000	\$1,000,000	\$500,000	\$500	\$500	\$500	\$500	\$500	\$0	
More	(Less) Than Prior Year Program:	\$500,000	\$0	\$0	\$0	\$0	\$0	\$0	\$500	\$0	

Capital Budget and Program

H575400 Alley Reconstruction

Class: Roads & Bridges

FY2021 Council Approved

Project Status

- 1. Current Status Of This Project: Active
- 2. Action Taken In Current Fiscal Year: Multi-Year
- 3. Action Required To Complete This Project: Multi-Year

Change from Prior Year

1. Change in Name or Description: None

Total

\$0

\$0

\$0

\$0

\$282,839

- 2. Change in Total Project Cost: Added FY26 funding.
- 3. Change in Scope None
- 4. Change in Timing: None

Estimated Operating Budget Impact: Potential savings/cost avoidance

\$500,000

Initial Total Project Cost Estimate

More (Less) Than Prior Year Program:

FY 2019

Financial Activity

Encumbered

\$0

\$11,333

		Ap	oril 1, 2020	\$533,500	\$177,831	\$711,3	31				
Prior Year			Prior	Budge	t		Capit	tal Program (\$000)		Beyond
Project Total	Funding	Project Total	Approval	FY202	1	FY2022	FY2023	FY2024	FY2025	FY2026	6 Years
\$3,500,000	General County Bonds	\$4,000,000	\$1,000,000	\$500,00	00	\$500	\$500	\$500	\$500	\$500	\$0
\$3,500,000	Total	\$4,000,000	\$1,000,000	\$500,00	00	\$500	\$500	\$500	\$500	\$500	\$0

Expended

\$271,506

April 1, 2019

\$0

\$500,000

\$500

\$0

Capital Budget and Program

H575500 MD 170 Widening

Class: Roads & Bridges

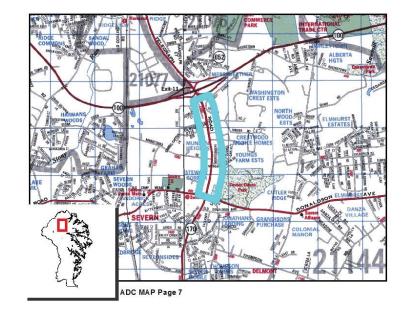
FY2021 Council Approved

Description

This project will contribute funds to a SHA project to add capacity and improve traffic operations along MD 170 between MD 100 and MD 174. Improvements include vehicular travel lanes as well as bicycle lanes and sidewalks.

This project is 100% eligible for use of impact fees in District 1.

Benefit



Prior Year	Disease		Prior	Budget	Capit	Capital Program (\$000)				
Project Total	Phase	Project Total	Approval	FY2021	FY2022	FY2023	FY2024	FY2025	FY2026	6 Years
\$2,000,000	Other	\$5,000,000	\$0	\$0	\$5,000	\$0	\$0	\$0	\$0	\$0
\$2,000,000	Total	\$5,000,000	\$0	\$0	\$5,000	\$0	\$0	\$0	\$0	\$0
More	e (Less) Than Prior Year Program:	\$3,000,000	\$0	(\$2,000,000)	\$5,000	\$0	\$0	\$0	\$0	\$0

Capital Budget and Program

H575500 MD 170 Widening

Class: Roads & Bridges

FY2021 Council Approved

Project Status

- 1. Current Status Of This Project: Programmed
- 2. Action Taken In Current Fiscal Year:
- 3. Action Required To Complete This Project:

Change from Prior Year

1. Change in Name or Description: None

Total

\$0

- 2. Change in Total Project Cost: Increase in cost contribution.
- 3. Change in Scope None
- 4. Change in Timing: Deferred contribution to FY22 based on schedule.

Estimated Operating Budget Impact: None

FY 2019

Initial Total Project Cost Estimate

\$2,000,000

Financial Activity

\$0

Encumbered

\$0

		Ap	oril 1, 2020	\$0	\$0						
Prior Year			Prior	Budget			Capit	al Program (\$000)		Beyond
Project Total	Funding	Project Total	Approval	FY2021	F	Y2022	FY2023	FY2024	FY2025	FY2026	6 Years
	General County Bonds	\$0	\$0	\$0		\$0	\$0	\$0	\$0	\$0	\$0
\$2,000,000	Hwy Impact Fees Dist 1	\$5,000,000	\$0	\$0		\$5,000	\$0	\$0	\$0	\$0	\$0
\$2,000,000	Total	\$5,000,000	\$0	\$0		\$5,000	\$0	\$0	\$0	\$0	\$0
More	e (Less) Than Prior Year Program:	\$3,000,000	\$0	(\$2,000,000)		\$5,000	\$0	\$0	\$0	\$0	\$0

Expended

April 1, 2019

Capital Budget and Program

H575600 Jumpers Hole Rd Improvements

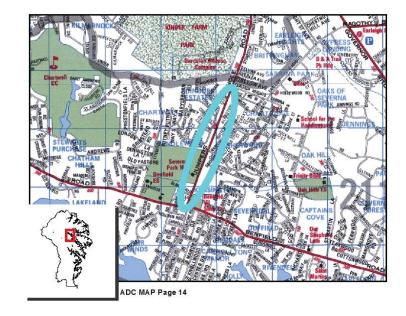
Class: Roads & Bridges

FY2021 Council Approved

Description

This project will design, acquire rights of way, and construct improvements along Jumpers Hole Road from Benfield Boulevard to Earleigh Heights / Kinder Road / Kinder Park. Improvements include a shared use path along the west side, a sidewalk along the east side, and bike lanes along the road.

Benefit



Prior Year			Prior	Budget		Capital Program (\$000)					
Project Total	Phase	Project Total	Approval	FY2021	FY2022	FY2023	FY2024	FY2025	FY2026	6 Years	
\$1,244,000	Plans and Engineering	\$924,000	\$0	\$0	\$0	\$924	\$0	\$0	\$0	\$0	
\$152,000	Land	\$151,000	\$0	\$0	\$0	\$0	\$151	\$0	\$0	\$0	
\$7,937,000	Construction	\$10,580,000	\$0	\$0	\$0	\$0	\$0	\$10,580	\$0	\$0	
\$469,000	Overhead	\$466,000	\$0	\$0	\$0	\$37	\$6	\$423	\$0	\$0	
\$9,802,000	Total	\$12,121,000	\$0	\$0	\$0	\$961	\$157	\$11,003	\$0	\$0	
More	(Less) Than Prior Year Program:	\$2,319,000	\$0	\$0	\$0	(\$345)	(\$3)	\$2,667	\$0	\$0	

Capital Budget and Program

H575600 Jumpers Hole Rd Improvements Class: Roads & Bridges FY2021 Council Approved

Project Status

- 1. Current Status Of This Project: Programmed
- 2. Action Taken In Current Fiscal Year: None
- 3. Action Required To Complete This Project: Design, ROW, Construction, Performance

Change from Prior Year

1. Change in Name or Description: None

Total

\$0

- 2. Change in Total Project Cost: Increase based on most recent cost estimates and fiscal analysis.
- 3. Change in Scope None
- 4. Change in Timing: None

Estimated Operating Budget Impact: Less than \$100,000 per year

\$1,466,000

Initial Total Project Cost Estimate

FY 2019

Financial Activity

\$0

Encumbered

\$0

		Ар	ril 1, 2020	\$0 \$6	0	\$0				
Prior Year			Prior	Budget		Capit	al Program	(\$000)		Beyond
Project Total	Funding	Project Total	Approval	FY2021	FY2022	FY2023	FY2024	FY2025	FY2026	6 Years
\$9,802,000	General County Bonds	\$12,121,000	\$0	\$0	\$0	\$961	\$157	\$11,003	\$0	\$0
\$9,802,000	Total	\$12,121,000	\$0	\$0	\$0	\$961	\$157	\$11,003	\$0	\$0
More	(Less) Than Prior Year Program:	\$2,319,000	\$0	\$0	\$0	(\$345)	(\$3)	\$2,667	\$0	\$0

Expended

April 1, 2019

Capital Budget and Program

H575700 MD 214 & Loch Haven Road

Class: Roads & Bridges

FY2021 Council Approved

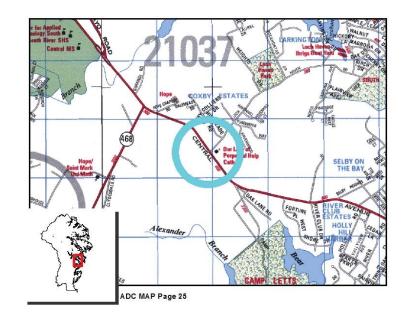
Description

This project will design, acquire rights of way, and construct improvements consisting of an additional westbound travel lane along MD 214 from MD 468 to east of Loch Haven Road, including bicycle compatible shoulders and intersection improvements at Loch Haven Road.

This project is 100% eligible for use of impact fees in District 5.

Benefit

To improve traffic level of service along the MD 214 corridor; add shoulders for emergency vehicle and bicycle access.



Prior Year		Prior Prior		Budget		Beyond				
Project Total	Phase	Project Total	Approval	FY2021	FY2022	FY2023	FY2024	FY2025	FY2026	6 Years
\$239,000	Plans and Engineering	\$739,000	\$239,000	\$500,000	\$0	\$0	\$0	\$0	\$0	\$0
\$975,000	Land	\$4,443,000	\$975,000	\$0	\$3,468	\$0	\$0	\$0	\$0	\$0
\$2,508,000	Construction	\$8,851,000	\$0	\$0	\$0	\$0	\$8,851	\$0	\$0	\$0
\$186,000	Overhead	\$561,000	\$61,000	\$20,000	\$139	\$0	\$341	\$0	\$0	\$0
\$3,908,000	Total	\$14,594,000	\$1,275,000	\$520,000	\$3,607	\$0	\$9,192	\$0	\$0	\$0
More	(Less) Than Prior Year Program:	\$10,686,000	\$0	(\$2,113,000)	\$3,607	\$0	\$9,192	\$0	\$0	\$0

Capital Budget and Program

H575700 MD 214 & Loch Haven Road Class: Roads & Bridges FY2021 Council Approved

Project Status

- 1. Current Status Of This Project: Active
- 2. Action Taken In Current Fiscal Year: Planning
- 3. Action Required To Complete This Project: Design, ROW, Construction, Performance

Change from Prior Year

- 1. Change in Name or Description: Removed: "This project will design, acquire rights of way, and construct improvements at the intersection of MD 214 (Central Avenue) and Loch Haven Road. The improvements consist of adding a dedicated left turn lane along
- 2. Change in Total Project Cost: None
- 3. Change in Scope None
- 4. Change in Timing: None

Estimated Operating Budget Impact: None

Initial Total Project Cost Estimate

Financial Activity

FY 2019	\$3,908,000		Expended	Encumbered	Total
		April 1, 2019	\$1,811	\$0	\$1,811
		April 1, 2020	\$4,149		

Prior Year			Prior	Budget		Capit	al Program (Beyond		
Project Total	Funding	Project Total	Approval	FY2021	FY2022	FY2023	FY2024	FY2025	FY2026	6 Years
\$3,208,000	General County Bonds	\$13,674,000	\$1,275,000	\$0	\$3,407	\$0	\$8,992	\$0	\$0	\$0
\$700,000	Hwy Impact Fees Dist 5	\$920,000	\$0	\$520,000	\$200	\$0	\$200	\$0	\$0	\$0
\$3,908,000	Total	\$14,594,000	\$1,275,000	\$520,000	\$3,607	\$0	\$9,192	\$0	\$0	\$0
More	(Less) Than Prior Year Program:	\$10,686,000	\$0	(\$2,113,000)	\$3,607	\$0	\$9,192	\$0	\$0	\$0

Capital Budget and Program

H578400 Transit Improvements

Class: Roads & Bridges

FY2021 Council Approved

Description

This project is for the installation of new transit improvements including concrete pads, shelters, benches, bike racks, bike lockers, bike racks on buses, etc.; as well as the maintenance and repair of existing transit improvements on County or State right-of-way for services operated by or in coordination with the Office of Transportation.

Location

This project will require funding beyond the program.

Countywide

Benefit

These improvements will improve conditions for transit riders, expanding potential pool of users and increasing ridership. It will also expand the transit services offered, particularly with bike share or other similar infrastructure installation.

Prior Year			Prior Budget Capital Program (\$000)							Beyond
Project Total	Phase	Project Total	Approval	FY2021	FY2022	FY2023	FY2024	FY2025	FY2026	6 Years
\$96,000	Plans and Engineering	\$112,000	\$16,000	\$16,000	\$16	\$16	\$16	\$16	\$16	\$0
\$6,000	Land	\$7,000	\$1,000	\$1,000	\$1	\$1	\$1	\$1	\$1	\$0
\$180,000	Construction	\$216,000	\$30,000	\$31,000	\$31	\$31	\$31	\$31	\$31	\$0
\$18,000	Overhead	\$15,000	\$3,000	\$2,000	\$2	\$2	\$2	\$2	\$2	\$0
\$300,000	Total	\$350,000	\$50,000	\$50,000	\$50	\$50	\$50	\$50	\$50	\$0
More	(Less) Than Prior Year Program:	\$50,000	\$0	\$0	\$0	\$0	\$0	\$0	\$50	\$0

Capital Budget and Program

H578400 Transit Improvements

Class: Roads & Bridges

FY2021

Council Approved

Project Status

- 1. Current Status Of This Project: Active
- 2. Action Taken In Current Fiscal Year: Multi-Year
- 3. Action Required To Complete This Project: Multi-Year

Change from Prior Year

1. Change in Name or Description: None

Total

\$0

- 2. Change in Total Project Cost: Added FY26 funding.
- 3. Change in Scope None
- 4. Change in Timing: None

Estimated Operating Budget Impact: Less than \$100,000 per year

\$0

Initial Total Project Cost Estimate

Financial Activity

\$0

Encumbered

\$0

		Ą	oril 1, 2020	\$0	\$0	\$0				
Prior Year			Prior	Budget		Capit	al Program (\$000)		Beyond
Project Total	Funding	Project Total	Approval	FY2021	FY2022	FY2023	FY2024	FY2025	FY2026	6 Years
\$300,000	General County Bonds	\$350,000	\$50,000	\$50,000	\$50	\$50	\$50	\$50	\$50	\$0
\$300,000	Total	\$350,000	\$50,000	\$50,000	\$50	\$50	\$50	\$50	\$50	\$0
More	(Less) Than Prior Year Program:	\$50,000	\$0	\$0	\$0	\$0	\$0	\$0	\$50	\$0

Expended

April 1, 2019

FY 0

Capital Budget and Program

H578500 Transportation Placeholder

Class: Roads & Bridges

FY2021 Cou

Council Approved

Description

The sole purpose of this project is to serve as a "place holder" in the program years of the capital improvement program (CIP). In this way funding can be allocated in the CIP for the orderly pursuit of a large list of "Unfunded Requests" for road projects with the primary purpose of increasing road capacity and reducing the most congested roadways within the County without requiring the premature identification of the most cost efficient and programmatically effective improvements.

Location

This project will not be the subject of any appropriation and therefore no expenditures will ever accrue against this project.

Countywide

Benefit

Provides for the reservation of funds in the program years of the CIP pending the results of a collaborative review to determine the scope and timing of the most cost efficient and programmatically effective improvements.

Prior Year			Prior Budget Capital Program (\$000)							Beyond
Project Total	Phase	Project Total	Approval	FY2021	FY2022	FY2023	FY2024	FY2025	FY2026	6 Years
\$75,000,000	Other	\$19,251,000	\$0	\$0	\$0	\$0	\$19,251	\$0	\$0	\$0
\$75,000,000	Total	\$19,251,000	\$0	\$0	\$0	\$0	\$19,251	\$0	\$0	\$0
More	(Less) Than Prior Year Program:	(\$55,749,000)	\$0	(\$30,000,000)	(\$30,000)	(\$15,000)	\$19,251	\$0	\$0	\$0

Capital Budget and Program

H578500 Transportation Placeholder

Class: Roads & Bridges

FY2021 Council Approved

Project Status

- 1. Current Status Of This Project: Active
- 2. Action Taken In Current Fiscal Year: None
- 3. Action Required To Complete: None

Change from Prior Year

- 1. Change in Name or Description: Changed name from Road Capacity to Transportation Placeholder.
- 2. Change in Total Project Cost: The identification of the specific location of the improvements is pending the results of a collaborative review to determine the scope and timing of the most cost efficient and programmatically effective improvements.
- 3. Change in Scope: None
- 4. Change in Timing: None

Total

Estimated Operating Budget Impact: Indeterminate

Initial Total Project Cost Estimate

\$0

Financial Activity

Encumbered

		Ap	\$0	\$0		\$0					
		Ap	oril 1, 2020	\$0	\$0		\$0				
Prior Year	From dim as	Duciest Total	Prior	Budget				al Program (,		Beyond
Project Total	Funding	Project Total	Approval	FY2021		FY2022	FY2023	FY2024	FY2025	FY2026	6 Years
\$0	General County Bonds	\$0	\$0	\$0		\$0	\$0	\$0	\$0	\$0	\$0
\$75,000,000	PPI Fund Bonds	\$19,251,000	\$0	\$0		\$0	\$0	\$19,251	\$0	\$0	\$0
\$75,000,000	Total	\$19,251,000	\$0	\$0		\$0	\$0	\$19,251	\$0	\$0	\$0
More	(Less) Than Prior Year Program:	(\$55,749,000)	\$0	(\$30,000,000)		(\$30,000)	(\$15,000)	\$19,251	\$0	\$0	\$0

Expended

FY 0

Capital Budget and Program

H579700 Odenton Area Sidewalks

Class: Roads & Bridges

FY2021 Council Approved

Description

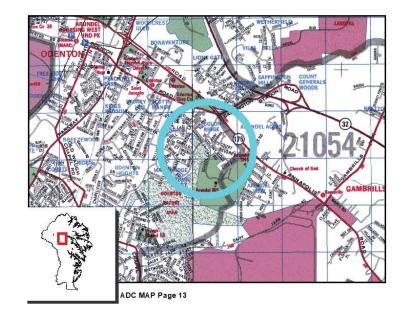
This project will design, acquire rights of way, and construct sidewalks on one side of Hammond Lane, Monie Road and Higgins Drive to provide a safe way for students from the community to get to Arundel Middle School.

Benefit

Improved pedestrian safety.

Amendment History

County Council created project and added \$1,873k via AMD #145 & #146 to Bill 29-19.



Prior Year			Prior	Budget		Beyond				
Project Total	Phase	Project Total	Approval	FY2021	FY2022	FY2023	FY2024	FY2025	FY2026	6 Years
\$322,000	Plans and Engineering	\$322,000	\$322,000	\$0	\$0	\$0	\$0	\$0	\$0	\$0
\$170,000	Land	\$170,000	\$170,000	\$0	\$0	\$0	\$0	\$0	\$0	\$0
\$1,292,000	Construction	\$1,986,000	\$1,292,000	\$694,000	\$0	\$0	\$0	\$0	\$0	\$0
\$89,000	Overhead	\$99,000	\$89,000	\$10,000	\$0	\$0	\$0	\$0	\$0	\$0
\$1,873,000	Total	\$2,577,000	\$1,873,000	\$704,000	\$0	\$0	\$0	\$0	\$0	\$0
More	(Less) Than Prior Year Program:	\$704,000	\$0	\$704,000	\$0	\$0	\$0	\$0	\$0	\$0

Capital Budget and Program

H579700 Odenton Area Sidewalks Class: Roads & Bridges FY2021 Council Approved

Project Status

- 1. Current Status Of This Project: Active
- 2. Action Taken In Current Fiscal Year: Design
- 3. Action Required To Complete This Project: Design, ROW, Construction, Performance

Change from Prior Year

1. Change in Name or Description: None

Total

\$0

- 2. Change in Total Project Cost: Increase based on most recent cost estimates and fiscal analysis.
- 3. Change in Scope None
- 4. Change in Timing: None

Estimated Operating Budget Impact: Indeterminate

Initial Total Project Cost Estimate

\$0

Financial Activity

\$0

Encumbered

\$0

	April 1, 2020			\$0 \$0	0	\$0					
Prior Year			Prior	Budget		Beyond					
Project Total	Funding	Project Total	Approval	FY2021	FY2022	FY2023	FY2024	FY2025	FY2026	6 Years	
\$1,873,000	General County Bonds	\$2,577,000	\$1,873,000	\$704,000	\$0	\$0	\$0	\$0	\$0	\$0	
\$1,873,000	Total	\$2,577,000	\$1,873,000	\$704,000	\$0	\$0	\$0	\$0	\$0	\$0	
More (Less) Than Prior Year Program:		\$704,000	\$0	\$704,000	\$0	\$0	\$0	\$0	\$0	\$0	

Expended

April 1, 2019

FY 0

Capital Budget and Program

H580800 Hanover Road/Deep Run

Class: Roads & Bridges

FY2021 Council Approved

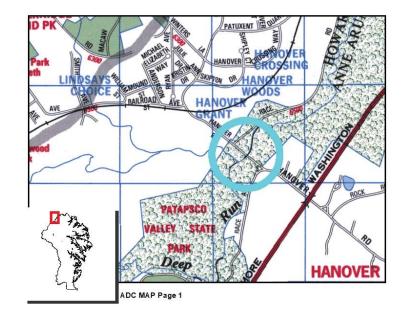
Description

This project will replace the existing bridge along Hanover Road over Deep Run due to its deteriorating condition.

The project is eligible for up to 80% construction cost funding through the Federal Highway Bridge Program (HBP).

Benefit

Replacement of County infrastructure to extend useful life.



Prior Year			Prior	Budget		Beyond				
Project Total	Phase	Project Total	Approval	FY2021	FY2022	FY2023	FY2024	FY2025	FY2026	6 Years
	Plans and Engineering	\$143,000	\$0	\$143,000	\$0	\$0	\$0	\$0	\$0	\$0
	Land		\$0	\$0	\$41	\$0	\$0	\$0	\$0	\$0
	Construction		\$0	\$0	\$0	\$0	\$0	\$0	\$0	\$0
	Other	\$8,000	\$0	\$6,000	\$2	\$0	\$0	\$0	\$0	\$0
\$0	Total	\$192,000	\$0	\$149,000	\$43	\$0	\$0	\$0	\$0	\$0
More (Less) Than Prior Year Program:		\$192,000	\$0	\$149,000	\$43	\$0	\$0	\$0	\$0	\$0

Capital Budget and Program

H580800 Hanover Road/Deep Run Class: Roads & Bridges FY2021 Council Approved

Project Status

- 1. Current Status of This Project: New
- 2. Action Taken In Current Fiscal Year: New
- 3. Action Require to Complete This Project: New

Change from Prior Year

- 1. Change in Name or Description: New Project
- 2. Change in Total Project Cost: New Project
- 3. Change in Scope: New Project
- 4. Change in Timing: New Project

Estimated Operating Budget Impact:

Initial Total Project Cost Estimate

Financial Activity

FY 0	\$0		Expended	Encumbered	Total
		April 1, 2019	\$0	\$0	\$0
		April 1, 2020	\$0	\$0	\$0
Voor		Brion	D.	daat	

Prior Year			Prior	Budget		Beyond				
Project Total	Funding	Project Total	Approval	Approval FY2021		FY2023	FY2024	FY2025	FY2026	6 Years
	General County Bonds	\$192,000	\$0	\$149,000	\$43	\$0	\$0	\$0	\$0	\$0
	Fed Bridge Repair Prgm	\$0	\$0	\$0	\$0	\$0	\$0	\$0	\$0	\$0
	Miscellaneous	\$0	\$0	\$0	\$0	\$0	\$0	\$0	\$0	\$0
\$0	Total	\$192,000	\$0	\$149,000	\$43	\$0	\$0	\$0	\$0	\$0
More	(Less) Than Prior Year Program:	\$192,000	\$0	\$149,000	\$43	\$0	\$0	\$0	\$0	\$0

Capital Budget and Program

H580900 Conway Rd/Little Pax River

Class: Roads & Bridges

FY2021 Council Approved

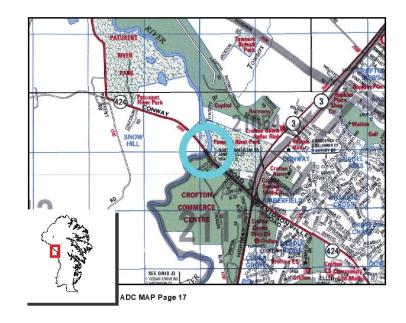
Description

This project will replace the existing bridge along Conway Road over the Little Patuxent River due to its deteriorating condition.

This project is eligible for up to 80% construction cost funding through the Federal Highway Bridge Program (HBP).

Benefit

Replacement of County infrastructure to extend useful life.



Prior Year			Prior	Budget		Beyond				
Project Total	Phase	Project Total	Approval	FY2021	FY2022	FY2023	FY2024	FY2025	FY2026	6 Years
	Plans and Engineering	\$375,000	\$0	\$375,000	\$0	\$0	\$0	\$0	\$0	\$0
	Land	\$48,000	\$0	\$0	\$48	\$0	\$0	\$0	\$0	\$0
	Construction	\$0	\$0	\$0	\$0	\$0	\$0	\$0	\$0	\$0
	Overhead	\$17,000	\$0	\$15,000	\$2	\$0	\$0	\$0	\$0	\$0
\$0	Total	\$440,000	\$0	\$390,000	\$50	\$0	\$0	\$0	\$0	\$0
More	(Less) Than Prior Year Program:	\$440,000	\$0	\$390,000	\$50	\$0	\$0	\$0	\$0	\$0

Capital Budget and Program

Conway Rd/Little Pax River Class: Roads & Bridges H580900

FY2021

Council Approved

Project Status

- 1. Current Status of This Project: New
- 2. Action taken in Current Fiscal Year: New
- 3. Action Required to Complete This Project: New

Change from Prior Year

- 1. Change in Name or Description: New Project
- 2. Change in Total Project Cost: New Project

Total

- 3. Change in Scope: New Project
- 4. Change in Timing: New Project

Estimated Operating Budget Impact:

FY 0

Initial Total Project Cost Estimate

\$0

Financial Activity

Encumbered

		April 1, 2019		\$0	\$0	\$0				
		Ap	oril 1, 2020	\$0	\$0	\$0				
Prior Year Project Total	Funding	Project Total	Prior Approval	Budget FY2021	FY202	Capital Program (\$000) (2022 FY2023 FY2024 FY2025				Beyond 6 Years
•	General County Bonds			\$390,000	\$5		\$0	\$0	FY2026 \$0	\$0
	Fed Bridge Repair Prgm	\$0	\$0	\$0	\$	0 \$0	\$0	\$0	\$0	\$0
\$0 Total		\$440,000	\$0	\$390,000	\$5	0 \$0	\$0	\$0	\$0	\$0
More	(Less) Than Prior Year Program:	\$440,000	\$0	\$390,000	\$5	0 \$0	\$0	\$0	\$0	\$0

Expended

Capital Budget and Program

H581000 Jacobs Road/Severn Run

Class: Roads & Bridges

FY2021 Council Approved

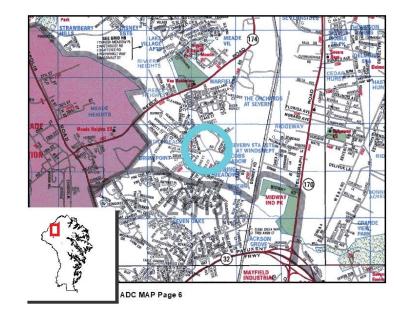
Description

This project will replace the existing bridge along Jacobs Road over Severn Run due to its deteriorating condition.

The project is eligible for up to 80% construction cost funding through the Federal Highway Bridge Program (HBP).

Benefit

Replacement of County infrastructure to extend useful life.



Prior Year	D.		Prior	Budget		Beyond				
Project Total	Phase	Project Total	Approval	FY2021	FY2022	FY2023	FY2024	FY2025	FY2026	6 Years
	Plans and Engineering	\$182,000	\$0	\$182,000	\$0	\$0	\$0	\$0	\$0	\$0
	Land	\$41,000	\$0	\$0	\$41	\$0	\$0	\$0	\$0	\$0
	Construction	\$0	\$0	\$0	\$0	\$0	\$0	\$0	\$0	\$0
	Overhead	\$9,000	\$0	\$7,000	\$2	\$0	\$0	\$0	\$0	\$0
\$0	Total	\$232,000	\$0	\$189,000	\$43	\$0	\$0	\$0	\$0	\$0
More	(Less) Than Prior Year Program:	\$232,000	\$0	\$189,000	\$43	\$0	\$0	\$0	\$0	\$0

Capital Budget and Program

H581000 Jacobs Road/Severn Run Class: Roads & Bridges FY2021 Council Approved

Project Status

- 1. Current Status of This Project: New
- 2. Action Taken in Current Fiscal Year: New
- 3. Action Required to Complete This Project: New

Change from Prior Year

- 1. Change in Name or Description: New Project
- 2. Change in Total Project Cost: New Project
- 3. Change in Scope: New Project
- 4. Change in Timing: New Project

Estimated Operating Budget Impact:

Initial Total Project Cost Estimate

Financial Activity

FY 0	\$0		Expended	Encumbered	Total
		April 1, 2019	\$0	\$0	\$0
		April 1, 2020	\$0	\$0	\$0

Prior Year			Prior	Budget		Beyond				
Project Total	Funding	Project Total	Approval	FY2021	FY2022	FY2023	FY2024	FY2025	FY2026	6 Years
	General County Bonds	\$232,000	\$0	\$189,000	\$43	\$0	\$0	\$0	\$0	\$0
	Fed Bridge Repair Prgm	\$0	\$0	\$0	\$0	\$0	\$0	\$0	\$0	\$0
\$0	Total	\$232,000	\$0	\$189,000	\$43	\$0	\$0	\$0	\$0	\$0
More	More (Less) Than Prior Year Program:		\$0	\$189,000	\$43	\$0	\$0	\$0	\$0	\$0

Capital Budget and Program

H581100 Bridge Const. Placeholder

Class: Roads & Bridges

FY2021 Council Approved

Description

The sole purpose of this project is to serve as a "place holder" in the program years of the capital improvement program (CIP). In this way funding can be allocated in the CIP for the orderly pursuit of a large list of "Unfunded Requests" for the construction portion of bridge replacement or repair, without requiring the premature identification of the most cost efficient and programmatically effective improvements.

Location

This project will not be the subject of any appropriation and therefore no expenditures will ever accrue against this project.

Eligible projects may have up to 80% of the construction cost funded though the Federal Highway Bridge Program (HBP).

Countywide

Benefit

Prior Year			Prior	Budget		Beyond				
Project Total	Phase	Project Total	Approval	FY2021	FY2022	FY2023	FY2024	FY2025	FY2026	6 Years
	Construction	\$30,000,000	\$0	\$0	\$0	\$7,500	\$7,500	\$7,500	\$7,500	\$0
\$0	Total	\$30,000,000	\$0	\$0	\$0	\$7,500	\$7,500	\$7,500	\$7,500	\$0
More	(Less) Than Prior Year Program:	\$30,000,000	\$0	\$0	\$0	\$7,500	\$7,500	\$7,500	\$7,500	\$0

Capital Budget and Program

H581100 Bridge Const. Placeholder

Class: Roads & Bridges

FY2021

Council Approved

Project Status

Change from Prior Year

Estimated Operating Budget Impact:

<u>Initial</u>	Total Project Cost Estimate	Financial Activity									
FY 0	\$0			Expended	Encumbered	Total					
		Ap	oril 1, 2019	\$0	\$0)	\$0				
		Ap	oril 1, 2020	\$0	\$0)	\$0				
Prior Year Project Total	Funding	Project Total	Prior Approval		dget 2021	FY2022	Capi FY2023	tal Program (FY2024	(\$000) FY2025	FY2026	Beyond 6 Years
	General County Bonds	\$6,000,000	\$0		\$0	\$0	\$1,500	\$1,500	\$1,500	\$1,500	\$0
	Fed Bridge Repair Prgm	\$24,000,000	\$0		\$0	\$0	\$6,000	\$6,000	\$6,000	\$6,000	\$0
\$0	Total	\$30,000,000	\$0		\$0	\$0	\$7,500	\$7,500	\$7,500	\$7,500	\$0
More	(Less) Than Prior Year Program:	\$30,000,000	\$0		\$0	\$0	\$7,500	\$7,500	\$7,500	\$7,500	\$0

Capital Budget and Program

H581200 Parole Transportation Center

Class: Roads & Bridges

FY2021 Council Approved

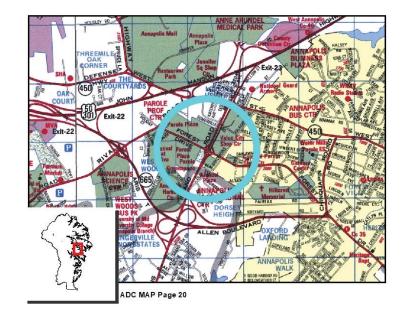
Description

This project will provide a multi-modal transportation center in Parole.

This project is 100% eligible for use of impact fees in district 3.

Benefit

Increase the % of commuters using transit.



Prior Year	Phone		Prior	Budget		Capital Program (\$000)					
Project Total	Phase	Project Total	Approval	FY2021	FY2022	FY2023	FY2024	FY2025	FY2026	6 Years	
	Plans and Engineering	\$848,000	\$0	\$848,000	\$0	\$0	\$0	\$0	\$0	\$0	
	Land	\$2,500,000	\$0	\$0	\$2,500	\$0	\$0	\$0	\$0	\$0	
	Construction	\$10,282,000	\$0	\$0	\$0	\$10,282	\$0	\$0	\$0	\$0	
	Overhead	\$545,000	\$0	\$34,000	\$100	\$411	\$0	\$0	\$0	\$0	
\$0	Total	\$14,175,000	\$0	\$882,000	\$2,600	\$10,693	\$0	\$0	\$0	\$0	
More	(Less) Than Prior Year Program:	\$14,175,000	\$0	\$882,000	\$2,600	\$10,693	\$0	\$0	\$0	\$0	

Capital Budget and Program

H581200 Parole Transportation Center Class: Roads & Bridges FY2021 Council Approved

Project Status

- 1. Current Status of This Project: New
- 2. Action Taken in Current Fiscal Year: New
- 3. Action Required to Complete This Project: New

Change from Prior Year

- 1. Change in Name or Project Description: New Project
- 2. Change in Total Project Cost: New Project

Total

\$2.600

\$10,693

- 3. Change in Scope: New Project
- 4. Change in Timing: New Project

Estimated Operating Budget Impact:

FY 0

Initial Total Project Cost Estimate

More (Less) Than Prior Year Program:

\$0

Financial Activity

Encumbered

			April 1, 2019 April 1, 2020		\$0 \$0						
Prior Year Project Total	Funding	Project Total	Prior Approval	Budget FY2021		FY2022	Capit FY2023	al Program (FY2024	\$000) FY2025	FY2026	Beyond 6 Years
	General County Bonds	\$0	\$0	\$0		\$0	\$0	\$0	\$0	\$0	\$0
	PPI Fund Bonds	\$12,175,000	\$0	\$882,000		\$2,600	\$8,693	\$0	\$0	\$0	\$0
	Hwy Impact Fees Dist 3	\$2,000,000	\$0	\$0		\$0	\$2,000	\$0	\$0	\$0	\$0
\$0	Total	\$14,175,000	\$0	\$882,000		\$2,600	\$10,693	\$0	\$0	\$0	\$0

\$882.000

\$0

\$14,175,000

Expended

\$0

Capital Budget and Program

H581300 Waugh Chapel Road Improvements

Class: Roads & Bridges

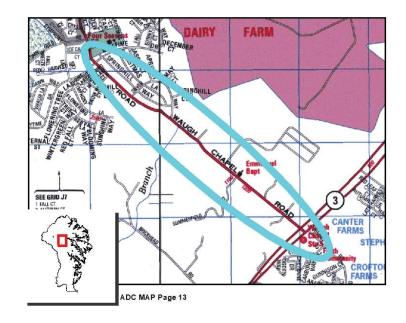
FY2021 Council Approved

Description

This project will design, acquire rights of way, and construct improvements along Waugh Chapel Road between Maytime Avenue and MD 3, consisting of intersection upgrades, bicycle compatible shoulders, and a shared use path.

Benefit

The road improvements will improve travel time reliability on secondary roadway corridors and reduce fatalities and injuries for all modes of travel including vehicles, bicycles, and pedestrians.



Prior Year			Prior	Budget		Capital Program (\$000)					
Project Total	Phase	Project Total	Approval	FY2021	FY2022	FY2023	FY2024	FY2025	FY2026	6 Years	
	Plans and Engineering	\$1,020,000	\$0	\$1,020,000	\$0	\$0	\$0	\$0	\$0	\$0	
	Land	\$580,000	\$0	\$0	\$0	\$580	\$0	\$0	\$0	\$0	
	Construction	\$11,786,000	\$0	\$0	\$0	\$0	\$11,786	\$0	\$0	\$0	
	Overhead	\$535,000	\$0	\$41,000	\$0	\$23	\$471	\$0	\$0	\$0	
	Other	\$0	\$0	\$0	\$0	\$0	\$0	\$0	\$0	\$0	
\$0	Total	\$13,921,000	\$0	\$1,061,000	\$0	\$603	\$12,257	\$0	\$0	\$0	
More	(Less) Than Prior Year Program:	\$13,921,000	\$0	\$1,061,000	\$0	\$603	\$12,257	\$0	\$0	\$0	

Capital Budget and Program

H581300 Waugh Chapel Road Improvements Class: Roads & Bridges FY2021 Council Approved

Project Status

- 1. Current Status Of This Project: New
- 2. Action Taken In Current Fiscal Year: New
- 3. Action Required To Complete This Project: New

Change from Prior Year

- 1. Change in Name or Description: New Project
- 2. Change in Total Project Cost: New Project

Total

- 3. Change in Scope New Project
- 4. Change in Timing: New Project

Estimated Operating Budget Impact: Less than \$100,000 per year

\$0

Initial Total Project Cost Estimate

Financial Activity

Encumbered

		April 1, 2019 April 1, 2020		\$0 \$0	\$0 \$0		\$0 \$0				
Prior Year Project Total	Funding	Project Total	Prior Approval	Budget FY2021		FY2022	Capit FY2023	tal Program FY2024	(\$000) FY2025	FY2026	Beyond 6 Years
	General County Bonds	\$0	\$0	\$0		\$0	\$0	\$0	\$0	\$0	\$0
	PPI Fund Bonds	\$13,921,000	\$0	\$1,061,000		\$0	\$603	\$12,257	\$0	\$0	\$0
\$0	Total	\$13,921,000	\$0	\$1,061,000		\$0	\$603	\$12,257	\$0	\$0	\$0
More	e (Less) Than Prior Year Program:	\$13,921,000	\$0	\$1,061,000		\$0	\$603	\$12,257	\$0	\$0	\$0

Expended

FY 0

Capital Budget and Program

H581400 Route 2 Improvements

Class: Roads & Bridges

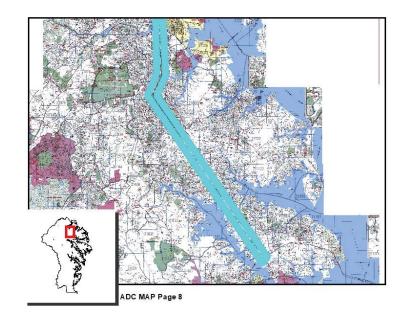
FY2021 Council Approved

Description

This project will design, acquire rights of way, and construct a 3rd northbound travel lane, shoulder, and sidewalk along MD 2 between US 50 and MD 648 near the Arnold Post Office.

Benefit

Travel time reliability will be improved.



Prior Year	Phase		Prior Budget			Capital Program (\$000)					
Project Total	Phase	Project Total	Approval	FY2021	FY2022	FY2023	FY2024	FY2025	FY2026	6 Years	
	Plans and Engineering	\$1,256,000	\$0	\$1,256,000	\$0	\$0	\$0	\$0	\$0	\$0	
	Land	\$1,257,000	\$0	\$0	\$0	\$1,257	\$0	\$0	\$0	\$0	
	Construction	\$13,355,000	\$0	\$0	\$0	\$0	\$13,355	\$0	\$0	\$0	
	Overhead	\$635,000	\$0	\$50,000	\$0	\$50	\$535	\$0	\$0	\$0	
	Other	\$0	\$0	\$0	\$0	\$0	\$0	\$0	\$0	\$0	
\$0	Total	\$16,503,000	\$0	\$1,306,000	\$0	\$1,307	\$13,890	\$0	\$0	\$0	
More	(Less) Than Prior Year Program:	\$16,503,000	\$0	\$1,306,000	\$0	\$1,307	\$13,890	\$0	\$0	\$0	

Capital Budget and Program

H581400 Route 2 Improvements Class: Roads & Bridges

FY2021 Council Approved

Project Status

- 1. Current Status Of This Project: New
- 2. Action Taken In Current Fiscal Year: New
- 3. Action Required To Complete This Project: New

Change from Prior Year

- 1. Change in Name or Description: New Project
- 2. Change in Total Project Cost: New Project

Total

\$0

- 3. Change in Scope: New Project
- 4. Change in Timing: New Project

Estimated Operating Budget Impact: Over \$3 million per year

\$0

Initial Total Project Cost Estimate

Financial Activity

\$0

Encumbered

\$0

		Ap	oril 1, 2020	\$0 \$0 \$0						
Prior Year			Prior	Budget		Capi	tal Program ((\$000)		Beyond
Project Total	Funding	Project Total	Approval	FY2021	FY2022	FY2023	FY2024	FY2025	FY2026	6 Years
	General County Bonds	\$0	\$0	\$0	\$0	\$0	\$0	\$0	\$0	\$0
	PPI Fund Bonds	\$9,818,000	\$0	\$1,306,000	\$0	\$1,307	\$7,205	\$0	\$0	\$0
	Other State Grants	\$6,685,000	\$0	\$0	\$0	\$0	\$6,685	\$0	\$0	\$0
\$0	Total	\$16,503,000	\$0	\$1,306,000	\$0	\$1,307	\$13,890	\$0	\$0	\$0
More	(Less) Than Prior Year Program:	\$16,503,000	\$0	\$1,306,000	\$0	\$1,307	\$13,890	\$0	\$0	\$0

Expended

April 1, 2019

FY 0

Capital Budget and Program

H581500 Jennifer Road Shared Use Path

Class: Roads & Bridges

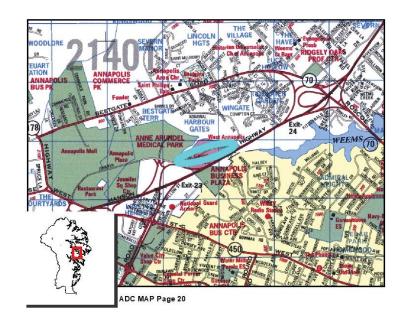
FY2021 Council Approved

Description

This Project will install a shared use path along the north side of Jennifer Road from Pavilion Parkway to Admiral Drive.

Benefit

Improved access for bicycles and pedestrians.



Prior Year	Phase		Prior	Budget		Beyond				
Project Total	Phase	Project Total	Approval	FY2021	FY2022	FY2023	FY2024	FY2025	FY2026	6 Years
	Plans and Engineering	\$328,000	\$0	\$328,000	\$0	\$0	\$0	\$0	\$0	\$0
	Land	\$39,000	\$0	\$0	\$39	\$0	\$0	\$0	\$0	\$0
	Construction	\$1,820,000	\$0	\$0	\$0	\$1,820	\$0	\$0	\$0	\$0
	Overhead	\$88,000	\$0	\$13,000	\$2	\$73	\$0	\$0	\$0	\$0
\$0	Total	\$2,275,000	\$0	\$341,000	\$41	\$1,893	\$0	\$0	\$0	\$0
More	(Less) Than Prior Year Program:	\$2,275,000	\$0	\$341,000	\$41	\$1,893	\$0	\$0	\$0	\$0

Capital Budget and Program

H581500 Jennifer Road Shared Use Path Class: Roads & Bridges FY2021 Council Approved

Project Status

- 1. Current Status of This Project: New
- 2. Action Taken in Current Fiscal Year: New
- 3. Action Required to Complete This Project: New

Change from Prior Year

- 1. Change in Name or Description: New Project
- 2. Change in Total Project Cost: New Project
- 3. Change in Scope: New Project
- 4. Change in Timing: New Project

Estimated Operating Budget Impact:

Initial Total Project Cost Estimate

Financial Activity

FY 0	\$0		Expended	Encumbered	Total
		April 1, 2019	\$0	\$0	\$0
		April 1, 2020	\$0	\$0	\$0

Prior Year			Prior Budget			Capital Program (\$000)					
Project Total	Funding	Project Total	Approval	FY2021	FY2022	FY2023	FY2024	FY2025	FY2026	6 Years	
	General County Bonds	\$2,275,000	\$0	\$341,000	\$41	\$1,893	\$0	\$0	\$0	\$0	
\$0	Total	\$2,275,000	\$0	\$341,000	\$41	\$1,893	\$0	\$0	\$0	\$0	
More	(Less) Than Prior Year Program:	\$2,275,000	\$0	\$341,000	\$41	\$1,893	\$0	\$0	\$0	\$0	

Capital Budget and Program

H581600 Route 3 Improvements

Class: Roads & Bridges

FY2021 Council Approved

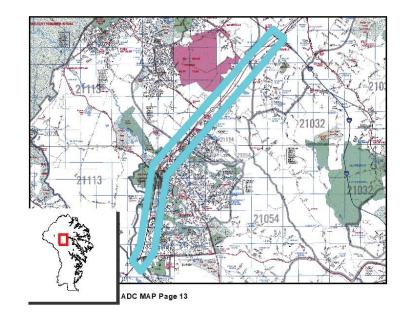
Description

This project will design, acquire rights of way, and construct improvements along MD 3 from Saint Stephens Church Road to MD 175 / Millersville Road by adding a 3rd travel lane in each direction, including shoulders, and related intersection improvements where required.

This project is eligible for use of impact fees in district 4.

Benefit

Travel time reliability will be improved.



Prior Year	Phase		Prior	Budget		Beyond				
Project Total	Phase	Project Total	Approval	FY2021	FY2022	FY2023	FY2024	FY2025	FY2026	6 Years
	Plans and Engineering	\$1,220,000	\$0	\$1,220,000	\$0	\$0	\$0	\$0	\$0	\$0
	Land	\$5,985,000	\$0	\$0	\$0	\$5,985	\$0	\$0	\$0	\$0
	Construction	\$13,790,000	\$0	\$0	\$0	\$0	\$13,790	\$0	\$0	\$0
	Overhead	\$840,000	\$0	\$49,000	\$0	\$239	\$552	\$0	\$0	\$0
\$0	Total	\$21,835,000	\$0	\$1,269,000	\$0	\$6,224	\$14,342	\$0	\$0	\$0
More	(Less) Than Prior Year Program:	\$21,835,000	\$0	\$1,269,000	\$0	\$6,224	\$14,342	\$0	\$0	\$0

Capital Budget and Program

H581600 Route 3 Improvements Class: Roads & Bridges FY2021 Council Approved

Project Status

- 1. Current Status Of This Project: New
- 2. Action Taken In Current Fiscal Year: New
- 3. Action Required To Complete This Project: New

Change from Prior Year

- 1. Change in Name or Description: New Project
- 2. Change in Total Project Cost: New Project

Total

- 3. Change in Scope: New Project
- 4. Change in Timing: New Project

Estimated Operating Budget Impact: Over \$3 million per year

\$0

Initial Total Project Cost Estimate

Financial Activity

Encumbered

		Ap	oril 1, 2019	\$0	\$0	\$0				
		Ap	oril 1, 2020	\$0	\$0	\$0				
Prior Year			Prior			Сар	ital Program	(\$000)		Beyond
Project Total	Funding	Project Total	Approval	FY2021	FY2	022 FY2023	FY2024	FY2025	FY2026	6 Years
	General County Bonds	\$0	\$0	\$0		\$0 \$0	\$0	\$0	\$0	\$0
	PPI Fund Bonds	\$19,835,000	\$0	\$1,269,000		\$0 \$6,224	\$12,342	\$0	\$0	\$0
	Hwy Impact Fees Dist 4	\$2,000,000	\$0	\$0		\$0 \$0	\$2,000	\$0	\$0	\$0
\$0	Total	\$21,835,000	\$0	\$1,269,000		\$0 \$6,224	\$14,342	\$0	\$0	\$0
More	(Less) Than Prior Year Program:	\$21,835,000	\$0	\$1,269,000		\$0 \$6,224	\$14,342	\$0	\$0	\$0

Expended

FY 0

Capital Budget and Program

H581700 Safety Improv. on SHA Roads

Class: Roads & Bridges

FY2021 Council Approved

Description

This project provides for the design, rights of way acquisition, and construction of various highway safety improvements o State Highway Administration maintained roads. The improvements will be selected and prioritized in coordination with SHA district office staff.

This project will require funding beyond the program.

Benefit

Prior Year	Dhaca		Prior	Budget		Beyond				
Project Total	Phase	Project Total	Approval	FY2021	FY2022	FY2023	FY2024	FY2025	FY2026	6 Years
	Plans and Engineering	\$192,000	\$0	\$32,000	\$32	\$32	\$32	\$32	\$32	
	Land	\$6,000	\$0	\$1,000	\$1	\$1	\$1	\$1	\$1	
	Construction	\$1,242,000	\$0	\$207,000	\$207	\$207	\$207	\$207	\$207	
	Overhead	\$60,000	\$0	\$10,000	\$10	\$10	\$10	\$10	\$10	
\$0	Total	\$1,500,000	\$0	\$250,000	\$250	\$250	\$250	\$250	\$250	
More	(Less) Than Prior Year Program:	\$1,500,000	\$0	\$250,000	\$250	\$250	\$250	\$250	\$250	Multi-Yr

Capital Budget and Program

H581700 Safety Improv. on SHA Roads Class: Roads & Bridges FY2021 Council Approved

Project Status

- 1. Current Status of This Project: New
- 2. Action Taken in Current Fiscal Year: New
- 3. Action Required to Complete This Project: New

Change from Prior Year

- 1. Change in Name or Description: New Project
- 2. Change in Total Project Cost: New Project

Total

- 3. Change in Scope: New Project
- 4. Change in Timing: New Project

Estimated Operating Budget Impact:

FY

Initial Total Project Cost Estimate

\$0

Financial Activity

Encumbered

		April 1, 2019		\$0	\$0		\$0				
		April 1, 2020		\$0	\$0		\$0				
Prior Year Project Total	Funding	Project Total	Prior Approval	Budget FY2021		FY2022	Capit FY2023	al Program (FY2024	(\$000) FY2025	FY2026	Beyond 6 Years
	General County Bonds	\$1,500,000	\$0	\$250,000		\$250	\$250	\$250	\$250	\$250	
\$0	Total	\$1,500,000	\$0	\$250,000		\$250	\$250	\$250	\$250	\$250	
More (Less) Than Prior Year Program:		\$1,500,000	\$0	\$250,000		\$250	\$250	\$250	\$250	\$250	Multi-Yr

Expended

Capital Budget and Program

H161200 Road Agreement W/T Devlpr

Class: Roads & Bridges

FY2021 Council Approved

Description

This project will be used for the advanced acquisition of rights-of-way and easements for roadway, water, sewer and storm drains, and to provide contract inspection services for developer projects being built under agreement with the county requiring full time inspection. All costs are reimbursed by the developer.

Location

Countywide

Benefit

Provide appropriation authority necessary to complete construction of bonded development infrastructure, acquisition of rights of way, and contractual inspection.

Amendment History

Prior approval has been adjusted to show the closing of jobs on this project.

Prior Year	Phase	Project Total	Prior Approval	Budget FY2021		Beyond				
Project Total					FY2022	FY2023	FY2024	FY2025	FY2026	6 Years
\$170,643	Construction	\$170,643	\$170,643	\$0	\$0	\$0	\$0	\$0	\$0	
\$5,000	Overhead	\$5,000	\$5,000	\$0	\$0	\$0	\$0	\$0	\$0	
\$2,471,562	Other	\$2,471,562	\$2,471,562	\$0	\$0	\$0	\$0	\$0	\$0	
\$2,647,205	Total	\$2,647,205	\$2,647,205	\$0	\$0	\$0	\$0	\$0	\$0	
More (Less) Than Prior Year Program:		\$0	\$0	\$0	\$0	\$0	\$0	\$0	\$0	Multi-Yr

Capital Budget and Program

Council Approved

H161200 Road Agreement W/T Devlpr

.

Project Status

- 1. Current Status Of This Project: Active
- 2. Action Taken In Current Fiscal Year: Multi-Year
- 3. Action Required To Complete This Project: Multi-Year

Change from Prior Year

1. Change in Name or Description: Removed: "the County with a working fund to construct roads, drainage and associated facilities in subdivisions where the developer has failed to build all facilities in accordance with the plans and public works agreement

FY2021

2. Change in Total Project Cost: None

Total

- 3. Change in Scope: None
- 4. Change in Timing: None

Estimated Operating Budget Impact: None

FY 1969

Initial Total Project Cost Estimate

\$1,000,000

Financial Activity

Encumbered

		April 1, 2019		\$0	\$0 \$0			\$0				
		Aj	pril 1, 2020	\$0	\$0	;	\$0					
Prior Year	Franchise e	Price		Budget			Capital Program (\$000)					
Project Total	Funding	Project Total	Approval	FY2021	F	Y2022	FY2023	FY2024	FY2025	FY2026	6 Years	
\$2,647,205	Developer Contribution	\$2,647,205	\$2,647,205	\$0		\$0	\$0	\$0	\$0	\$0		
\$2,647,205	Total	\$2,647,205	\$2,647,205	\$0		\$0	\$0	\$0	\$0	\$0		
More (Less) Than Prior Year Program:		\$0	\$0	\$0		\$0	\$0	\$0	\$0	\$0	Multi-Yr	

Expended

Class: Roads & Bridges

Capital Budget and Program

H346600 Chg Agst R & B Clsd Projects

Class: Roads & Bridges

FY2021 Council Approved

Description

Funds are approved to allow for settlement of claims and items required in project performance phase on roads & bridges capital projects that have been closed out prior to the settlement of the claims.

Available balance from completed projects will be the primary source of funding for this project.

Location

Countywide

Benefit

This fund ensures that claims can be settled in the most expedient manner.

Amendment History

County Council removed \$100,000 via amendment #32 to Bill 28-10. Council removed \$35,000 via amendments #23 and #48 to Bill 31-12.

Prior Year	Phase	Project Total	Prior Approval	Budget FY2021		Beyond				
Project Total					FY2022	FY2023	FY2024	FY2025	FY2026	6 Years
\$57,541	Other	\$57,541	\$57,541	\$0	\$0	\$0	\$0	\$0	\$0	
\$57,541	Total	\$57,541	\$57,541	\$0	\$0	\$0	\$0	\$0	\$0	
More (Less) Than Prior Year Program:		\$0	\$0	\$0	\$0	\$0	\$0	\$0	\$0	Multi-Yr

Capital Budget and Program

Chg Agst R & B Clsd Projects FY2021 **Council Approved** H346600 Class: Roads & Bridges

Project Status

- 1. Current Status Of This Project: Active
- 2. Action Taken In Current Fiscal Year: Multi-Year
- 3. Action Required To Complete This Project: Multi-Year

Change from Prior Year

- 1. Change in Name or Description: None
- 2. Change in Total Project Cost: None
- 3. Change in Scope None
- 4. Change in Timing: None

Estimated Operating Budget Impact: None

Initial Total Project Cost Estimate

FY 1987	\$51,000		Expended	Encumbered	Total
		April 1, 2019	\$0	\$11,911	\$11,911
		April 1, 2020	\$11,911	\$2,296	\$14,207

Prior Year			Prior	Budget		Capital Program (\$000)				
Project Total	Funding	Project Total	Approval	FY2021	FY2022	FY2023	FY2024	FY2025	FY2026	6 Years
\$57,541	General County Bonds	\$57,541	\$57,541	\$0	\$0	\$0	\$0	\$0	\$0	
\$0	General Fund PayGo	\$0	\$0	\$0	\$0	\$0	\$0	\$0	\$0	
\$57,541	Total	\$57,541	\$57,541	\$0	\$0	\$0	\$0	\$0	\$0	
More	(Less) Than Prior Year Program:	\$0	\$0	\$0	\$0	\$0	\$0	\$0	\$0	Multi-Yr

Capital Budget and Program

H512800 MD 214 @ MD 468 Impr

Class: Roads & Bridges

FY2021 Council Approved

Description

This project was reintroduced (formally H4754) for the design, right-of-way acquisition and construction at the intersection of MD 214 and MD 468: Construct an additional lane along northbound MD 468 to provide for a double left turning movement with adequate receiving lanes along westbound MD 214. Construct a left turn lane along westbound MD 214 at MD 468.

This project also includes an additional continuous eastbound vehicular lane and east and west bound bicycle lanes along MD 214.

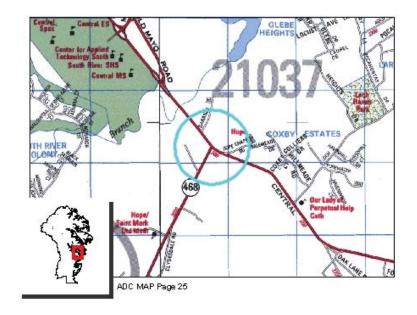
This project is 100% eligible for use of impact fees in District 5.

Benefit

Improved capacity and safety.

Amendment History

Council switched funding sources via amendment #53 to Bill 31-12. County Council removed \$695k via AMD #172 to Bill 29-15. County Council added \$882k via AMD #187 to Bill 29-15.



Prior Year			Prior	Budget	Capital Program (\$000)					Beyond
Project Total	Phase	Project Total	Approval	FY2021	FY2022	FY2023	FY2024	FY2025	FY2026	6 Years
\$858,000	Plans and Engineering	\$858,000	\$858,000	\$0	\$0	\$0	\$0	\$0	\$0	\$0
\$82,000	Land	\$82,000	\$82,000	\$0	\$0	\$0	\$0	\$0	\$0	\$0
\$6,459,000	Construction	\$6,459,000	\$6,459,000	\$0	\$0	\$0	\$0	\$0	\$0	\$0
\$367,000	Overhead	\$367,000	\$367,000	\$0	\$0	\$0	\$0	\$0	\$0	\$0
\$7,766,000	Total	\$7,766,000	\$7,766,000	\$0	\$0	\$0	\$0	\$0	\$0	\$0
More	(Less) Than Prior Year Program:	\$0	\$0	\$0	\$0	\$0	\$0	\$0	\$0	\$0

Capital Budget and Program

H512800 MD 214 @ MD 468 Impr Class: Roads & Bridges FY2021 Council Approved

Project Status

- 1. Current Status Of This Project: Active
- 2. Action Taken In Current Fiscal Year: Performance
- 3. Action Required To Complete This Project: Performance

Change from Prior Year

- 1. Change in Name or Description: None
- 2. Change in Total Project Cost: None
- 3. Change in Scope None
- 4. Change in Timing: None

Estimated Operating Budget Impact: None

Initial Total Project Cost Estimate

FY 2002	\$1,340,000		Expended	Encumbered	Total
		April 1, 2019	\$7,591,116	\$89,467	\$7,680,583
		April 1, 2020	\$7,598,355	\$46,751	\$7,645,106

Prior Year			Prior	Budget	Capital Program (\$000)					Beyond
Project Total	Funding	Project Total	Approval	FY2021	FY2022	FY2023	FY2024	FY2025	FY2026	6 Years
\$293,000	General County Bonds	\$293,000	\$293,000	\$0	\$0	\$0	\$0	\$0	\$0	\$0
\$206,000	Hwy Impact Fee Bonds Dist 5	\$206,000	\$206,000	\$0	\$0	\$0	\$0	\$0	\$0	\$0
\$289,000	General Fund PayGo	\$289,000	\$289,000	\$0	\$0	\$0	\$0	\$0	\$0	\$0
\$6,721,000	Hwy Impact Fees Dist 5	\$6,721,000	\$6,721,000	\$0	\$0	\$0	\$0	\$0	\$0	\$0
\$257,000	Developer Contribution	\$257,000	\$257,000	\$0	\$0	\$0	\$0	\$0	\$0	\$0
\$7,766,000	Total	\$7,766,000	\$7,766,000	\$0	\$0	\$0	\$0	\$0	\$0	\$0
More	(Less) Than Prior Year Program:	\$0	\$0	\$0	\$0	\$0	\$0	\$0	\$0	\$0

Capital Budget and Program

H545900 R & B Project Plan

Class: Roads & Bridges

FY2021 Co.

Council Approved

Description

Funding in this project will be used for preliminary planning and engineering, and cost estimating for proposed future Roads and Bridges capital projects. This is a revolving fund project that will be reimbursed when funds are appropriated for specific capital projects in the future.

Location

Countywide

Benefit

To allow potential projects to be developed at the conceptual design level, impacts identified, cost estimates prepared, and cost/benefit evaluated to determine if the project should proceed.

Amendment History

County Council removed \$300,000 via amendment #73 to Bill 24-09. CC removed \$175,000 via amendment #49 to Bill 31-12. County Council approved County Executive's supplemental AMD #85 to Bill 31-16 adding \$100k in FY17.

Prior Year			Prior Approval	Budget	Capital Program (\$000)					Beyond
Project Total	Phase	Project Total		FY2021	FY2022	FY2023	FY2024	FY2025	FY2026	6 Years
\$638,510	Plans and Engineering	\$264,635	\$264,635	\$0	\$0	\$0	\$0	\$0	\$0	
\$44,025	Overhead	\$28,675	\$28,675	\$0	\$0	\$0	\$0	\$0	\$0	
\$682,535	Total	\$293,310	\$293,310	\$0	\$0	\$0	\$0	\$0	\$0	
More	(Less) Than Prior Year Program:	(\$389,225)	(\$389,225)	\$0	\$0	\$0	\$0	\$0	\$0	Multi-Yr

Capital Budget and Program

H545900 R & B Project Plan

Class: Roads & Bridges

FY2021 Council Approved

Project Status

- 1. Current Status Of This Project: Active
- 2. Action Taken In Current Fiscal Year: Multi-Year
- 3. Action Required To Complete This Project: Multi-Year

Change from Prior Year

- 1. Change in Name or Description: None
- 2. Change in Total Project Cost: None
- 3. Change in Scope None
- 4. Change in Timing: None

Estimated Operating Budget Impact: Indeterminate

Initial Total Project Cost Estimate

FY 2010	\$300,000		Expended	Encumbered	Total
		April 1, 2019	\$413,953	\$66,482	\$480,434
		April 1, 2020	\$93,148	\$6,696	\$99,844

Prior Year			Prior	Budget		Beyond				
Project Total	Funding	Project Total	Approval	FY2021	FY2022	FY2023	FY2024	FY2025	FY2026	6 Years
\$682,535	General Fund PayGo	\$293,310	\$293,310	\$0	\$0	\$0	\$0	\$0	\$0	
\$682,535	Total	\$293,310	\$293,310	\$0	\$0	\$0	\$0	\$0	\$0	
More	(Less) Than Prior Year Program:	(\$389,225)	(\$389,225)	\$0	\$0	\$0	\$0	\$0	\$0	Multi-Yr

Capital Budget and Program

H547800 Brock Bridge/MD 198

Class: Roads & Bridges

FY2021 Council Approved

Description

This project will acquire right-of-way and relocate utilities to reconstruct the existing northbound lane along Brock Bridge Road at MD198 to create separate through lane and right turn lane, modify the signal, and improve drainage at the intersection with MD 198.

This project also includes the construction of an ADA compliant sidewalk extending approx. 500 feet from 241 Brock Bridge Road connecting to the sidewalk being constructed as part of the above intersection improvements.

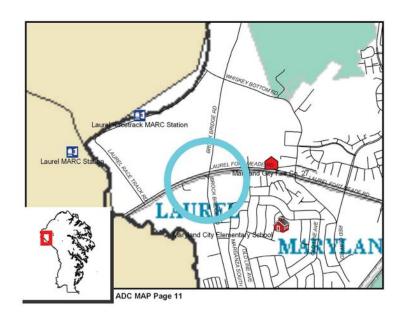
This project is 100% eligible for use of impact fees in District 4.



To support Jessup-Maryland City Small Area Plan (February 2004) transportation recommendations.

Amendment History

County Council removed \$725k of programmed funding via amendment #27 to Bill 46-13, switched funding via AMD #141 to Bill 29-19.



Prior Year			Prior	Budget	Capital Program (\$000)					Beyond
Project Total	Phase	Project Total	Approval	FY2021	FY2022	FY2023	FY2024	FY2025	FY2026	6 Years
\$888,000	Plans and Engineering	\$888,000	\$888,000	\$0	\$0	\$0	\$0	\$0	\$0	\$0
\$1,037,000	Land	\$1,037,000	\$1,037,000	\$0	\$0	\$0	\$0	\$0	\$0	\$0
\$2,759,000	Construction	\$2,759,000	\$2,759,000	\$0	\$0	\$0	\$0	\$0	\$0	\$0
\$191,000	Overhead	\$191,000	\$191,000	\$0	\$0	\$0	\$0	\$0	\$0	\$0
\$4,875,000	Total	\$4,875,000	\$4,875,000	\$0	\$0	\$0	\$0	\$0	\$0	\$0
More	(Less) Than Prior Year Program:	\$0	\$0	\$0	\$0	\$0	\$0	\$0	\$0	\$0

Capital Budget and Program

H547800 Brock Bridge/MD 198 Class: Roads & Bridges FY2021 Council Approved

Project Status

- 1. Current Status Of This Project: Active
- 2. Action Taken In Current Fiscal Year: Design, ROW
- 3. Action Required To Complete This Project: Construction, Performance

Change from Prior Year

- 1. Change in Name or Description: None
- 2. Change in Total Project Cost: None
- 3. Change in Scope None
- 4. Change in Timing: Revised to coordinate with adjacent project, S807701 BB Sewer Replacement.

Estimated Operating Budget Impact: Less than \$100,000 per year

Initial Total Project Cost Estimate

FY 2011	\$2,568,000		Expended	Encumbered	Total
		April 1, 2019	\$831,859	\$491,648	\$1,323,507
		April 1, 2020	\$1,015,300	\$814,212	\$1,829,512

Prior Year			Prior	Budget		Beyond				
Project Total	Funding	Project Total	Approval	FY2021	FY2022	FY2023	FY2024	FY2025	FY2026	6 Years
\$0	General County Bonds	\$0	\$0	\$0	\$0	\$0	\$0	\$0	\$0	\$0
\$4,875,000	Hwy Impact Fees Dist 4	\$4,875,000	\$4,875,000	\$0	\$0	\$0	\$0	\$0	\$0	\$0
\$4,875,000	Total	\$4,875,000	\$4,875,000	\$0	\$0	\$0	\$0	\$0	\$0	\$0
More	e (Less) Than Prior Year Program:	\$0	\$0	\$0	\$0	\$0	\$0	\$0	\$0	\$0

H563800 Odenton Grid Streets

Class: Roads & Bridges

FY2021 Council Approved

Description

This project is to design, acquire rights-of-way, and construct storm drain improvements, and to provide required plans for third party construction of road improvements, pedestrian and bicycle facilities, and streetscape improvements to grid streets within the Odenton Town Center area. Improvements are to be in keeping with Transportation Study for the Odenton Town Center Master Plan (June 2010) prepared in support of the Odenton Town Center Master Plan (December 2009).

Roadway improvements to Hale St. between Town Center Blvd. to Baldwin Rd., Nevada Ave. from Berger St. to Duckens St., Duckens St. from Baldwin Rd. to Town Center Blvd., Dare St. from MD175 to Hale St., Baldwin Rd. from Berger St. to Duckens St., and Berger St. from Baldwin Rd. to Nevada Ave. are included.

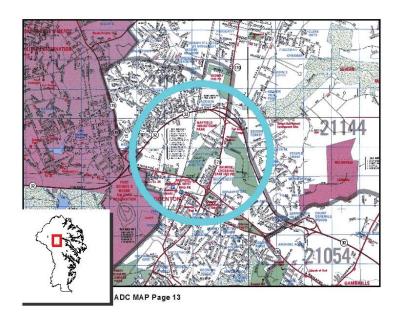
This project is 100% Impact Fee eligible in District 4.

Benefit

Improved Efficiency, Service Expansion and Health/Safety. Construction of the roadway improvements will permit the implementation of Plan recommendations for adjacent land, operation of a one-way grid pattern recommended in the Transportation Study, and create a safe pedestrian environment necessary to support town center development.

Amendment History

Funding switched in FY15 via AMD# 33 to Bill 23-14. Removed funding in FY16, FY17 and FY18 via AMD #43 to Bill 23-14. County Council removed \$915k via AMD #142 to Bill 29-15.



Prior Year		Project Total	Prior Approval	Prior Budget		Capital Program (\$000)				
Project Total	Phase			FY2021	FY2022	FY2023	FY2024	FY2025	FY2026	6 Years
\$733,000	Plans and Engineering	\$733,000	\$733,000	\$0	\$0	\$0	\$0	\$0	\$0	\$0
\$3,200,000	Land	\$3,200,000	\$3,200,000	\$0	\$0	\$0	\$0	\$0	\$0	\$0
\$6,900,000	Construction	\$6,900,000	\$6,900,000	\$0	\$0	\$0	\$0	\$0	\$0	\$0
\$551,000	Overhead	\$551,000	\$551,000	\$0	\$0	\$0	\$0	\$0	\$0	\$0
\$11,384,000	Total	\$11,384,000	\$11,384,000	\$0	\$0	\$0	\$0	\$0	\$0	\$0
More	(Less) Than Prior Year Program:	\$0	\$0	\$0	\$0	\$0	\$0	\$0	\$0	\$0

Capital Budget and Program

H563800 Odenton Grid Streets Class: Roads & Bridges FY2021 Council Approved

Project Status

- 1. Current Status Of This Project: Active
- 2. Action Taken In Current Fiscal Year: Design
- 3. Action Required To Complete This Project: Design, ROW, Construction, Performance

Change from Prior Year

- 1. Change in Name or Description: None
- 2. Change in Total Project Cost: Increase based on most recent cost estimates and fiscal analysis.
- 3. Change in Scope None
- 4. Change in Timing: None

Estimated Operating Budget Impact: Indeterminate

Initial Total Project Cost Estimate

Φ4 070 000

FY 2	015 \$1,378,000			Expended	Encumbered	I otai		
		A	oril 1, 2019	\$272,504	\$264,278	\$536,7	82	
		A	oril 1, 2020	\$338,909	\$205,730	\$544,6	39	
Prior Year Project Total	Funding	Project Total	Prior Approval		dget 2021	FY2022	Capi FY2023	tal Program (FY2024
	Conoral County Pondo	¢ο	ΦΩ		60	0.9	Φ0	0.0

Prior Year	Funding	Project Total	Prior I Approval	Budget		Beyond				
Project Total				FY2021	FY2022	FY2023	FY2024	FY2025	FY2026	6 Years
	General County Bonds	\$0	\$0	\$0	\$0	\$0	\$0	\$0	\$0	\$0
\$0	General Fund PayGo	\$0	\$0	\$0	\$0	\$0	\$0	\$0	\$0	\$0
\$11,384,000	Hwy Impact Fees Dist 4	\$11,384,000	\$11,384,000	\$0	\$0	\$0	\$0	\$0	\$0	\$0
	Other Funding Sources	\$0	\$0	\$0	\$0	\$0	\$0	\$0	\$0	\$0
\$11,384,000	Total	\$11,384,000	\$11,384,000	\$0	\$0	\$0	\$0	\$0	\$0	\$0
More (Less) Than Prior Year Program:		\$0	\$0	\$0	\$0	\$0	\$0	\$0	\$0	\$0

Capital Budget and Program

H569400 Mt. Rd Corridor Revita. Ph 1

Class: Roads & Bridges

FY2021 Council Approved

Description

This project will provide improved vehicular, bicycle, and pedestrian facilities and enhancements along the MD 177 (Mountain Road) corridor between Solley Road and Edwin Raynor Boulevard.

Funding for Phase 1, Catherine Avenue to Edwin Raynor, is requested at this time.

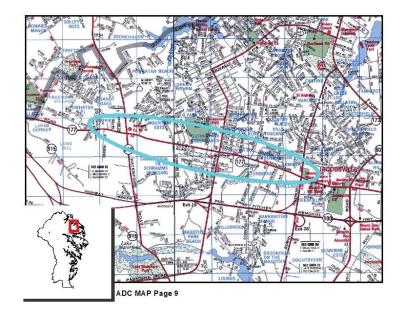
Design, right of way acquisition, and construction for other phases may be funded in a future budget.

Benefit

Improve safety for motorists, bicyclists, and pedestrians along the corridor. Improve aesthetics for area revitalization.

Amendment History

County Council deferred \$3,702k from FY20 to FY21 via AMD #27 & #28 to Bill 29-19.



Prior Year	Phase		Prior Approval	Budget		Beyond				
Project Total		Project Total		FY2021	FY2022	FY2023	FY2024	FY2025	FY2026	6 Years
\$0	Plans and Engineering	\$0	\$0	\$0	\$0	\$0	\$0	\$0	\$0	\$0
\$3,525,000	Land	\$0	\$0	\$0	\$0	\$0	\$0	\$0	\$0	\$0
\$15,786,000	Construction	\$0	\$0	\$0	\$0	\$0	\$0	\$0	\$0	\$0
\$967,000	Overhead	\$0	\$0	\$0	\$0	\$0	\$0	\$0	\$0	\$0
\$2,560,000	Other	\$2,560,000	\$2,560,000	\$0	\$0	\$0	\$0	\$0	\$0	\$0
\$22,838,000	Total	\$2,560,000	\$2,560,000	\$0	\$0	\$0	\$0	\$0	\$0	\$0
More	(Less) Than Prior Year Program:	(\$20,278,000)	\$0	(\$3,702,000)	(\$16,576)	\$0	\$0	\$0	\$0	\$0

Capital Budget and Program

H569400 Mt. Rd Corridor Revita. Ph 1 Class: Roads & Bridges FY2021 Council Approved

Project Status

- 1. Current Status Of This Project: Active
- 2. Action Taken In Current Fiscal Year: Design
- 3. Action Required To Complete This Project: Design, ROW, Construction, Performance

Change from Prior Year

- 1. Change in Name or Description: None
- 2. Change in Total Project Cost: None
- 3. Change in Scope None
- 4. Change in Timing: Deferred construction funding to FY23 based on most current schedule.

Estimated Operating Budget Impact: None

Initial Total Project Cost Estimate

FY 2017	\$22,838,000		Expended	Encumbered	Total
		April 1, 2019	\$21,414	\$1,291,947	\$1,313,362
		April 1, 2020	\$329,433	\$987,856	\$1,317,289

Prior Year			Prior	Budget		Beyond				
Project Total	Funding	Project Total	Approval	FY2021	FY2022	FY2023	FY2024	FY2025	FY2026	6 Years
\$1,976,000	General County Bonds	\$0	\$0	\$0	\$0	\$0	\$0	\$0	\$0	\$0
\$0	General Fund PayGo	\$0	\$0	\$0	\$0	\$0	\$0	\$0	\$0	\$0
\$12,962,000	Hwy Impact Fees Dist 2	\$2,560,000	\$2,560,000	\$0	\$0	\$0	\$0	\$0	\$0	\$0
\$7,900,000	Other State Grants	\$0	\$0	\$0	\$0	\$0	\$0	\$0	\$0	\$0
\$22,838,000	Total	\$2,560,000	\$2,560,000	\$0	\$0	\$0	\$0	\$0	\$0	\$0
More (Less) Than Prior Year Program:		(\$20,278,000)	\$0	(\$3,702,000)	(\$16,576)	\$0	\$0	\$0	\$0	\$0

Capital Budget and Program

H580000 MD Rte 175 Sidewalks

Class: Roads & Bridges

FY2021 Council Approved

Description

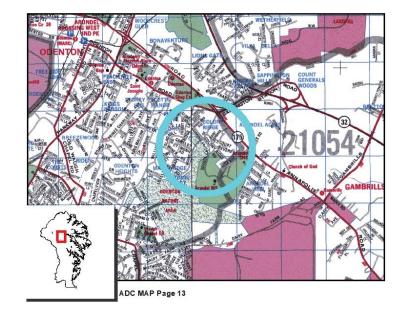
This project funds a County contribution to the State project to design, acquire rights of way, and construct a sidewalk along the south side of MD Rte 175 from the Sappington Station Roundabout to MD Rte 170.

Given the location and nature of this public improvement, available funds from the BRAC Revitalization and Incentive Zone will be the source of funding for this project.

Benefit

Amendment History

County Council created project and added \$1,345k via AMD #142 & #143 to Bill 29-19.



Prior Year	Phase		Prior Approval	Budget	Capital Program (\$000)					Beyond
Project Total		Project Total		FY2021	FY2022	FY2023	FY2024	FY2025	FY2026	6 Years
	Plans and Engineering	\$10,000	\$0	\$10,000	\$0	\$0	\$0	\$0	\$0	\$0
	Construction	\$10,000	\$0	\$10,000	\$0	\$0	\$0	\$0	\$0	\$0
	Overhead	\$1,000	\$0	\$1,000	\$0	\$0	\$0	\$0	\$0	\$0
\$1,345,000	Other	\$1,324,000	\$1,345,000	(\$21,000)	\$0	\$0	\$0	\$0	\$0	\$0
\$1,345,000	Total	\$1,345,000	\$1,345,000	\$0	\$0	\$0	\$0	\$0	\$0	\$0
More (Less) Than Prior Year Program:		\$0	\$0	\$0	\$0	\$0	\$0	\$0	\$0	\$0

Capital Budget and Program

H580000 MD Rte 175 Sidewalks Class: Roads & Bridges FY2021 Council Approved

Project Status

- 1. Current Status Of This Project: Active
- 2. Action Taken In Current Fiscal Year: Design
- 3. Action Required To Complete This Project: Design, ROW, Construction, Performance

Change from Prior Year

- 1. Change in Name or Description: Removed: "This project also includes funding for the \$245,000 of preliminary planning costs initially funded in the Ped Improvement SHA project (H563700).".
- 2. Change in Total Project Cost: None

Total

\$0

- 3. Change in Scope: None
- 4. Change in Timing: None

Estimated Operating Budget Impact: Indeterminate

Initial Total Project Cost Estimate

\$0

Financial Activity

\$0

Encumbered

\$0

		A	pril 1, 2020	\$0 \$0	0 \$0					
Prior Year	Funding		Prior	Budget			Beyond			
Project Total		Project Total	Approval	FY2021	FY2022	FY2023	FY2024	FY2025	FY2026	6 Years
\$1,345,000	Miscellaneous	\$1,345,000	\$1,345,000	\$0	\$0	\$0	\$0	\$0	\$0	\$0
\$1,345,000	Total	\$1,345,000	\$1,345,000	\$0	\$0	\$0	\$0	\$0	\$0	\$0
More (Less) Than Prior Year Program:		\$0	\$0	\$0	\$0	\$0	\$0	\$0	\$0	\$0

Expended

April 1, 2019

FY 0

