# **Roads & Bridges**

| Project Title                         | <u>Page</u> | Project Title                  | <u>Page</u> |
|---------------------------------------|-------------|--------------------------------|-------------|
| AACC B&A Connector                    | 171         | Oakwood/Old Mill Blvd Roundabo | 156         |
| ADA ROW Compliance                    | 134         | O'Connor Rd / Deep Run         | 129         |
| Alley Reconstruction                  | 139         | Odenton Area Sidewalks         | 176         |
| Andover Rd Sight Distance Impr        | 160         | Odenton Grid Streets           | 170         |
| Arundel Mills LDC Roads               | 133         | Parole Transportation Center   | 149         |
| Bridge Const. Placeholder             | 148         | Pasadena Rd Improvements       | 165         |
| Bridge Program Management             | 155         | Ped Improvement - SHA          | 131         |
| Brock Brdg/Ltl Patuxent Bank          | 175         | Pleasant Plains Rd Safety Im   | 158         |
| Brock Bridge/MD 198                   | 169         | Polling House/Rock Branch      | 130         |
| Chesapeake Center Drive               | 118         | R & B Project Plan             | 168         |
| Chg Agst R & B Clsd Projects          | 163         | Race Road - Jessup Village     | 138         |
| Conway Rd/Little Pax River            | 146         | Rd Reconstruction              | 122         |
| <b>Duvall/Outing Access Improveme</b> | 159         | Riva Rd at Gov Bridge Rd       | 166         |
| Furnace Ave Brdg/Deep Run             | 126         | River Dr Stone Revetment       | 157         |
| Gov Bridge Over Pax River             | 136         | Road Agreement W/T Devlpr      | 162         |
| Hanover Road Corridor Imprv           | 172         | Road Resurfacing               | 119         |
| Hanover Road/Deep Run                 | 145         | Route 2 Improvements           | 151         |
| Harwood Rd Brdg/Stocketts Run         | 167         | Route 3 Improvements           | 153         |
| Hwy Sfty Improv (HSI) - Paren         | 121         | Safety Improv. on SHA Roads    | 154         |
| Jacobs Road/Severn Run                | 147         | Severn-Harman Ped Net          | 132         |
| Jennifer Road Shared Use Path         | 152         | Sidewalk/Bikeway Fund          | 124         |
| Jumpers Hole Rd Improvements          | 141         | Solley Road Shared Use Path    | 161         |
| Masonry Reconstruction                | 123         | Tanyard Springs Ln Ext         | 173         |
| McKendree Rd/Lyons Creek              | 135         | Town Cntr To Reece Rd          | 117         |
| MD 170 Widening                       | 140         | Trans Facility Planning        | 127         |
| MD 214 & Loch Haven Road              | 142         | Transit Improvements           | 143         |
| MD 214 @ MD 468 Impr                  | 164         | Transportation Placeholder     | 144         |
| MD Rte 175 Sidewalks                  | 177         | Waugh Chapel Road Improvements | 150         |
| Mgthy Bridge Rd Brdg/Mgthy Riv        | 125         | Wayson Rd/Davidsonville        | 128         |
| Mjr Bridge Rehab (MBR)                | 120         |                                |             |
| Monterey Ave Sidewalk Improv          | 137         |                                |             |
| Mt. Rd Corridor Revita. Ph 1          | 174         |                                |             |

| Projec  | t Class Summary - Pro          | ject Listing  |              |               |              |              |              | Counc        | il Approved  |
|---------|--------------------------------|---------------|--------------|---------------|--------------|--------------|--------------|--------------|--------------|
| Project | Project Title                  | Total         | Prior        | FY2022        | FY2023       | FY2024       | FY2025       | FY2026       | FY2027       |
| Project | Class Roads & Bridges          | s             |              |               |              |              |              |              |              |
| H371200 | Town Cntr To Reece Rd          | \$6,852,746   | \$643,746    | \$326,000     | \$327,000    | \$5,556,000  | \$0          | \$0          | \$0          |
| H474600 | Chesapeake Center Drive        | \$4,440,000   | \$4,811,000  | (\$371,000)   | \$0          | \$0          | \$0          | \$0          | \$0          |
| H478600 | Road Resurfacing               | \$141,947,993 | \$56,204,993 | \$14,868,000  | \$14,175,000 | \$14,175,000 | \$14,175,000 | \$14,175,000 | \$14,175,000 |
| H478700 | Mjr Bridge Rehab (MBR)         | \$7,597,378   | \$3,397,378  | \$700,000     | \$700,000    | \$700,000    | \$700,000    | \$700,000    | \$700,000    |
| H478800 | Hwy Sfty Improv (HSI) - Paren  | \$6,564,124   | \$2,664,124  | \$650,000     | \$650,000    | \$650,000    | \$650,000    | \$650,000    | \$650,000    |
| H478900 | Rd Reconstruction              | \$132,550,240 | \$63,925,240 | \$11,750,000  | \$11,375,000 | \$11,375,000 | \$11,375,000 | \$11,375,000 | \$11,375,000 |
| H479000 | Masonry Reconstruction         | \$9,539,886   | \$3,539,886  | \$1,000,000   | \$1,000,000  | \$1,000,000  | \$1,000,000  | \$1,000,000  | \$1,000,000  |
| H508400 | Sidewalk/Bikeway Fund          | \$5,606,171   | \$2,006,171  | \$1,100,000   | \$500,000    | \$500,000    | \$500,000    | \$500,000    | \$500,000    |
| H534900 | Mgthy Bridge Rd Brdg/Mgthy Riv | \$5,117,000   | \$5,808,000  | (\$691,000)   | \$0          | \$0          | \$0          | \$0          | \$0          |
| H535200 | Furnace Ave Brdg/Deep Run      | \$410,000     | \$1,820,000  | (\$1,410,000) | \$0          | \$0          | \$0          | \$0          | \$0          |
| H539600 | Trans Facility Planning        | \$3,395,616   | \$1,095,616  | \$800,000     | \$300,000    | \$300,000    | \$300,000    | \$300,000    | \$300,000    |
| H546000 | Wayson Rd/Davidsonville        | \$1,920,000   | \$1,984,000  | (\$64,000)    | \$0          | \$0          | \$0          | \$0          | \$0          |
| H561000 | O'Connor Rd / Deep Run         | \$592,000     | \$559,000    | \$33,000      | \$0          | \$0          | \$0          | \$0          | \$0          |
| H561100 | Polling House/Rock Branch      | \$333,000     | \$183,000    | \$150,000     | \$0          | \$0          | \$0          | \$0          | \$0          |
| H563700 | Ped Improvement - SHA          | \$4,754,262   | \$1,754,262  | \$500,000     | \$500,000    | \$500,000    | \$500,000    | \$500,000    | \$500,000    |
| H564000 | Severn-Harman Ped Net          | \$18,721,348  | \$6,221,348  | \$0           | \$2,500,000  | \$2,500,000  | \$2,500,000  | \$2,500,000  | \$2,500,000  |
| H564100 | Arundel Mills LDC Roads        | \$4,842,527   | \$1,842,527  | \$500,000     | \$500,000    | \$500,000    | \$500,000    | \$500,000    | \$500,000    |
| H566600 | ADA ROW Compliance             | \$9,012,815   | \$3,012,815  | \$1,000,000   | \$1,000,000  | \$1,000,000  | \$1,000,000  | \$1,000,000  | \$1,000,000  |
| H566800 | McKendree Rd/Lyons Creek       | \$1,829,000   | \$1,287,000  | \$542,000     | \$0          | \$0          | \$0          | \$0          | \$0          |
| H569500 | Gov Bridge Over Pax River      | \$1,314,000   | \$946,000    | \$0           | \$368,000    | \$0          | \$0          | \$0          | \$0          |
| H569600 | Monterey Ave Sidewalk Improv   | \$3,581,000   | \$1,674,000  | \$1,907,000   | \$0          | \$0          | \$0          | \$0          | \$0          |
| H573100 | Race Road - Jessup Village     | \$24,966,000  | \$14,700,000 | \$0           | \$10,266,000 | \$0          | \$0          | \$0          | \$0          |
| H575400 | Alley Reconstruction           | \$4,223,720   | \$1,223,720  | \$500,000     | \$500,000    | \$500,000    | \$500,000    | \$500,000    | \$500,000    |
| H575500 | MD 170 Widening                | \$5,000,000   | \$0          | \$100,000     | \$4,900,000  | \$0          | \$0          | \$0          | \$0          |
| H575600 | Jumpers Hole Rd Improvements   | \$11,235,000  | \$0          | \$961,000     | \$0          | \$157,000    | \$10,117,000 | \$0          | \$0          |
| H575700 | MD 214 & Loch Haven Road       | \$14,215,000  | \$1,795,000  | \$0           | \$3,607,000  | \$8,813,000  | \$0          | \$0          | \$0          |
| H578400 | Transit Improvements           | \$400,000     | \$100,000    | \$50,000      | \$50,000     | \$50,000     | \$50,000     | \$50,000     | \$50,000     |
| H578500 | Transportation Placeholder     | \$8,434,000   | \$0          | \$0           | \$8,434,000  | \$0          | \$0          | \$0          | \$0          |

| Projec  | t Class Summary - Proj         | ect Listing  |              |             |              |              |             | Counc       | il Approved |
|---------|--------------------------------|--------------|--------------|-------------|--------------|--------------|-------------|-------------|-------------|
| Project | Project Title                  | Total        | Prior        | FY2022      | FY2023       | FY2024       | FY2025      | FY2026      | FY2027      |
| H580800 | Hanover Road/Deep Run          | \$192,000    | \$149,000    | \$43,000    | \$0          | \$0          | \$0         | \$0         | \$0         |
| H580900 | Conway Rd/Little Pax River     | \$440,000    | \$390,000    | \$50,000    | \$0          | \$0          | \$0         | \$0         | \$0         |
| H581000 | Jacobs Road/Severn Run         | \$232,000    | \$189,000    | \$0         | \$43,000     | \$0          | \$0         | \$0         | \$0         |
| H581100 | Bridge Const. Placeholder      | \$37,500,000 | \$0          | \$0         | \$7,500,000  | \$7,500,000  | \$7,500,000 | \$7,500,000 | \$7,500,000 |
| H581200 | Parole Transportation Center   | \$14,175,000 | \$882,000    | \$2,600,000 | \$10,693,000 | \$0          | \$0         | \$0         | \$0         |
| H581300 | Waugh Chapel Road Improvement  | \$13,921,000 | \$1,061,000  | \$0         | \$603,000    | \$12,257,000 | \$0         | \$0         | \$0         |
| H581400 | Route 2 Improvements           | \$15,838,000 | \$1,306,000  | \$0         | \$1,307,000  | \$13,225,000 | \$0         | \$0         | \$0         |
| H581500 | Jennifer Road Shared Use Path  | \$2,275,000  | \$341,000    | \$41,000    | \$1,893,000  | \$0          | \$0         | \$0         | \$0         |
| H581600 | Route 3 Improvements           | \$21,145,000 | \$1,269,000  | \$0         | \$6,224,000  | \$13,652,000 | \$0         | \$0         | \$0         |
| H581700 | Safety Improv. on SHA Roads    | \$1,750,000  | \$250,000    | \$250,000   | \$250,000    | \$250,000    | \$250,000   | \$250,000   | \$250,000   |
| H583400 | Bridge Program Management      | \$600,000    | \$0          | \$100,000   | \$100,000    | \$100,000    | \$100,000   | \$100,000   | \$100,000   |
| H583500 | Oakwood/Old Mill Blvd Roundabo | \$2,923,000  | \$0          | \$370,000   | \$12,000     | \$2,541,000  | \$0         | \$0         | \$0         |
| H583600 | River Dr Stone Revetment       | \$2,390,000  | \$0          | \$2,390,000 | \$0          | \$0          | \$0         | \$0         | \$0         |
| H583700 | Pleasant Plains Rd Safety Im   | \$2,959,000  | \$0          | \$307,000   | \$842,000    | \$1,810,000  | \$0         | \$0         | \$0         |
| H583800 | Duvall/Outing Access Improveme | \$5,544,000  | \$0          | \$738,000   | \$369,000    | \$853,000    | \$3,584,000 | \$0         | \$0         |
| H583900 | Andover Rd Sight Distance Impr | \$1,519,000  | \$0          | \$1,519,000 | \$0          | \$0          | \$0         | \$0         | \$0         |
| H584000 | Solley Road Shared Use Path    | \$2,594,000  | \$0          | \$0         | \$0          | \$0          | \$660,000   | \$0         | \$1,934,000 |
| H161200 | Road Agreement W/T Devlpr      | \$2,647,205  | \$2,647,205  | \$0         | \$0          | \$0          | \$0         | \$0         | \$0         |
| H346600 | Chg Agst R & B Clsd Projects   | \$57,541     | \$57,541     | \$0         | \$0          | \$0          | \$0         | \$0         | \$0         |
| H512800 | MD 214 @ MD 468 Impr           | \$7,766,000  | \$7,766,000  | \$0         | \$0          | \$0          | \$0         | \$0         | \$0         |
| H525700 | Pasadena Rd Improvements       | \$4,315,408  | \$4,315,408  | \$0         | \$0          | \$0          | \$0         | \$0         | \$0         |
| H529700 | Riva Rd at Gov Bridge Rd       | \$6,195,750  | \$6,379,750  | (\$184,000) | \$0          | \$0          | \$0         | \$0         | \$0         |
| H535100 | Harwood Rd Brdg/Stocketts Run  | \$3,079,000  | \$3,079,000  | \$0         | \$0          | \$0          | \$0         | \$0         | \$0         |
| H545900 | R & B Project Plan             | \$293,310    | \$293,310    | \$0         | \$0          | \$0          | \$0         | \$0         | \$0         |
| H547800 | Brock Bridge/MD 198            | \$4,875,000  | \$4,875,000  | \$0         | \$0          | \$0          | \$0         | \$0         | \$0         |
| H563800 | Odenton Grid Streets           | \$11,384,000 | \$11,384,000 | \$0         | \$0          | \$0          | \$0         | \$0         | \$0         |
| H563900 | AACC B&A Connector             | \$1,132,592  | \$1,132,592  | \$0         | \$0          | \$0          | \$0         | \$0         | \$0         |
| H566700 | Hanover Road Corridor Imprv    | \$12,208,000 | \$12,208,000 | \$0         | \$0          | \$0          | \$0         | \$0         | \$0         |
| H566900 | Tanyard Springs Ln Ext         | \$1,750,000  | \$1,750,000  | \$0         | \$0          | \$0          | \$0         | \$0         | \$0         |
|         | - <del>-</del>                 |              |              |             |              |              |             |             |             |

| Project Class Summary - Project Listing Council Approved |               |               |              |              |               |              |              |              |  |  |  |
|--|---------------|---------------|--------------|--------------|---------------|--------------|--------------|--------------|--|--|--|
| Project Project Title                                    | Total         | Prior         | FY2022       | FY2023       | FY2024        | FY2025       | FY2026       | FY2027       |  |  |  |
| H569400 Mt. Rd Corridor Revita. Ph 1                     | \$2,560,000   | \$2,560,000   | \$0          | \$0          | \$0           | \$0          | \$0          | \$0          |  |  |  |
| H575300 Brock Brdg/Ltl Patuxent Bank                     | \$2,274,000   | \$2,274,000   | \$0          | \$0          | \$0           | \$0          | \$0          | \$0          |  |  |  |
| H579700 Odenton Area Sidewalks                           | \$2,577,000   | \$2,577,000   | \$0          | \$0          | \$0           | \$0          | \$0          | \$0          |  |  |  |
| H580000 MD Rte 175 Sidewalks                             | \$1,345,000   | \$1,345,000   | \$0          | \$0          | \$0           | \$0          | \$0          | \$0          |  |  |  |
| Total Roads & Bridges                                    | \$629.851.631 | \$253.679.631 | \$43.125.000 | \$91.488.000 | \$100,464,000 | \$55.961.000 | \$41.600.000 | \$43.534.000 |  |  |  |

| <b>Project Class Summary - F</b> | unding Detail | l             |              |              |               |              | Counc        | il Approved  |
|----------------------------------|---------------|---------------|--------------|--------------|---------------|--------------|--------------|--------------|
|                                  | Total         | Prior         | FY2022       | FY2023       | FY2024        | FY2025       | FY2026       | FY2027       |
| Project Class Roads & Bridges    |               |               |              |              |               |              |              |              |
| Bonds                            |               |               |              |              |               |              |              |              |
| General County Bonds             | \$295,397,040 | \$86,812,040  | \$30,540,000 | \$33,235,000 | \$41,853,000  | \$40,197,000 | \$30,980,000 | \$31,780,000 |
| Hwy Impact Fee Bonds Dist 1      | \$21,000      | \$21,000      | \$0          | \$0          | \$0           | \$0          | \$0          | \$0          |
| Hwy Impact Fee Bonds Dist 5      | \$206,000     | \$206,000     | \$0          | \$0          | \$0           | \$0          | \$0          | \$0          |
| PPI Fund Bonds                   | \$75,000,000  | \$4,518,000   | \$2,970,000  | \$34,522,000 | \$32,990,000  | \$0          | \$0          | \$0          |
| Bonds                            | \$370,624,040 | \$91,557,040  | \$33,510,000 | \$67,757,000 | \$74,843,000  | \$40,197,000 | \$30,980,000 | \$31,780,000 |
| PayGo                            |               |               |              |              |               |              |              |              |
| General Fund PayGo               | \$63,542,926  | \$52,301,926  | \$5,500,000  | \$2,511,000  | \$770,000     | \$820,000    | \$820,000    | \$820,000    |
| PayGo                            | \$63,542,926  | \$52,301,926  | \$5,500,000  | \$2,511,000  | \$770,000     | \$820,000    | \$820,000    | \$820,000    |
| Impact Fees                      |               |               |              |              |               |              |              |              |
| Hwy Impact Fees Dist 1           | \$22,035,750  | \$17,084,400  | (\$480,650)  | \$5,227,000  | \$205,000     | \$0          | \$0          | \$0          |
| Hwy Impact Fees Dist 2           | \$12,293,000  | \$4,155,000   | \$738,000    | \$369,000    | \$853,000     | \$4,244,000  | \$0          | \$1,934,000  |
| Hwy Impact Fees Dist 3           | \$8,372,000   | \$4,219,000   | \$961,000    | \$735,000    | \$157,000     | \$1,500,000  | \$800,000    | \$0          |
| Hwy Impact Fees Dist 4           | \$34,342,346  | \$23,100,346  | \$302,000    | \$3,589,000  | \$7,351,000   | \$0          | \$0          | \$0          |
| Hwy Impact Fees Dist 5           | \$8,241,000   | \$7,241,000   | \$0          | \$200,000    | \$600,000     | \$200,000    | \$0          | \$0          |
| Hwy Impact Fees Dist 6           | \$11,850,000  | \$9,750,000   | \$0          | \$2,100,000  | \$0           | \$0          | \$0          | \$0          |
| Impact Fees                      | \$97,134,096  | \$65,549,746  | \$1,520,350  | \$12,220,000 | \$9,166,000   | \$5,944,000  | \$800,000    | \$1,934,000  |
| Grants & Aid                     |               |               |              |              |               |              |              |              |
| Fed Bridge Repair Prgm           | \$34,717,000  | \$5,451,000   | (\$734,000)  | \$6,000,000  | \$6,000,000   | \$6,000,000  | \$6,000,000  | \$6,000,000  |
| Other Fed Grants                 | \$370,000     | \$370,000     | \$0          | \$0          | \$0           | \$0          | \$0          | \$0          |
| Other State Grants               | \$8,978,111   | \$1,503,111   | \$790,000    | \$0          | \$6,685,000   | \$0          | \$0          | \$0          |
| Grants & Aid                     | \$44,065,111  | \$7,324,111   | \$56,000     | \$6,000,000  | \$12,685,000  | \$6,000,000  | \$6,000,000  | \$6,000,000  |
| Other                            |               |               |              |              |               |              |              |              |
| Developer Contribution           | \$6,047,855   | \$5,764,205   | \$283,650    | \$0          | \$0           | \$0          | \$0          | \$0          |
| Other Funding Sources            | \$3,409,000   | \$1,502,000   | \$1,907,000  | \$0          | \$0           | \$0          | \$0          | \$0          |
| Miscellaneous                    | \$1,533,000   | \$1,685,000   | (\$152,000)  | \$0          | \$0           | \$0          | \$0          | \$0          |
| Bond Premium                     | \$19,931,000  | \$19,931,000  | \$0          | \$0          | \$0           | \$0          | \$0          | \$0          |
| Video Lottery Impact Aid         | \$23,563,875  | \$8,063,875   | \$500,000    | \$3,000,000  | \$3,000,000   | \$3,000,000  | \$3,000,000  | \$3,000,000  |
| Natl. Bus Park Tax Dist          | \$728         | \$728         | \$0          | \$0          | \$0           | \$0          | \$0          | \$0          |
| Other                            | \$54,485,458  | \$36,946,808  | \$2,538,650  | \$3,000,000  | \$3,000,000   | \$3,000,000  | \$3,000,000  | \$3,000,000  |
| Roads & Bridges                  | \$629,851,631 | \$253,679,631 | \$43,125,000 | \$91,488,000 | \$100,464,000 | \$55,961,000 | \$41,600,000 | \$43,534,000 |

#### H371200 Town Cntr To Reece Rd

### Class: Roads & Bridges

### FY2022 Council Approved

### **Description**

Recognized in the General Development Plan, this project creates a .23 mile link from Reece Road to Town Center Boulevard constructed through Fort Meade property, including improvements to Town Center Boulevard from Jacobs Road to Pine Cove Ave. This link is needed to complete a new road linking Fort Meade North at Reece Road with the MARC train station at Annapolis Road. The Seven Oaks community and communities to the north using Reece Road will have more direct access to the MARC station and the future Odenton Town Center development.

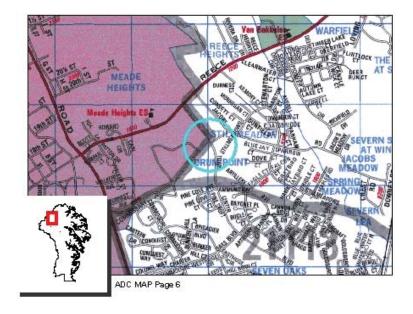
The project is 100% impact fee eligible in District 4 and District 1.

#### **Benefit**

Improved safety and additional roadway capacity.

### **Amendment History**

County Council deleted \$1,840,000 of prior approved funds via amendment #19 to Bill 29-05.



| Prior Year    |                                 |               | Prior      | Budget    |           | Capital Program (\$000) |        |        |        |         |
|---------------|---------------------------------|---------------|------------|-----------|-----------|-------------------------|--------|--------|--------|---------|
| Project Total | Phase                           | Project Total | Approval   | FY2022    | FY2023    | FY2024                  | FY2025 | FY2026 | FY2027 | 6 Years |
| \$437,130     | Plans and Engineering           | \$750,130     | \$437,130  | \$313,000 | \$0       | \$0                     | \$0    | \$0    | \$0    | \$0     |
| \$219,170     | Land                            | \$300,170     | (\$13,830) | \$0       | \$314     | \$0                     | \$0    | \$0    | \$0    | \$0     |
| \$5,323,679   | Construction                    | \$5,532,679   | \$190,679  | \$0       | \$0       | \$5,342                 | \$0    | \$0    | \$0    | \$0     |
| \$237,767     | Overhead                        | \$269,767     | \$29,767   | \$13,000  | \$13      | \$214                   | \$0    | \$0    | \$0    | \$0     |
| \$6,217,746   | Total                           | \$6,852,746   | \$643,746  | \$326,000 | \$327     | \$5,556                 | \$0    | \$0    | \$0    | \$0     |
| More          | (Less) Than Prior Year Program: | \$635,000     | \$0        | \$84,000  | (\$5,005) | \$5,556                 | \$0    | \$0    | \$0    | \$0     |

## **Capital Budget and Program**

H371200 Town Cntr To Reece Rd Class: Roads & Bridges FY2022 Council Approved

#### **Project Status**

- 1. Current Status Of This Project: Active
- 2. Action Taken In Current Fiscal Year: Design
- 3. Action Required To Complete This Project: Design, Right of Way, Construction, Performance

#### **Change from Prior Year**

- 1. Change in Name or Description: None
- 2. Change in Total Project Cost: Increased due to current cost estimates and fiscal analysis.
- 3. Change in Scope: None
- 4. Change in Timing: Deferred construction funding to FY24

Estimated Operating Budget Impact: Less than \$100,000 per year

#### **Initial Total Project Cost Estimate**

| FY 1989 | \$1,000 |               | Expended  | Encumbered | Total     |
|---------|---------|---------------|-----------|------------|-----------|
|         |         | April 1, 2020 | \$4,324   | \$123,074  | \$127,398 |
|         |         | April 1, 2021 | \$147,185 | \$381      | \$147,566 |

| Prior Year    |                                   |               | Prior     | Budget    |           | Capital Program (\$000) |        |        |        |         |
|---------------|-----------------------------------|---------------|-----------|-----------|-----------|-------------------------|--------|--------|--------|---------|
| Project Total | Funding                           | Project Total | Approval  | FY2022    | FY2023    | FY2024                  | FY2025 | FY2026 | FY2027 | 6 Years |
| \$0           | General County Bonds              | \$0           | \$0       | \$0       | \$0       | \$0                     | \$0    | \$0    | \$0    | \$0     |
| \$643,800     | Hwy Impact Fees Dist 1            | \$642,400     | \$86,400  | \$24,000  | \$327     | \$205                   | \$0    | \$0    | \$0    | \$0     |
| \$5,573,946   | Hwy Impact Fees Dist 4            | \$6,210,346   | \$557,346 | \$302,000 | \$0       | \$5,351                 | \$0    | \$0    | \$0    | \$0     |
| \$6,217,746   | Total                             | \$6,852,746   | \$643,746 | \$326,000 | \$327     | \$5,556                 | \$0    | \$0    | \$0    | \$0     |
| More          | e (Less) Than Prior Year Program: | \$635,000     | \$0       | \$84,000  | (\$5,005) | \$5,556                 | \$0    | \$0    | \$0    | \$0     |

## **Capital Budget and Program**

### H474600 Chesapeake Center Drive

Class: Roads & Bridges

FY2022 Council Approved

### **Description**

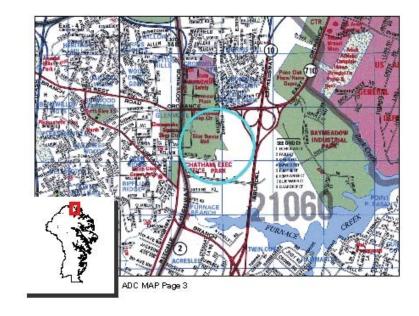
This project provides a connection from Ordnance Road to Dover Road establishing an alternative route for patrons of the Chesapeake Center and for general traffic in the vicinity.

This project is 100% eligible for use of Impact Fees in District 1.

#### **Benefit**

Improved roadway capacity and safety.

### **Amendment History**



| Prior Year    |                                 |               | Prior       | Prior Budget |        | Capital Program (\$000) |        |        |        |         |
|---------------|---------------------------------|---------------|-------------|--------------|--------|-------------------------|--------|--------|--------|---------|
| Project Total | Phase                           | Project Total | Approval    | FY2022       | FY2023 | FY2024                  | FY2025 | FY2026 | FY2027 | 6 Years |
| \$245,000     | Plans and Engineering           | \$245,000     | \$245,000   | \$0          | \$0    | \$0                     | \$0    | \$0    | \$0    | \$0     |
| \$154,000     | Land                            | \$154,000     | \$154,000   | \$0          | \$0    | \$0                     | \$0    | \$0    | \$0    | \$0     |
| \$4,162,000   | Construction                    | \$3,806,000   | \$4,162,000 | (\$356,000)  | \$0    | \$0                     | \$0    | \$0    | \$0    | \$0     |
| \$250,000     | Overhead                        | \$235,000     | \$250,000   | (\$15,000)   | \$0    | \$0                     | \$0    | \$0    | \$0    | \$0     |
| \$4,811,000   | Total                           | \$4,440,000   | \$4,811,000 | (\$371,000)  | \$0    | \$0                     | \$0    | \$0    | \$0    | \$0     |
| More          | (Less) Than Prior Year Program: | (\$371,000)   | \$0         | (\$371,000)  | \$0    | \$0                     | \$0    | \$0    | \$0    | \$0     |

## **Capital Budget and Program**

H474600 Chesapeake Center Drive Class: Roads & Bridges FY2022 Council Approved

#### **Project Status**

- 1. Current Status Of This Project: Active
- 2. Action Taken In Current Fiscal Year: Performance
- 3. Action Required To Complete This Project: Performance

#### **Change from Prior Year**

- 1. Change in Name or Description: None
- 2. Change in Total Project Cost: Decreased based on actual costs and fiscal analysis.
- 3. Change in Scope: None
- 4. Change in Timing: None

Estimated Operating Budget Impact: Less than \$100,000 per year

#### **Initial Total Project Cost Estimate**

#### **Financial Activity**

| FY 1998 | \$2,000 |               | Expended    | Encumbered | Total       |
|---------|---------|---------------|-------------|------------|-------------|
|         |         | April 1, 2020 | \$4,080,963 | \$515,510  | \$4,596,473 |

**April 1, 2021** \$4,386,872 \$30,128 \$4,417,000

| Prior Year    |                                   |               | Prior<br>Approval | Budget      |        | Beyond |        |        |        |         |
|---------------|-----------------------------------|---------------|-------------------|-------------|--------|--------|--------|--------|--------|---------|
| Project Total | Funding                           | Project Total |                   | FY2022      | FY2023 | FY2024 | FY2025 | FY2026 | FY2027 | 6 Years |
| \$0           | General County Bonds              | \$0           | \$0               | \$0         | \$0    | \$0    | \$0    | \$0    | \$0    | \$0     |
| \$21,000      | Hwy Impact Fee Bonds Dist 1       | \$21,000      | \$21,000          | \$0         | \$0    | \$0    | \$0    | \$0    | \$0    | \$0     |
| \$4,790,000   | Hwy Impact Fees Dist 1            | \$4,419,000   | \$4,790,000       | (\$371,000) | \$0    | \$0    | \$0    | \$0    | \$0    | \$0     |
| \$4,811,000   | Total                             | \$4,440,000   | \$4,811,000       | (\$371,000) | \$0    | \$0    | \$0    | \$0    | \$0    | \$0     |
| More          | e (Less) Than Prior Year Program: | (\$371,000)   | \$0               | (\$371,000) | \$0    | \$0    | \$0    | \$0    | \$0    | \$0     |

## **Capital Budget and Program**

H478600 Road Resurfacing

Class: Roads & Bridges

FY2022 Council Approved

### **Description**

Funds are requested for resurfacing, preventative and routine maintenance of County roads and ancillary related work.

### Location

Countywide

#### **Benefit**

Extended useful life of roadway infrastructure.

### **Amendment History**

Prior approval has been adjusted to show the combination of H467400, Rd Resurfacing 98. Prior approval has been adjusted to show the closing of jobs on this project. County Council removed \$200k via AMD #24 to Bill 16-03, prior approval was increased by \$172k by Bill # 74-04. County Council removed \$900k via AMD #61 to Bill 29-15, \$325k/year in the prgm via AMD #96 to Bill 29-15, and switched \$435k in funding via AMD #156 to Bill 29-19.Bill 100-20 prior approval was decreased by \$193k

| Prior Year    |                                 |               | Prior          | Budget       | Capital Program (\$000) |          |          |          |          | Beyond   |
|---------------|---------------------------------|---------------|----------------|--------------|-------------------------|----------|----------|----------|----------|----------|
| Project Total | Phase                           | Project Total | Approval       | FY2022       | FY2023                  | FY2024   | FY2025   | FY2026   | FY2027   | 6 Years  |
| 3129,112,480  | Construction                    | 3136,511,169  | \$53,339,169   | \$14,297,000 | \$13,775                | \$13,775 | \$13,775 | \$13,775 | \$13,775 |          |
| \$6,569,230   | Overhead                        | \$5,436,823   | \$2,865,823    | \$571,000    | \$400                   | \$400    | \$400    | \$400    | \$400    |          |
| 3135,681,710  | Total                           | 3141,947,992  | \$56,204,992   | \$14,868,000 | \$14,175                | \$14,175 | \$14,175 | \$14,175 | \$14,175 |          |
| More          | (Less) Than Prior Year Program: | \$6,266,282   | (\$11,101,718) | \$1,193,000  | \$500                   | \$500    | \$500    | \$500    | \$14,175 | Multi-Yr |

## **Capital Budget and Program**

**Council Approved** 

#### H478600 Road Resurfacing

#### 7770000 Itoud Itoudiluoiii

**Project Status** 

### 1. Current Status Of This Project: Active

,

2. Action Taken In Current Fiscal Year: Multi-Year

3. Action Required To Complete This Project: Multi-Year

### **Change from Prior Year**

- 1. Change in Name or Description: None
- 2. Change in Total Project Cost: Increase due to inflation, backlog and addressing Bill 100-20. Added FY27 funding.

FY2022

- 3. Change in Scope: None
- 4. Change in Timing: None

Estimated Operating Budget Impact: Potential savings/cost avoidance

#### **Initial Total Project Cost Estimate**

#### **Financial Activity**

Class: Roads & Bridges

| FY 1999 | \$18,000,000 |   |               | Expended     | Encumbered  | Total        |
|---------|--------------|---|---------------|--------------|-------------|--------------|
|         |              | Α | April 1, 2020 | \$35,564,525 | \$8,993,376 | \$44,557,901 |
|         |              | A | April 1, 2021 | \$40,503,478 | \$9,706,419 | \$50,209,897 |

| Prior Year    |                                   | Project Total | Prior<br>Approval | Budget       |          | Capital Program (\$000) |          |          |          |          |
|---------------|-----------------------------------|---------------|-------------------|--------------|----------|-------------------------|----------|----------|----------|----------|
| Project Total | Funding                           |               |                   | FY2022       | FY2023   | FY2024                  | FY2025   | FY2026   | FY2027   | 6 Years  |
| \$85,537,865  | General County Bonds              | \$98,560,154  | \$19,373,154      | \$12,178,000 | \$12,339 | \$13,705                | \$13,655 | \$13,655 | \$13,655 |          |
| \$33,207,006  | General Fund PayGo                | \$36,451,000  | \$30,085,000      | \$2,500,000  | \$1,836  | \$470                   | \$520    | \$520    | \$520    |          |
| \$1,305,111   | Other State Grants                | \$1,305,111   | \$1,115,111       | \$190,000    | \$0      | \$0                     | \$0      | \$0      | \$0      |          |
| \$15,631,000  | Bond Premium                      | \$5,631,000   | \$5,631,000       | \$0          | \$0      | \$0                     | \$0      | \$0      | \$0      |          |
| \$728         | Natl. Bus Park Tax Dist           | \$728         | \$728             | \$0          | \$0      | \$0                     | \$0      | \$0      | \$0      |          |
| \$135,681,710 | Total                             | \$141,947,993 | \$56,204,993      | \$14,868,000 | \$14,175 | \$14,175                | \$14,175 | \$14,175 | \$14,175 |          |
| More          | e (Less) Than Prior Year Program: | \$6,266,283   | (\$11,101,717)    | \$1,193,000  | \$500    | \$500                   | \$500    | \$500    | \$14,175 | Multi-Yr |

## **Capital Budget and Program**

H478700 Mjr Bridge Rehab (MBR)

Class: Roads & Bridges

FY2022 Council Approved

### **Description**

This project will perform substantial rehabilitation necessary to maintain the structural integrity of bridges throughout the County.

## Location

## Countywide

#### **Benefit**

Extended useful life of roadway infrastructure.

### **Amendment History**

Prior approval has been adjusted to show the combination of H4672, Major Brdg Rehab 98. Prior approval has been adjusted to show the closing of jobs on this project. Prior approved was decreased by \$110k in Council Bill #72-08. Removed \$200,000 via AMD #40 to Bill 23-14.

| Prior Year    |                                 |               | Prior       | Budget    |        | Capital Program (\$000) |        |        |        |          |
|---------------|---------------------------------|---------------|-------------|-----------|--------|-------------------------|--------|--------|--------|----------|
| Project Total | Phase                           | Project Total | Approval    | FY2022    | FY2023 | FY2024                  | FY2025 | FY2026 | FY2027 | 6 Years  |
| \$1,861,574   | Plans and Engineering           | \$1,971,663   | \$825,663   | \$191,000 | \$191  | \$191                   | \$191  | \$191  | \$191  |          |
| \$20,632      | Land                            | \$21,632      | \$15,632    | \$1,000   | \$1    | \$1                     | \$1    | \$1    | \$1    |          |
| \$4,841,817   | Construction                    | \$5,322,817   | \$2,436,817 | \$481,000 | \$481  | \$481                   | \$481  | \$481  | \$481  |          |
| \$362,522     | Overhead                        | \$386,074     | \$224,074   | \$27,000  | \$27   | \$27                    | \$27   | \$27   | \$27   |          |
| (\$104,810)   | Other                           | (\$104,810)   | (\$104,810) | \$0       | \$0    | \$0                     | \$0    | \$0    | \$0    |          |
| \$6,981,736   | Total                           | \$7,597,378   | \$3,397,378 | \$700,000 | \$700  | \$700                   | \$700  | \$700  | \$700  |          |
| More          | (Less) Than Prior Year Program: | \$615,642     | (\$84,358)  | \$0       | \$0    | \$0                     | \$0    | \$0    | \$700  | Multi-Yr |

## **Capital Budget and Program**

H478700 Mjr Bridge Rehab (MBR) Class: Roads & Bridges FY2022 Council Approved

#### **Project Status**

1. Current Status Of This Project: Active

2. Action Taken In Current Fiscal Year: Multi-Year

3. Action Required To Complete This Project: Multi-Year

#### **Change from Prior Year**

1. Change in Name or Description: None

2. Change in Total Project Cost: Added FY27 funding.

3. Change in Scope: None

4. Change in Timing: None

Estimated Operating Budget Impact: Potential savings/cost avoidance

#### **Initial Total Project Cost Estimate**

| FY 1999 | \$1,200,000 |               | Expended    | Encumbered | Total       |
|---------|-------------|---------------|-------------|------------|-------------|
|         |             | April 1, 2020 | \$1,497,297 | \$578,280  | \$2,075,577 |
|         |             | April 1, 2021 | \$2,128,393 | \$657,153  | \$2,785,546 |

| Prior Year    |                                 |               | Prior       | Budget    | Capital Program (\$000) |        |        |        |        | Beyond   |
|---------------|---------------------------------|---------------|-------------|-----------|-------------------------|--------|--------|--------|--------|----------|
| Project Total | Funding                         | Project Total | Approval    | FY2022    | FY2023                  | FY2024 | FY2025 | FY2026 | FY2027 | 6 Years  |
| \$6,981,736   | General County Bonds            | \$7,597,378   | \$3,397,378 | \$700,000 | \$700                   | \$700  | \$700  | \$700  | \$700  |          |
| \$6,981,736   | Total                           | \$7,597,378   | \$3,397,378 | \$700,000 | \$700                   | \$700  | \$700  | \$700  | \$700  |          |
| More          | (Less) Than Prior Year Program: | \$615,642     | (\$84,358)  | \$0       | \$0                     | \$0    | \$0    | \$0    | \$700  | Multi-Yr |

## **Capital Budget and Program**

H478800 Hwy Sfty Improv (HSI) - Paren

Class: Roads & Bridges

FY2022 Council Approved

### **Description**

This project provides for design and construction of various Highway Safety Improvements. These improvements are selected based on a combination of traffic accident statistics and road geometrics.

### Location

## Countywide

#### **Benefit**

This program is intended to do small scale spot improvements to improve road capacity and safety.

### **Amendment History**

County Council added \$250k via amendment # 94 to Bill # 34-99. Prior approval has been adjusted to show the combination of H4671, Hgwy Sfty Improv 98. Prior approval has been adjusted to show the closing of jobs on this project. Removed \$350,000 via AMD #37 to Bill 23-14.

| Prior Year    |                                 |               | Prior       | Budget    | Capital Program (\$000) |        |        |        |        | Beyond   |
|---------------|---------------------------------|---------------|-------------|-----------|-------------------------|--------|--------|--------|--------|----------|
| Project Total | Phase                           | Project Total | Approval    | FY2022    | FY2023                  | FY2024 | FY2025 | FY2026 | FY2027 | 6 Years  |
| \$1,337,866   | Plans and Engineering           | \$1,253,156   | \$251,156   | \$167,000 | \$167                   | \$167  | \$167  | \$167  | \$167  |          |
| \$236,349     | Land                            | \$238,349     | \$226,349   | \$2,000   | \$2                     | \$2    | \$2    | \$2    | \$2    |          |
| \$4,588,766   | Construction                    | \$4,741,530   | \$2,005,530 | \$456,000 | \$456                   | \$456  | \$456  | \$456  | \$456  |          |
| \$351,936     | Overhead                        | \$331,088     | \$181,088   | \$25,000  | \$25                    | \$25   | \$25   | \$25   | \$25   |          |
| \$0           | Other                           | \$0           | \$0         | \$0       | \$0                     | \$0    | \$0    | \$0    | \$0    |          |
| \$6,514,916   | Total                           | \$6,564,124   | \$2,664,124 | \$650,000 | \$650                   | \$650  | \$650  | \$650  | \$650  |          |
| More          | (Less) Than Prior Year Program: | \$49,207      | (\$600,793) | \$0       | \$0                     | \$0    | \$0    | \$0    | \$650  | Multi-Yr |

## **Capital Budget and Program**

H478800 Hwy Sfty Improv (HSI) - Paren Class: Roads & Bridges FY2022 Council Approved

**Project Status** 

1. Current Status Of This Project: Active

2. Action Taken In Current Fiscal Year: Multi-Year

3. Action Required To Complete This Project: Multi-Year

**Change from Prior Year** 

1. Change in Name or Description: None

2. Change in Total Project Cost: Added FY27 funding.

3. Change in Scope: None

4. Change in Timing: None

Estimated Operating Budget Impact: Less than \$100,000 per year

### **Initial Total Project Cost Estimate**

| FY 1999 | \$2,100,000 |               | Expended    | Encumbered | Total       |
|---------|-------------|---------------|-------------|------------|-------------|
|         |             | April 1, 2020 | \$1,690,846 | \$491,127  | \$2,181,973 |
|         |             | April 1 2021  | \$1 455 369 | \$114 882  | \$1 570 251 |

| Prior Year |               |                                 | Prior         | Budget      |           | Beyond |        |        |        |        |          |
|------------|---------------|---------------------------------|---------------|-------------|-----------|--------|--------|--------|--------|--------|----------|
| Proje      | Project Total | Funding                         | Project Total | Approval    | FY2022    | FY2023 | FY2024 | FY2025 | FY2026 | FY2027 | 6 Years  |
| \$6,5      | 14,916        | General County Bonds            | \$6,564,124   | \$2,664,124 | \$650,000 | \$650  | \$650  | \$650  | \$650  | \$650  |          |
| \$6,5      | 14,916        | Total                           | \$6,564,124   | \$2,664,124 | \$650,000 | \$650  | \$650  | \$650  | \$650  | \$650  |          |
|            | More          | (Less) Than Prior Year Program: | \$49,207      | (\$600,793) | \$0       | \$0    | \$0    | \$0    | \$0    | \$650  | Multi-Yr |

## **Capital Budget and Program**

#### H478900 Rd Reconstruction

Class: Roads & Bridges

FY2022 Council Approved

### **Description**

Funds are requested for the reconstruction / rehabilitation of County roads and associated ancillary related work. Funds are also requested for the programming, design, rights of way acquisition, construction management, and inspection of the Pavement Management Program.

### Location

## Countywide

#### **Benefit**

Rehabilitation of deteriorated roadway providing community enhancement.

### **Amendment History**

Prior approval has been adjusted to show the combination of C4673, Rd Reconstruction 98. Prior approval has been adjusted to show the closing of jobs on this project. The FY05 Supplemental Budget added \$2,256,000 via amendment #29 to Bill 24-04. County Council removed \$300k via AMD #62 to Bill 29-15, and \$86,361 via AMD #26 to Bill 29-19.

| Prior Year    |                                 |               | Prior         | Budget Capital Program (\$000) |          |          |          |          |          | Beyond   |
|---------------|---------------------------------|---------------|---------------|--------------------------------|----------|----------|----------|----------|----------|----------|
| Project Total | Phase                           | Project Total | Approval      | FY2022                         | FY2023   | FY2024   | FY2025   | FY2026   | FY2027   | 6 Years  |
| \$22,802,240  | Plans and Engineering           | \$23,342,240  | \$17,852,240  | \$990,000                      | \$900    | \$900    | \$900    | \$900    | \$900    |          |
| \$2,153,541   | Land                            | \$2,213,541   | \$1,603,541   | \$110,000                      | \$100    | \$100    | \$100    | \$100    | \$100    |          |
| \$88,701,717  | Construction                    | \$98,974,252  | \$38,901,252  | \$10,198,000                   | \$9,975  | \$9,975  | \$9,975  | \$9,975  | \$9,975  |          |
| \$5,245,011   | Overhead                        | \$5,565,262   | \$3,113,262   | \$452,000                      | \$400    | \$400    | \$400    | \$400    | \$400    |          |
| \$2,454,946   | Other                           | \$2,454,946   | \$2,454,946   | \$0                            | \$0      | \$0      | \$0      | \$0      | \$0      |          |
| 3121,357,454  | Total                           | 3132,550,240  | \$63,925,240  | \$11,750,000                   | \$11,375 | \$11,375 | \$11,375 | \$11,375 | \$11,375 |          |
| More          | (Less) Than Prior Year Program: | \$11,192,785  | (\$2,432,215) | \$750,000                      | \$375    | \$375    | \$375    | \$375    | \$11,375 | Multi-Yr |

## **Capital Budget and Program**

H478900 Rd Reconstruction Class: Roads & Bridges FY2022 Council Approved

#### **Project Status**

- 1. Current Status Of This Project: Active
- 2. Action Taken In Current Fiscal Year: Multi-Year
- 3. Action Required To Complete This Project: Multi-Year

#### **Change from Prior Year**

- 1. Change in Name or Description: None
- 2. Change in Total Project Cost: Increase due to inflation and backlog. Added FY27 funding.
- 3. Change in Scope: None
- 4. Change in Timing: None

Estimated Operating Budget Impact: Potential savings/cost avoidance

#### **Initial Total Project Cost Estimate**

### **Financial Activity**

| FY 1999 | \$3,000,000 |               | Expended     | Encumbered   | Total        |
|---------|-------------|---------------|--------------|--------------|--------------|
|         |             | April 1, 2020 | \$34,230,999 | \$11,551,840 | \$45,782,839 |

**April 1, 2021** \$41,920,577 \$13,817,216 \$55,737,793

| Prior Year    |                                 |               | Prior         | Budget       |          | Capital Program (\$000) |          |          |          |          |
|---------------|---------------------------------|---------------|---------------|--------------|----------|-------------------------|----------|----------|----------|----------|
| Project Total | Funding                         | Project Total | Approval      | FY2022       | FY2023   | FY2024                  | FY2025   | FY2026   | FY2027   | 6 Years  |
| \$79,506,454  | General County Bonds            | \$94,636,239  | \$28,636,239  | \$9,500,000  | \$11,000 | \$11,375                | \$11,375 | \$11,375 | \$11,375 |          |
| \$25,151,000  | General Fund PayGo              | \$23,614,000  | \$20,989,000  | \$2,250,000  | \$375    | \$0                     | \$0      | \$0      | \$0      |          |
| \$0           | Other Fed Grants                | \$0           | \$0           | \$0          | \$0      | \$0                     | \$0      | \$0      | \$0      |          |
| \$16,700,000  | Bond Premium                    | \$14,300,000  | \$14,300,000  | \$0          | \$0      | \$0                     | \$0      | \$0      | \$0      |          |
| \$121,357,454 | Total                           | \$132,550,240 | \$63,925,240  | \$11,750,000 | \$11,375 | \$11,375                | \$11,375 | \$11,375 | \$11,375 |          |
| More          | (Less) Than Prior Year Program: | \$11.192.785  | (\$2.432.215) | \$750.000    | \$375    | \$375                   | \$375    | \$375    | \$11.375 | Multi-Yr |

## **Capital Budget and Program**

H479000 Masonry Reconstruction

Class: Roads & Bridges

FY2022 Council Approved

### **Description**

Funds are requested for the design and replacement of existing sidewalks and curb and gutter which are structurally deficient and deemed the County's responsibility in accordance with County policy.

## Location

## Countywide

#### **Benefit**

Rehabilitation of deteriorated sidewalks and curb and gutter infrastructure.

### **Amendment History**

Prior approval has been adjusted to show the combination of H4675, Sdwk Curb Gutter 98. Prior approval has been adjusted to show the closing of jobs on this project. County Council removed \$30k via AMD #63 to Bill 29-15.

| Prior Year    |                                 |               | Prior         | Budget      | Capital Program (\$000) |         |         |         |         | Beyond   |
|---------------|---------------------------------|---------------|---------------|-------------|-------------------------|---------|---------|---------|---------|----------|
| Project Total | Phase                           | Project Total | Approval      | FY2022      | FY2023                  | FY2024  | FY2025  | FY2026  | FY2027  | 6 Years  |
| \$2,822,458   | Plans and Engineering           | \$2,935,458   | \$2,257,458   | \$113,000   | \$113                   | \$113   | \$113   | \$113   | \$113   |          |
| \$49,852      | Land                            | \$51,852      | \$39,852      | \$2,000     | \$2                     | \$2     | \$2     | \$2     | \$2     |          |
| \$6,042,213   | Construction                    | \$5,884,518   | \$964,518     | \$820,000   | \$820                   | \$820   | \$820   | \$820   | \$820   |          |
| \$641,706     | Overhead                        | \$668,057     | \$278,057     | \$65,000    | \$65                    | \$65    | \$65    | \$65    | \$65    |          |
| \$9,556,230   | Total                           | \$9,539,886   | \$3,539,886   | \$1,000,000 | \$1,000                 | \$1,000 | \$1,000 | \$1,000 | \$1,000 |          |
| More          | (Less) Than Prior Year Program: | (\$16,344)    | (\$1,016,344) | \$0         | \$0                     | \$0     | \$0     | \$0     | \$1,000 | Multi-Yr |

## **Capital Budget and Program**

H479000 Masonry Reconstruction Class: Roads & Bridges FY2022 Council Approved

#### **Project Status**

1. Current Status Of This Project: Active

2. Action Taken In Current Fiscal Year: Multi-Year

3. Action Required To Complete This Project: Multi-Year

#### **Change from Prior Year**

1. Change in Name or Description: None

2. Change in Total Project Cost: Added FY27 funding.

3. Change in Scope: None

4. Change in Timing: None

Estimated Operating Budget Impact: Potential savings/cost avoidance

#### **Initial Total Project Cost Estimate**

### **Financial Activity**

| FY 1999 | \$2,100,000 |               | Expended    | Encumbered | Total       |
|---------|-------------|---------------|-------------|------------|-------------|
|         |             | April 1, 2020 | \$2,215,112 | \$492,539  | \$2,707,651 |

**April 1, 2021** \$2,188,237 \$1,023,439 \$3,211,676

| Prior Year    |                                   |               | Prior<br>ct Total Approval | Budget      |         | Beyond  |         |         |         |          |
|---------------|-----------------------------------|---------------|----------------------------|-------------|---------|---------|---------|---------|---------|----------|
| Project Total | Funding                           | Project Total |                            | FY2022      | FY2023  | FY2024  | FY2025  | FY2026  | FY2027  | 6 Years  |
| \$8,597,230   | General County Bonds              | \$9,539,886   | \$3,539,886                | \$1,000,000 | \$1,000 | \$1,000 | \$1,000 | \$1,000 | \$1,000 |          |
| \$959,000     | Bond Premium                      | \$0           | \$0                        | \$0         | \$0     | \$0     | \$0     | \$0     | \$0     |          |
| \$9,556,230   | Total                             | \$9,539,886   | \$3,539,886                | \$1,000,000 | \$1,000 | \$1,000 | \$1,000 | \$1,000 | \$1,000 |          |
| More          | e (Less) Than Prior Year Program: | (\$16,344)    | (\$1,016,344)              | \$0         | \$0     | \$0     | \$0     | \$0     | \$1,000 | Multi-Yr |

## **Capital Budget and Program**

H508400 Sidewalk/Bikeway Fund

Class: Roads & Bridges

FY2022 Council Approved

### **Description**

This project includes design and construction of needed sidewalk, bikeway, and transit links along County roadways.

## Location

## Countywide

#### **Benefit**

Improved pedestrian and bicycling safety.

### **Amendment History**

Prior approval has been adjusted to show the closing of jobs on this project. County Council removed \$200,000 via amendment #34 to Bill 28-10. County Council removed \$75k via AMD #64 to Bill 29-15.

| Prior Year    |                                 |               | Prior       | Budget      |        | Capit  | al Program | (\$000) |        | Beyond   |
|---------------|---------------------------------|---------------|-------------|-------------|--------|--------|------------|---------|--------|----------|
| Project Total | Phase                           | Project Total | Approval    | FY2022      | FY2023 | FY2024 | FY2025     | FY2026  | FY2027 | 6 Years  |
| \$900,050     | Plans and Engineering           | \$1,521,895   | \$374,895   | \$672,000   | \$95   | \$95   | \$95       | \$95    | \$95   |          |
| (\$21,418)    | Land                            | (\$56,718)    | (\$62,718)  | \$1,000     | \$1    | \$1    | \$1        | \$1     | \$1    |          |
| \$3,617,160   | Construction                    | \$3,891,690   | \$1,581,690 | \$385,000   | \$385  | \$385  | \$385      | \$385   | \$385  |          |
| \$229,023     | Overhead                        | \$262,995     | \$125,995   | \$42,000    | \$19   | \$19   | \$19       | \$19    | \$19   |          |
| (\$13,692)    | Other                           | (\$13,692)    | (\$13,692)  | \$0         | \$0    | \$0    | \$0        | \$0     | \$0    |          |
| \$4,711,123   | Total                           | \$5,606,171   | \$2,006,171 | \$1,100,000 | \$500  | \$500  | \$500      | \$500   | \$500  |          |
| More          | (Less) Than Prior Year Program: | \$895,048     | (\$204,952) | \$600,000   | \$0    | \$0    | \$0        | \$0     | \$500  | Multi-Yr |

## **Capital Budget and Program**

H508400 Sidewalk/Bikeway Fund Class: Roads & Bridges FY2022 Council Approved

#### **Project Status**

- 1. Current Status Of This Project: Active
- 2. Action Taken In Current Fiscal Year: Multi-Year
- 3. Action Required To Complete This Project: Multi-Year

#### **Change from Prior Year**

- 1. Change in Name or Description: None
- 2. Change in Total Project Cost: Increased FY22 to recognize received grant. Added FY27 funding.
- 3. Change in Scope: None
- 4. Change in Timing: None

Estimated Operating Budget Impact: Less than \$100,000 per year

#### **Initial Total Project Cost Estimate**

| FY 2001 | \$100,000 |               | Expended  | Encumbered | Total       |
|---------|-----------|---------------|-----------|------------|-------------|
|         |           | April 1, 2020 | \$877,180 | \$169,684  | \$1,046,864 |
|         |           | April 1, 2021 | \$911,773 | \$516,106  | \$1,427,879 |

| Prior Year    |                                   |               | Prior       | Prior Budget |        | Capital Program (\$000) |        |        |        |          |  |
|---------------|-----------------------------------|---------------|-------------|--------------|--------|-------------------------|--------|--------|--------|----------|--|
| Project Total | Funding                           | Project Total | Approval    | FY2022       | FY2023 | FY2024                  | FY2025 | FY2026 | FY2027 | 6 Years  |  |
| \$4,631,123   | General County Bonds              | \$4,926,171   | \$1,926,171 | \$500,000    | \$500  | \$500                   | \$500  | \$500  | \$500  |          |  |
| \$80,000      | Other State Grants                | \$680,000     | \$80,000    | \$600,000    | \$0    | \$0                     | \$0    | \$0    | \$0    |          |  |
| \$4,711,123   | Total                             | \$5,606,171   | \$2,006,171 | \$1,100,000  | \$500  | \$500                   | \$500  | \$500  | \$500  |          |  |
| More          | e (Less) Than Prior Year Program: | \$895,048     | (\$204,952) | \$600,000    | \$0    | \$0                     | \$0    | \$0    | \$500  | Multi-Yr |  |

## **Capital Budget and Program**

### H534900 Mgthy Bridge Rd Brdg/Mgthy Riv

Class: Roads & Bridges

FY2022 Council Approved

### **Description**

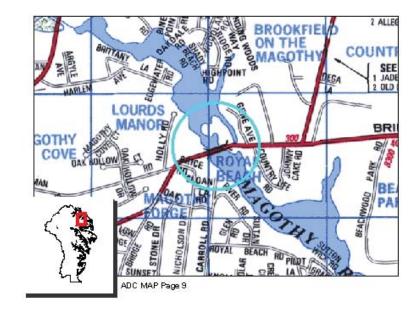
This project will reconstruct the existing bridge on Magothy Bridge Road over the Magothy River to correct existing deficiencies and substandard bridge deck geometry.

The project is eligible for 80% construction cost funding through the Federal Highway Bridge Program (HBP).

#### **Benefit**

Improved roadway safety.

### **Amendment History**



| Prior Year    |                                 |               | Prior       | or Budget   |        | Capital Program (\$000) |        |        |        |         |
|---------------|---------------------------------|---------------|-------------|-------------|--------|-------------------------|--------|--------|--------|---------|
| Project Total | Phase                           | Project Total | Approval    | FY2022      | FY2023 | FY2024                  | FY2025 | FY2026 | FY2027 | 6 Years |
| \$621,000     | Plans and Engineering           | \$670,000     | \$621,000   | \$49,000    | \$0    | \$0                     | \$0    | \$0    | \$0    | \$0     |
| \$2,000       | Land                            | \$2,000       | \$2,000     | \$0         | \$0    | \$0                     | \$0    | \$0    | \$0    | \$0     |
| \$4,962,000   | Construction                    | \$4,248,000   | \$4,962,000 | (\$714,000) | \$0    | \$0                     | \$0    | \$0    | \$0    | \$0     |
| \$223,000     | Overhead                        | \$197,000     | \$223,000   | (\$26,000)  | \$0    | \$0                     | \$0    | \$0    | \$0    | \$0     |
| \$5,808,000   | Total                           | \$5,117,000   | \$5,808,000 | (\$691,000) | \$0    | \$0                     | \$0    | \$0    | \$0    | \$0     |
| More          | (Less) Than Prior Year Program: | (\$691,000)   | \$0         | (\$691,000) | \$0    | \$0                     | \$0    | \$0    | \$0    | \$0     |

## **Capital Budget and Program**

H534900 Mgthy Bridge Rd Brdg/Mgthy Riv Class: Roads & Bridges FY2022 Council Approved

#### **Project Status**

- 1. Current Status Of This Project: Active
- 2. Action Taken In Current Fiscal Year: Design
- 3. Action Required To Complete This Project: Construction, Performance

#### **Change from Prior Year**

- 1. Change in Name or Description: None
- 2. Change in Total Project Cost: Decreased due to current cost estimates & fiscal analysis
- 3. Change in Scope: None
- 4. Change in Timing: None

Estimated Operating Budget Impact: Potential savings/cost avoidance

#### **Initial Total Project Cost Estimate**

| FY 2010 | \$3,279,000 |               | Expended  | Encumbered | Total       |
|---------|-------------|---------------|-----------|------------|-------------|
|         |             | April 1, 2020 | \$554,079 | \$85,371   | \$639,450   |
|         |             | April 1, 2021 | \$606,416 | \$576,562  | \$1,182,979 |

| Prior Year    |                                   |               | Prior       | Budget        |        | Beyond |        |        |        |         |
|---------------|-----------------------------------|---------------|-------------|---------------|--------|--------|--------|--------|--------|---------|
| Project Total | Funding                           | Project Total | Approval    | FY2022        | FY2023 | FY2024 | FY2025 | FY2026 | FY2027 | 6 Years |
| \$3,796,000   | General County Bonds              | \$2,681,000   | \$3,796,000 | (\$1,115,000) | \$0    | \$0    | \$0    | \$0    | \$0    | \$0     |
| \$2,012,000   | Fed Bridge Repair Prgm            | \$2,436,000   | \$2,012,000 | \$424,000     | \$0    | \$0    | \$0    | \$0    | \$0    | \$0     |
| \$5,808,000   | Total                             | \$5,117,000   | \$5,808,000 | (\$691,000)   | \$0    | \$0    | \$0    | \$0    | \$0    | \$0     |
| More          | e (Less) Than Prior Year Program: | (\$691,000)   | \$0         | (\$691,000)   | \$0    | \$0    | \$0    | \$0    | \$0    | \$0     |

## **Capital Budget and Program**

### H535200 Furnace Ave Brdg/Deep Run

Class: Roads & Bridges

FY2022 Council Approved

### **Description**

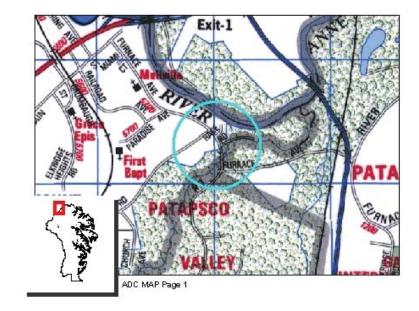
This project will reconstruct the existing bridge on Furnace Avenue over Deep Run to correct existing deficiencies, substandard approach road and bridge deck geometry.

This project is eligible for 80% construction cost funding through Federal Highway Bridge Program (HBP).

#### **Benefit**

Improved roadway safety.

### **Amendment History**



| Prior Year    |                                 |               | Prior       | rior Budget   |        | Capital Program (\$000) |        |        |        |         |
|---------------|---------------------------------|---------------|-------------|---------------|--------|-------------------------|--------|--------|--------|---------|
| Project Total | Phase                           | Project Total | Approval    | FY2022        | FY2023 | FY2024                  | FY2025 | FY2026 | FY2027 | 6 Years |
| \$310,000     | Plans and Engineering           | \$310,000     | \$310,000   | \$0           | \$0    | \$0                     | \$0    | \$0    | \$0    | \$0     |
| \$84,000      | Land                            | \$84,000      | \$84,000    | \$0           | \$0    | \$0                     | \$0    | \$0    | \$0    | \$0     |
| \$1,321,000   | Construction                    | \$0           | \$1,321,000 | (\$1,321,000) | \$0    | \$0                     | \$0    | \$0    | \$0    | \$0     |
| \$105,000     | Overhead                        | \$16,000      | \$105,000   | (\$89,000)    | \$0    | \$0                     | \$0    | \$0    | \$0    | \$0     |
| \$1,820,000   | Total                           | \$410,000     | \$1,820,000 | (\$1,410,000) | \$0    | \$0                     | \$0    | \$0    | \$0    | \$0     |
| More          | (Less) Than Prior Year Program: | (\$1,410,000) | \$0         | (\$1,410,000) | \$0    | \$0                     | \$0    | \$0    | \$0    | \$0     |

## **Capital Budget and Program**

H535200 Furnace Ave Brdg/Deep Run Class: Roads & Bridges FY2022 Council Approved

#### **Project Status**

- 1. Current Status Of This Project: Active
- 2. Action Taken In Current Fiscal Year: Design
- 3. Action Required To Complete This Project: Design, Right-of-Way, Construction, Performance

#### **Change from Prior Year**

- Change in Name or Description: Add "Construction funding will be applied to this project when the Design and ROW phases are complete, from project H581100, Bridge Construction Placeholder."
- 2. Change in Total Project Cost: Decreased due to construction costs being included in Placeholder
- 3. Change in Scope: None
- 4. Change in Timing: None

Estimated Operating Budget Impact: Potential savings/cost avoidance

#### **Initial Total Project Cost Estimate**

| FY 2010 | \$1,613,000 |               | Expended | Encumbered | Total     |
|---------|-------------|---------------|----------|------------|-----------|
|         |             | April 1, 2020 | \$61,046 | \$4,285    | \$65,330  |
|         |             | April 1, 2021 | \$64,715 | \$90,378   | \$155,093 |

| Prior Year    |                                   |               | Prior       | Budget        | Capital Program (\$000) |        |        |        |        | Beyond  |
|---------------|-----------------------------------|---------------|-------------|---------------|-------------------------|--------|--------|--------|--------|---------|
| Project Total | Funding                           | Project Total | Approval    | FY2022        | FY2023                  | FY2024 | FY2025 | FY2026 | FY2027 | 6 Years |
| \$560,000     | General County Bonds              | \$331,000     | \$560,000   | (\$229,000)   | \$0                     | \$0    | \$0    | \$0    | \$0    | \$0     |
| \$0           | General Fund PayGo                | \$0           | \$0         | \$0           | \$0                     | \$0    | \$0    | \$0    | \$0    | \$0     |
| \$920,000     | Fed Bridge Repair Prgm            | \$0           | \$920,000   | (\$920,000)   | \$0                     | \$0    | \$0    | \$0    | \$0    | \$0     |
| \$340,000     | Miscellaneous                     | \$79,000      | \$340,000   | (\$261,000)   | \$0                     | \$0    | \$0    | \$0    | \$0    | \$0     |
| \$1,820,000   | Total                             | \$410,000     | \$1,820,000 | (\$1,410,000) | \$0                     | \$0    | \$0    | \$0    | \$0    | \$0     |
| More          | e (Less) Than Prior Year Program: | (\$1,410,000) | \$0         | (\$1,410,000) | \$0                     | \$0    | \$0    | \$0    | \$0    | \$0     |

## **Capital Budget and Program**

### H539600 Trans Facility Planning

Class: Roads & Bridges

FY2022 Council Approved

### **Description**

This project will perform planning and conceptual design studies as recommended in the adopted General Development Plan, Small Area Plans, Transportation Functional Master Plan, and Transit Development Plan to relieve local transportation network congestion, increase capacity, increase pedestrian and bicycle safety, and to support land development.

### Location

## Countywide

#### **Benefit**

Identify and program projects to improve or expand overall efficiency, provide added capacity and upgrade infrastructure.

### **Amendment History**

Prior approval has been adjusted to show the closing of jobs on this project. County Council approved County Executive's supplemental AMD #86 to Bill 31-16 adding \$75k in FY17.

| Prior Year    |                                 |               | Prior       | rior Budget |        | Capital Program (\$000) |        |        |        |          |
|---------------|---------------------------------|---------------|-------------|-------------|--------|-------------------------|--------|--------|--------|----------|
| Project Total | Phase                           | Project Total | Approval    | FY2022      | FY2023 | FY2024                  | FY2025 | FY2026 | FY2027 | 6 Years  |
| \$2,824,351   | Plans and Engineering           | \$3,226,366   | \$1,018,366 | \$768,000   | \$288  | \$288                   | \$288  | \$288  | \$288  |          |
| \$151,897     | Overhead                        | \$169,250     | \$77,250    | \$32,000    | \$12   | \$12                    | \$12   | \$12   | \$12   |          |
| \$2,976,248   | Total                           | \$3,395,616   | \$1,095,616 | \$800,000   | \$300  | \$300                   | \$300  | \$300  | \$300  |          |
| More          | (Less) Than Prior Year Program: | \$419,368     | (\$380,632) | \$500,000   | \$0    | \$0                     | \$0    | \$0    | \$300  | Multi-Yr |

## **Capital Budget and Program**

#### **Trans Facility Planning** H539600

### **Project Status**

- 1. Current Status Of This Project: Active
- 2. Action Taken In Current Fiscal Year: Multi-Year
- 3. Action Required To Complete This Project: Multi-Year

### Class: Roads & Bridges

### FY2022

**Council Approved** 

#### **Change from Prior Year**

- 1. Change in Name or Description: None
- 2. Change in Total Project Cost: Increased FY22 due to identified projects. Added FY27 funding.
- 3. Change in Scope: None
- 4. Change in Timing: None

#### Estimated Operating Budget Impact: None

#### **Initial Total Project Cost Estimate**

FY 2010 \$1,200,000

#### **Financial Activity**

Expended **Encumbered** Total April 1, 2020 \$677,102 \$70,397 \$747,498 April 1, 2021 \$385,074 \$199,061 \$584,134

| Prior Year    |                                   |               | Prior       | Prior Budget |        | Capital Program (\$000) |        |        |        |          |
|---------------|-----------------------------------|---------------|-------------|--------------|--------|-------------------------|--------|--------|--------|----------|
| Project Total | Funding                           | Project Total | Approval    | FY2022       | FY2023 | FY2024                  | FY2025 | FY2026 | FY2027 | 6 Years  |
| \$2,526,248   | General Fund PayGo                | \$2,895,616   | \$645,616   | \$750,000    | \$300  | \$300                   | \$300  | \$300  | \$300  |          |
| \$370,000     | Other Fed Grants                  | \$370,000     | \$370,000   | \$0          | \$0    | \$0                     | \$0    | \$0    | \$0    |          |
| \$80,000      | Other State Grants                | \$80,000      | \$80,000    | \$0          | \$0    | \$0                     | \$0    | \$0    | \$0    |          |
|               | Developer Contribution            | \$50,000      | \$0         | \$50,000     | \$0    | \$0                     | \$0    | \$0    | \$0    |          |
| \$2,976,248   | Total                             | \$3,395,616   | \$1,095,616 | \$800,000    | \$300  | \$300                   | \$300  | \$300  | \$300  |          |
| More          | e (Less) Than Prior Year Program: | \$419,368     | (\$380,632) | \$500,000    | \$0    | \$0                     | \$0    | \$0    | \$300  | Multi-Yr |

## **Capital Budget and Program**

### H546000 Wayson Rd/Davidsonville

Class: Roads & Bridges

FY2022 Council Approved

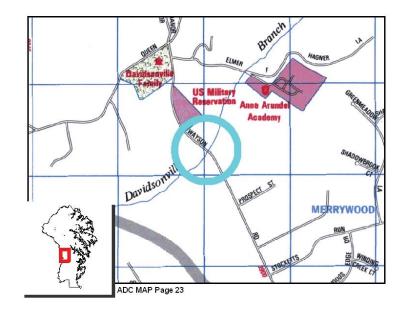
### **Description**

This project will reconstruct the existing bridge on Wayson Road over Davidsonville Branch to correct existing deficiencies, structurally deficient substructure, and substandard bridge deck geometry.

#### **Benefit**

Improved roadway safety.

### **Amendment History**



| Prior Year    |                                 |               | Prior       | Budget     | Capital Program (\$000) |        |        |        |        | Beyond  |
|---------------|---------------------------------|---------------|-------------|------------|-------------------------|--------|--------|--------|--------|---------|
| Project Total | Phase                           | Project Total | Approval    | FY2022     | FY2023                  | FY2024 | FY2025 | FY2026 | FY2027 | 6 Years |
| \$473,000     | Plans and Engineering           | \$472,000     | \$473,000   | (\$1,000)  | \$0                     | \$0    | \$0    | \$0    | \$0    | \$0     |
| \$15,000      | Land                            | \$15,000      | \$15,000    | \$0        | \$0                     | \$0    | \$0    | \$0    | \$0    | \$0     |
| \$1,420,000   | Construction                    | \$1,362,000   | \$1,420,000 | (\$58,000) | \$0                     | \$0    | \$0    | \$0    | \$0    | \$0     |
| \$76,000      | Overhead                        | \$71,000      | \$76,000    | (\$5,000)  | \$0                     | \$0    | \$0    | \$0    | \$0    | \$0     |
| \$1,984,000   | Total                           | \$1,920,000   | \$1,984,000 | (\$64,000) | \$0                     | \$0    | \$0    | \$0    | \$0    | \$0     |
| More          | (Less) Than Prior Year Program: | (\$64,000)    | \$0         | (\$64,000) | \$0                     | \$0    | \$0    | \$0    | \$0    | \$0     |

## **Capital Budget and Program**

H546000 Wayson Rd/Davidsonville Class: Roads & Bridges

FY2022 Council Approved

#### **Project Status**

- 1. Current Status Of This Project: Active
- 2. Action Taken In Current Fiscal Year: Performance
- 3. Action Required To Complete This Project: None

#### **Change from Prior Year**

- 1. Change in Name or Description: None
- 2. Change in Total Project Cost: Decreased based on actual costs and fiscal analysis.
- 3. Change in Scope: None
- 4. Change in Timing: None

Estimated Operating Budget Impact: Potential savings/cost avoidance

#### **Initial Total Project Cost Estimate**

| FY 2010 | \$1,129,000 |               | Expended    | Encumbered | Total       |
|---------|-------------|---------------|-------------|------------|-------------|
|         |             | April 1, 2020 | \$1,786,736 | \$138,477  | \$1,925,213 |
|         |             | April 1, 2021 | \$1,831,238 | \$79,206   | \$1,910,444 |

| Prior Year    |                                 |               | Prior       | Budget     |        | Beyond |        |        |        |         |
|---------------|---------------------------------|---------------|-------------|------------|--------|--------|--------|--------|--------|---------|
| Project Total | Funding                         | Project Total | Approval    | FY2022     | FY2023 | FY2024 | FY2025 | FY2026 | FY2027 | 6 Years |
| \$1,984,000   | General County Bonds            | \$1,920,000   | \$1,984,000 | (\$64,000) | \$0    | \$0    | \$0    | \$0    | \$0    | \$0     |
| \$1,984,000   | Total                           | \$1,920,000   | \$1,984,000 | (\$64,000) | \$0    | \$0    | \$0    | \$0    | \$0    | \$0     |
| More          | (Less) Than Prior Year Program: | (\$64,000)    | \$0         | (\$64,000) | \$0    | \$0    | \$0    | \$0    | \$0    | \$0     |

## **Capital Budget and Program**

### H561000 O'Connor Rd / Deep Run

### Class: Roads & Bridges

### FY2022 Council Approved

### **Description**

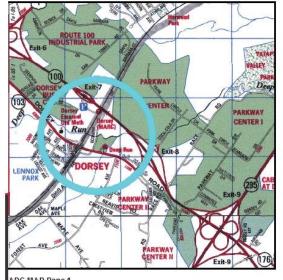
This project will reconstruct the existing bridge along O'Connor Road over Deep Run to correct the deficient substructure and obsolete deck geometry.

This project is eligible for 80% construction cost funding through the Federal Highway Bridge Program (HBP).

#### **Benefit**

Replacement of County infrastructure to extend useful life and improve roadway safety.





### **Amendment History**

| Prior Year    |                                 |               | Prior     | 9        | Capital Program (\$000) |        |        |        |        | Beyond  |
|---------------|---------------------------------|---------------|-----------|----------|-------------------------|--------|--------|--------|--------|---------|
| Project Total | Phase                           | Project Total | Approval  | FY2022   | FY2023                  | FY2024 | FY2025 | FY2026 | FY2027 | 6 Years |
| \$278,000     | Plans and Engineering           | \$309,000     | \$278,000 | \$31,000 | \$0                     | \$0    | \$0    | \$0    | \$0    | \$0     |
| \$258,000     | Land                            | \$259,000     | \$258,000 | \$1,000  | \$0                     | \$0    | \$0    | \$0    | \$0    | \$0     |
| \$0           | Construction                    | \$0           | \$0       | \$0      | \$0                     | \$0    | \$0    | \$0    | \$0    | \$0     |
| \$23,000      | Overhead                        | \$24,000      | \$23,000  | \$1,000  | \$0                     | \$0    | \$0    | \$0    | \$0    | \$0     |
| \$559,000     | Total                           | \$592,000     | \$559,000 | \$33,000 | \$0                     | \$0    | \$0    | \$0    | \$0    | \$0     |
| More          | (Less) Than Prior Year Program: | \$33,000      | \$0       | \$33,000 | \$0                     | \$0    | \$0    | \$0    | \$0    | \$0     |

## **Capital Budget and Program**

### H561000 O'Connor Rd / Deep Run

### Class: Roads & Bridges

### FY2022 Council Approved

#### **Project Status**

- 1. Current Status Of This Project: Active
- 2. Action Taken In Current Fiscal Year: Design
- 3. Action Required To Complete This Project: Design, Right-of-Way, Construction, Performance

#### **Change from Prior Year**

- Change in Name or Description: Add "Construction funding will be applied to this project when the Design and ROW phases are complete, from project H581100, Bridge Construction Placeholder."
- 2. Change in Total Project Cost: Increased due to current cost estimates and fiscal analysis
- 3. Change in Scope: None
- 4. Change in Timing: None

Estimated Operating Budget Impact: Potential savings/cost avoidance

#### **Initial Total Project Cost Estimate**

| FY 2014 | \$1,228,000 |               | Expended | Encumbered | Total    |
|---------|-------------|---------------|----------|------------|----------|
|         |             | April 1, 2020 | \$74,422 | \$10,972   | \$85,394 |
|         |             | April 1, 2021 | \$96,859 | \$16       | \$96,875 |

| Prior Year    |                                 |               | Prior     | Budget     | Capital Program (\$000) |        |        |        |        | Beyond  |
|---------------|---------------------------------|---------------|-----------|------------|-------------------------|--------|--------|--------|--------|---------|
| Project Total | Funding                         | Project Total | Approval  | FY2022     | FY2023                  | FY2024 | FY2025 | FY2026 | FY2027 | 6 Years |
| \$559,000     | General County Bonds            | \$483,000     | \$559,000 | (\$76,000) | \$0                     | \$0    | \$0    | \$0    | \$0    | \$0     |
| \$0           | Fed Bridge Repair Prgm          | \$0           | \$0       | \$0        | \$0                     | \$0    | \$0    | \$0    | \$0    | \$0     |
| \$0           | Miscellaneous                   | \$109,000     | \$0       | \$109,000  | \$0                     | \$0    | \$0    | \$0    | \$0    | \$0     |
| \$559,000     | Total                           | \$592,000     | \$559,000 | \$33,000   | \$0                     | \$0    | \$0    | \$0    | \$0    | \$0     |
| More          | (Less) Than Prior Year Program: | \$33,000      | \$0       | \$33,000   | \$0                     | \$0    | \$0    | \$0    | \$0    | \$0     |

## **Capital Budget and Program**

### H561100 Polling House/Rock Branch

### Class: Roads & Bridges

### FY2022 Council Approved

### **Description**

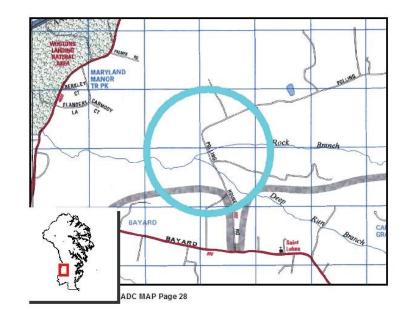
This project will replace the existing bridge along Polling House Road over Rock Branch to correct the deteriorated structure and obsolete deck geometry.

The project is eligible for up to 80% construction cost funding through the Federal Highway Bridge Program (HBP).

#### **Benefit**

Replacement of County infrastructure to extend useful life and improve roadway safety.

### **Amendment History**



| Prior Year    |                                 |               | Prior Bu  | Budget    | Capital Program (\$000) |        |        |        |        | Beyond  |
|---------------|---------------------------------|---------------|-----------|-----------|-------------------------|--------|--------|--------|--------|---------|
| Project Total | Phase                           | Project Total | Approval  | FY2022    | FY2023                  | FY2024 | FY2025 | FY2026 | FY2027 | 6 Years |
| \$125,000     | Plans and Engineering           | \$270,000     | \$125,000 | \$145,000 | \$0                     | \$0    | \$0    | \$0    | \$0    | \$0     |
| \$50,000      | Land                            | \$50,000      | \$50,000  | \$0       | \$0                     | \$0    | \$0    | \$0    | \$0    | \$0     |
| \$0           | Construction                    | \$0           | \$0       | \$0       | \$0                     | \$0    | \$0    | \$0    | \$0    | \$0     |
| \$8,000       | Overhead                        | \$13,000      | \$8,000   | \$5,000   | \$0                     | \$0    | \$0    | \$0    | \$0    | \$0     |
| \$183,000     | Total                           | \$333,000     | \$183,000 | \$150,000 | \$0                     | \$0    | \$0    | \$0    | \$0    | \$0     |
| More          | (Less) Than Prior Year Program: | \$150,000     | \$0       | \$150,000 | \$0                     | \$0    | \$0    | \$0    | \$0    | \$0     |

## **Capital Budget and Program**

H561100 Polling House/Rock Branch Class: Roads & Bridges FY2022 Council Approved

#### **Project Status**

- 1. Current Status Of This Project: Active
- 2. Action Taken In Current Fiscal Year: Design
- 3. Action Required To Complete This Project: Design, Right of Way, Construction, Performance

#### **Change from Prior Year**

- 1. Change in Name or Description: Add "Construction funding will be applied to this project when the Design and ROW phases are complete, from project H581100, Bridge Construction Placeholder."
- 2. Change in Total Project Cost: None
- 3. Change in Scope: None
- 4. Change in Timing: None

Estimated Operating Budget Impact: Potential savings/cost avoidance

### **Initial Total Project Cost Estimate**

| FY 2014 | \$1,223,000 |               | Expended | Encumbered | Total     |
|---------|-------------|---------------|----------|------------|-----------|
|         |             | April 1, 2020 | \$0      | \$0        | \$0       |
|         |             | April 1, 2021 | \$8,255  | \$99,075   | \$107,329 |

| Prior Year    |                                   |               | Prior     | Budget    | Capital Program (\$000) |        |        |        |        | Beyond  |
|---------------|-----------------------------------|---------------|-----------|-----------|-------------------------|--------|--------|--------|--------|---------|
| Project Total | Funding                           | Project Total | Approval  | FY2022    | FY2023                  | FY2024 | FY2025 | FY2026 | FY2027 | 6 Years |
| \$183,000     | General County Bonds              | \$333,000     | \$183,000 | \$150,000 | \$0                     | \$0    | \$0    | \$0    | \$0    | \$0     |
| \$0           | Fed Bridge Repair Prgm            | \$0           | \$0       | \$0       | \$0                     | \$0    | \$0    | \$0    | \$0    | \$0     |
| \$183,000     | Total                             | \$333,000     | \$183,000 | \$150,000 | \$0                     | \$0    | \$0    | \$0    | \$0    | \$0     |
| More          | e (Less) Than Prior Year Program: | \$150,000     | \$0       | \$150,000 | \$0                     | \$0    | \$0    | \$0    | \$0    | \$0     |

### **Capital Budget and Program**

### H563700 Ped Improvement - SHA

Class: Roads & Bridges

FY2022 Council Approved

### **Description**

This project is to cover the County's share of costs for the State Highway Administration (SHA) to construct new sidewalk and reconstruct existing sidewalks along State Highways. This project would also fund the County's participation in Public Outreach in support of the SHA and acquisition of Rights of Way necessary for construction outside of existing SHA Right of Way.

Location

Sidewalk Projects are identified in the County's Priority Letters to the Maryland Department of Transportation (MDOT) and are located within the State Priority Funding Area. Sidewalks to be constructed shall be funded equally between State and the County, except under special circumstances, which the State will fund up to 100% of the costs.

Countywide

#### **Benefit**

Service Expansion and Improved Efficiency. Upgrade existing pedestrian facilities to provide accessibility to pedestrian generators such as transit, government and public facilities; removing significant impediments to pedestrian access, filling in gaps in the existing sidewalk network; and eliminating public safety risks.

### **Amendment History**

County Council reduced \$245k via AMD #144 to Bill 29-19.

| Prior Year    |                                 |               | Prior       | Budget    | Capital Program (\$000) |        |        |        |        | Beyond   |
|---------------|---------------------------------|---------------|-------------|-----------|-------------------------|--------|--------|--------|--------|----------|
| Project Total | Phase                           | Project Total | Approval    | FY2022    | FY2023                  | FY2024 | FY2025 | FY2026 | FY2027 | 6 Years  |
| (\$550)       | Plans and Engineering           | (\$712)       | (\$712)     | \$0       | \$0                     | \$0    | \$0    | \$0    | \$0    |          |
| \$253,000     | Land                            | \$276,000     | \$138,000   | \$23,000  | \$23                    | \$23   | \$23   | \$23   | \$23   |          |
| \$15,995      | Overhead                        | \$16,974      | \$10,974    | \$1,000   | \$1                     | \$1    | \$1    | \$1    | \$1    |          |
| \$3,986,000   | Other                           | \$4,462,000   | \$1,606,000 | \$476,000 | \$476                   | \$476  | \$476  | \$476  | \$476  |          |
| \$4,254,445   | Total                           | \$4,754,262   | \$1,754,262 | \$500,000 | \$500                   | \$500  | \$500  | \$500  | \$500  |          |
| More          | (Less) Than Prior Year Program: | \$499,817     | (\$183)     | \$0       | \$0                     | \$0    | \$0    | \$0    | \$500  | Multi-Yr |

## **Capital Budget and Program**

H563700 Ped Improvement - SHA Class: Roads & Bridges FY2022 Council Approved

#### **Project Status**

1. Current Status Of This Project: Active

2. Action Taken In Current Fiscal Year: Multi-Year

3. Action Required To Complete This Project: Multi-Year

#### **Change from Prior Year**

1. Change in Name or Description: None

2. Change in Total Project Cost: Added FY27 funding.

3. Change in Scope: None

4. Change in Timing: None

**Estimated Operating Budget Impact:** Indeterminate

### **Initial Total Project Cost Estimate**

| FY 2015 | \$1,500,000 |               | Expended  | Encumbered | Total     |
|---------|-------------|---------------|-----------|------------|-----------|
|         |             | April 1, 2020 | \$444,501 | \$399,151  | \$843,652 |
|         |             | April 1, 2021 | \$449.289 | \$399,151  | \$848.440 |

| Prior Year<br>Project Total Fund     |                      | Project Total | Prior<br>Approval | Budget<br>FY2022 | Capital Program (\$000) |        |        |        |        | Beyond   |
|--------------------------------------|----------------------|---------------|-------------------|------------------|-------------------------|--------|--------|--------|--------|----------|
|                                      | Funding              |               |                   |                  | FY2023                  | FY2024 | FY2025 | FY2026 | FY2027 | 6 Years  |
| \$4,254,445                          | General County Bonds | \$4,754,262   | \$1,754,262       | \$500,000        | \$500                   | \$500  | \$500  | \$500  | \$500  |          |
| \$4,254,445                          | Total                | \$4,754,262   | \$1,754,262       | \$500,000        | \$500                   | \$500  | \$500  | \$500  | \$500  |          |
| More (Less) Than Prior Year Program: |                      | \$499,817     | (\$183)           | \$0              | \$0                     | \$0    | \$0    | \$0    | \$500  | Multi-Yr |

#### H564000 Severn-Harman Ped Net

## Class: Roads & Bridges

#### FY2022 Council Approved

#### **Description**

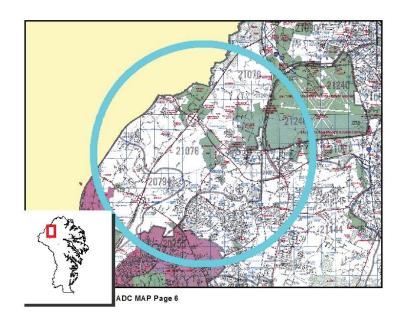
This project will fund design, right-of-way acquisition and construction of pedestrian, bicycle, and transit facility improvements, creating a network as recommended in the Pedestrian and Bicycle Master Plan Update (2013) and Transit Development Plan connecting communities with public and major privately owned facilities and activity centers.

Improvements include projects identified in the Master Plans and will provide sidewalks at missing segments, new sidewalk segments, crosswalks, pedestrian signals, and multipurpose trail segments creating a network supporting walking, biking, and transit needs of communities near Arundel Mills - MarylandLive!. Projects are consistent with recommendations in the adopted Small Area Plans, the prior Anne Arundel County Pedestrian and Bicycle Master Plan (2003), and the Transit Development Plan.

Legislation established funding to reduce impacts on neighboring communities of MarylandLive!.

#### **Benefit**

Service Expansion and Improved Efficiency. Provide network of pedestrian and bicycle facilities to safely and efficiently enhance accessibility to communities within a thee mile radius of Arundel Mills - MarylandLive!.



| Prior Year    |                                 |               |             |               |           |         | al Program | (\$000) | Beyond  |          |
|---------------|---------------------------------|---------------|-------------|---------------|-----------|---------|------------|---------|---------|----------|
| Project Total | Phase                           | Project Total | Approval    | FY2022        | FY2023    | FY2024  | FY2025     | FY2026  | FY2027  | 6 Years  |
| \$472,930     | Plans and Engineering           | \$2,472,930   | \$472,930   | \$0           | \$400     | \$400   | \$400      | \$400   | \$400   |          |
| \$5,000       | Land                            | \$30,000      | \$5,000     | \$0           | \$5       | \$5     | \$5        | \$5     | \$5     |          |
| \$16,999,543  | Construction                    | \$15,479,543  | \$5,479,543 | \$0           | \$2,000   | \$2,000 | \$2,000    | \$2,000 | \$2,000 |          |
| \$810,851     | Overhead                        | \$805,851     | \$330,851   | \$0           | \$95      | \$95    | \$95       | \$95    | \$95    |          |
| \$2,933,024   | Other                           | (\$66,976)    | (\$66,976)  | \$0           | \$0       | \$0     | \$0        | \$0     | \$0     |          |
| \$21,221,348  | Total                           | \$18,721,348  | \$6,221,348 | \$0           | \$2,500   | \$2,500 | \$2,500    | \$2,500 | \$2,500 |          |
| More          | (Less) Than Prior Year Program: | (\$2,500,000) | \$0         | (\$6,000,000) | (\$3,500) | \$1,500 | \$1,500    | \$1,500 | \$2,500 | Multi-Yr |

# **Capital Budget and Program**

H564000 Severn-Harman Ped Net Class: Roads & Bridges FY2022 Council Approved

#### **Project Status**

- 1. Current Status Of This Project: Active
- 2. Action Taken In Current Fiscal Year: Multi-Year
- 3. Action Required To Complete This Project: Multi-Year

#### **Change from Prior Year**

- 1. Change in Name or Description: None
- 2. Change in Total Project Cost: Added FY27 funding.
- 3. Change in Scope: None
- 4. Change in Timing: Updated costs to reflect annualized funding through program

Estimated Operating Budget Impact: Indeterminate

#### **Initial Total Project Cost Estimate**

FY 2015 \$3,100,000

#### **Financial Activity**

 Expended
 Encumbered
 Total

 April 1, 2020
 \$422,970
 \$915,950
 \$1,338,920

 April 1, 2021
 \$1,023,055
 \$1,469,784
 \$2,492,839

| Prior Year    |                                   |               | Prior       | Budget        |           | Beyond  |         |         |         |          |
|---------------|-----------------------------------|---------------|-------------|---------------|-----------|---------|---------|---------|---------|----------|
| Project Total | Funding                           | Project Total | Approval    | FY2022        | FY2023    | FY2024  | FY2025  | FY2026  | FY2027  | 6 Years  |
| \$21,221,348  | Video Lottery Impact Aid          | \$18,721,348  | \$6,221,348 | \$0           | \$2,500   | \$2,500 | \$2,500 | \$2,500 | \$2,500 |          |
| \$21,221,348  | Total                             | \$18,721,348  | \$6,221,348 | \$0           | \$2,500   | \$2,500 | \$2,500 | \$2,500 | \$2,500 |          |
| More          | e (Less) Than Prior Year Program: | (\$2,500,000) | \$0         | (\$6,000,000) | (\$3,500) | \$1,500 | \$1,500 | \$1,500 | \$2,500 | Multi-Yr |

# **Capital Budget and Program**

#### H564100 Arundel Mills LDC Roads

#### Class: Roads & Bridges

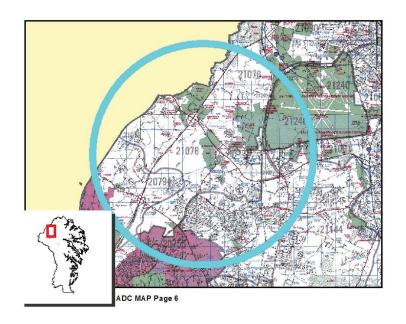
#### FY2022 Council Approved

#### **Description**

The project funds all aspects of road and pedestrian rehabilitation, and safety improvements as identified by the Anne Arundel County Arundel Mills - MarylandLive! Local Development Council for the purpose of improving motorist and pedestrian facilities for communities near Arundel Mills - MarylandLive!.

#### **Benefit**

Improved Efficiency to reduce impacts to neighboring communities within a three mile radius of Arundel Mills - MarylandLive!; Rehabilitation/Replacement and Corrective Maintenance to extend the useful life of County infrastructure.



| Prior Year    |                                 |               | Prior Budget |           |        | Capital Program (\$000) |        |        |        |          |
|---------------|---------------------------------|---------------|--------------|-----------|--------|-------------------------|--------|--------|--------|----------|
| Project Total | Phase                           | Project Total | Approval     | FY2022    | FY2023 | FY2024                  | FY2025 | FY2026 | FY2027 | 6 Years  |
| \$1,025,000   | Plans and Engineering           | \$1,100,000   | \$650,000    | \$75,000  | \$75   | \$75                    | \$75   | \$75   | \$75   |          |
| \$16,000      | Land                            | \$17,000      | \$11,000     | \$1,000   | \$1    | \$1                     | \$1    | \$1    | \$1    |          |
| \$3,056,374   | Construction                    | \$3,461,374   | \$1,031,374  | \$405,000 | \$405  | \$405                   | \$405  | \$405  | \$405  |          |
| \$245,153     | Overhead                        | \$264,153     | \$150,153    | \$19,000  | \$19   | \$19                    | \$19   | \$19   | \$19   |          |
| \$4,342,527   | Total                           | \$4,842,527   | \$1,842,527  | \$500,000 | \$500  | \$500                   | \$500  | \$500  | \$500  |          |
| More          | (Less) Than Prior Year Program: | \$500,000     | \$0          | \$0       | \$0    | \$0                     | \$0    | \$0    | \$500  | Multi-Yr |

# **Capital Budget and Program**

Class: Roads & Bridges FY2022 **Council Approved** H564100 **Arundel Mills LDC Roads** 

#### **Project Status**

1. Current Status Of This Project: Active

2. Action Taken In Current Fiscal Year: Multi-Year

3. Action Required To Complete This Project: Multi-Year

#### **Change from Prior Year**

1. Change in Name or Description: None

2. Change in Total Project Cost: Added FY27 funding.

3. Change in Scope: None

4. Change in Timing: None

**Estimated Operating Budget Impact:** Indeterminate

#### **Initial Total Project Cost Estimate**

#### FY 2015

\$3,900,000

#### **Financial Activity**

Expended **Encumbered** Total April 1, 2020 \$213,148 \$683,761 \$896,909 April 1, 2021 \$849,563 \$480,000 \$1,329,563

| Prior Year    |                                   |               | Prior       | Budget    |        | Beyond |        |        |        |          |
|---------------|-----------------------------------|---------------|-------------|-----------|--------|--------|--------|--------|--------|----------|
| Project Total | Funding                           | Project Total | Approval    | FY2022    | FY2023 | FY2024 | FY2025 | FY2026 | FY2027 | 6 Years  |
| \$4,342,527   | Video Lottery Impact Aid          | \$4,842,527   | \$1,842,527 | \$500,000 | \$500  | \$500  | \$500  | \$500  | \$500  |          |
| \$4,342,527   | Total                             | \$4,842,527   | \$1,842,527 | \$500,000 | \$500  | \$500  | \$500  | \$500  | \$500  |          |
| More          | e (Less) Than Prior Year Program: | \$500,000     | \$0         | \$0       | \$0    | \$0    | \$0    | \$0    | \$500  | Multi-Yr |

# **Capital Budget and Program**

## H566600 ADA ROW Compliance

Class: Roads & Bridges

FY2022 Council Approved

#### **Description**

Funds are requested for the rehabilitation of sidewalks, curb ramps, and accessible pedestrian signals within the public right of way, including ancillary work such as system-wide evaluations, to ensure compliance with Federal Americans with Disabilities Act (ADA) and Section 504 of the Rehabilitation Act of 1973.

# Location

# Countywide

#### **Benefit**

Federal and State Regulatory Compliance and corrective maintenance of County infrastructure to ensure Americans with Disability Act compliance.

| Prior Year    |                                 |               | Prior       | Budget      |         | Beyond  |         |         |         |          |
|---------------|---------------------------------|---------------|-------------|-------------|---------|---------|---------|---------|---------|----------|
| Project Total | Phase                           | Project Total | Approval    | FY2022      | FY2023  | FY2024  | FY2025  | FY2026  | FY2027  | 6 Years  |
| \$380,000     | Plans and Engineering           | \$380,000     | \$380,000   | \$0         | \$0     | \$0     | \$0     | \$0     | \$0     |          |
| \$7,297,993   | Construction                    | \$8,259,993   | \$2,487,993 | \$962,000   | \$962   | \$962   | \$962   | \$962   | \$962   |          |
| \$334,822     | Overhead                        | \$372,822     | \$144,822   | \$38,000    | \$38    | \$38    | \$38    | \$38    | \$38    |          |
| \$8,012,815   | Total                           | \$9,012,815   | \$3,012,815 | \$1,000,000 | \$1,000 | \$1,000 | \$1,000 | \$1,000 | \$1,000 |          |
| More          | (Less) Than Prior Year Program: | \$1,000,000   | \$0         | \$0         | \$0     | \$0     | \$0     | \$0     | \$1,000 | Multi-Yr |

# **Capital Budget and Program**

#### H566600 ADA ROW Compliance

#### Class: Roads & Bridges

#### FY2022 Council Approved

#### **Project Status**

- 1. Current Status Of This Project: Active
- 2. Action Taken In Current Fiscal Year: Multi-Year
- 3. Action Required To Complete This Project: Multi-Year

#### **Change from Prior Year**

- 1. Change in Name or Description: None
- 2. Change in Total Project Cost: Added FY27 funding.
- 3. Change in Scope: None
- 4. Change in Timing: None

**Estimated Operating Budget Impact:** Indeterminate

#### **Initial Total Project Cost Estimate**

| FY 2016 | \$400,000 |               | Expended    | Encumbered | Total       |
|---------|-----------|---------------|-------------|------------|-------------|
|         |           | April 1, 2020 | \$1,080,694 | \$579,653  | \$1,660,347 |
|         |           | April 1, 2021 | \$2,328,736 | \$341,800  | \$2,670,537 |

| Prior Year    |                                   |               | Prior       |             |         |         | Capital Program (\$000) |         |         |          |  |  |
|---------------|-----------------------------------|---------------|-------------|-------------|---------|---------|-------------------------|---------|---------|----------|--|--|
| Project Total | Funding                           | Project Total | Approval    | FY2022      | FY2023  | FY2024  | FY2025                  | FY2026  | FY2027  | 6 Years  |  |  |
| \$8,012,815   | General County Bonds              | \$9,012,815   | \$3,012,815 | \$1,000,000 | \$1,000 | \$1,000 | \$1,000                 | \$1,000 | \$1,000 |          |  |  |
| \$0           | General Fund PayGo                | \$0           | \$0         | \$0         | \$0     | \$0     | \$0                     | \$0     | \$0     |          |  |  |
| \$8,012,815   | Total                             | \$9,012,815   | \$3,012,815 | \$1,000,000 | \$1,000 | \$1,000 | \$1,000                 | \$1,000 | \$1,000 |          |  |  |
| More          | e (Less) Than Prior Year Program: | \$1,000,000   | \$0         | \$0         | \$0     | \$0     | \$0                     | \$0     | \$1,000 | Multi-Yr |  |  |

# **Capital Budget and Program**

## H566800 McKendree Rd/Lyons Creek

#### Class: Roads & Bridges

## FY2022 Council Approved

#### **Description**

This project is to remove and replace the culvert on McKendree Road over Lyons Creek to correct the structurally deficient condition of the existing multicell culvert.

This project is eligible for up to 80% construction cost funding through the Federal Highway Bridge Program (HBP).

# TRACYS Trop Service Control of the C

#### **Benefit**

Replacement of County Infrastructure to extend its useful life.

| Prior Year    |                                 |               | Prior       | Budget    |        | Beyond |        |        |        |         |
|---------------|---------------------------------|---------------|-------------|-----------|--------|--------|--------|--------|--------|---------|
| Project Total | Phase                           | Project Total | Approval    | FY2022    | FY2023 | FY2024 | FY2025 | FY2026 | FY2027 | 6 Years |
| \$273,000     | Plans and Engineering           | \$273,000     | \$273,000   | \$0       | \$0    | \$0    | \$0    | \$0    | \$0    | \$0     |
| \$10,000      | Land                            | \$10,000      | \$10,000    | \$0       | \$0    | \$0    | \$0    | \$0    | \$0    | \$0     |
| \$1,476,000   | Construction                    | \$1,476,000   | \$943,000   | \$533,000 | \$0    | \$0    | \$0    | \$0    | \$0    | \$0     |
| \$70,000      | Overhead                        | \$70,000      | \$61,000    | \$9,000   | \$0    | \$0    | \$0    | \$0    | \$0    | \$0     |
| \$1,829,000   | Total                           | \$1,829,000   | \$1,287,000 | \$542,000 | \$0    | \$0    | \$0    | \$0    | \$0    | \$0     |
| More          | (Less) Than Prior Year Program: | \$0           | \$0         | \$0       | \$0    | \$0    | \$0    | \$0    | \$0    | \$0     |

# **Capital Budget and Program**

H566800 McKendree Rd/Lyons Creek Class: Roads & Bridges FY2022 Council Approved

#### **Project Status**

- 1. Current Status Of This Project: Active
- 2. Action Taken In Current Fiscal Year: Design
- 3. Action Required To Complete This Project: Design, ROW, Construction, Performance

#### **Change from Prior Year**

- 1. Change in Name or Description: None
- 2. Change in Total Project Cost: None
- 3. Change in Scope: None
- 4. Change in Timing: None

Estimated Operating Budget Impact: Potential savings/cost avoidance

#### **Initial Total Project Cost Estimate**

| FY 2016 | \$1,159,000 |               | Expended  | Encumbered | Total     |
|---------|-------------|---------------|-----------|------------|-----------|
|         |             | April 1, 2020 | \$87,914  | \$110,250  | \$198,163 |
|         |             | April 1, 2021 | \$113,417 | \$92,551   | \$205,968 |

| Prior Year    |                                   |               | Prior       | Budget    |        | Beyond |        |        |        |         |
|---------------|-----------------------------------|---------------|-------------|-----------|--------|--------|--------|--------|--------|---------|
| Project Total | Funding                           | Project Total | Approval    | FY2022    | FY2023 | FY2024 | FY2025 | FY2026 | FY2027 | 6 Years |
| \$1,055,000   | General County Bonds              | \$1,055,000   | \$601,000   | \$454,000 | \$0    | \$0    | \$0    | \$0    | \$0    | \$0     |
| \$774,000     | Fed Bridge Repair Prgm            | \$774,000     | \$686,000   | \$88,000  | \$0    | \$0    | \$0    | \$0    | \$0    | \$0     |
| \$1,829,000   | Total                             | \$1,829,000   | \$1,287,000 | \$542,000 | \$0    | \$0    | \$0    | \$0    | \$0    | \$0     |
| More          | e (Less) Than Prior Year Program: | \$0           | \$0         | \$0       | \$0    | \$0    | \$0    | \$0    | \$0    | \$0     |

# **Capital Budget and Program**

## H569500 Gov Bridge Over Pax River

## Class: Roads & Bridges

## FY2022 Council Approved

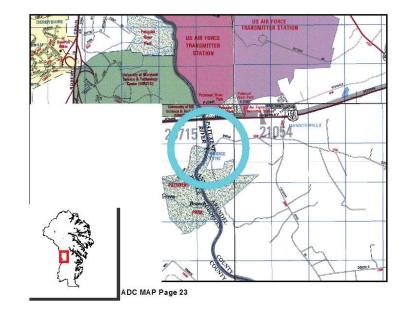
## Description

This project will reimburse Prince George's County for Anne Arundel County's share of the cost to replace the bridge along Governor Bridge Road over the Patuxent River.

This project is eligible for 80% construction cost funding through the Federal Highway Bridge Program (HBP).

#### **Benefit**

Replacement of shared infrastructure and improved safety.



| Prior Year    |                                 |               | Prior     | Budget |        | Beyond |        |        |        |         |
|---------------|---------------------------------|---------------|-----------|--------|--------|--------|--------|--------|--------|---------|
| Project Total | Phase                           | Project Total | Approval  | FY2022 | FY2023 | FY2024 | FY2025 | FY2026 | FY2027 | 6 Years |
| \$1,314,000   | Other                           | \$1,314,000   | \$946,000 | \$0    | \$368  | \$0    | \$0    | \$0    | \$0    | \$0     |
| \$1,314,000   | Total                           | \$1,314,000   | \$946,000 | \$0    | \$368  | \$0    | \$0    | \$0    | \$0    | \$0     |
| More          | (Less) Than Prior Year Program: | \$0           | \$0       | \$0    | \$0    | \$0    | \$0    | \$0    | \$0    | \$0     |

# **Capital Budget and Program**

H569500 Gov Bridge Over Pax River

Class: Roads & Bridges

FY2022 Co

**Council Approved** 

#### **Project Status**

- 1. Current Status Of This Project: Active
- 2. Action Taken In Current Fiscal Year: Planning
- 3. Action Required To Complete This Project: Design, Construction, Performance

#### **Change from Prior Year**

- 1. Change in Name or Description: None
- 2. Change in Total Project Cost: None
- 3. Change in Scope: None
- 4. Change in Timing: None

Estimated Operating Budget Impact: Potential savings/cost avoidance

#### **Initial Total Project Cost Estimate**

| FY 2017 | \$946,000 |               | Expended | Encumbered | Total |
|---------|-----------|---------------|----------|------------|-------|
|         |           | April 1, 2020 | \$0      | \$0        | \$0   |
|         |           | April 1, 2021 | \$0      | \$0        | \$0   |

| Prior Year    |                                   |               | Prior     | Budget |        | Beyond |        |        |        |         |
|---------------|-----------------------------------|---------------|-----------|--------|--------|--------|--------|--------|--------|---------|
| Project Total | Funding                           | Project Total | Approval  | FY2022 | FY2023 | FY2024 | FY2025 | FY2026 | FY2027 | 6 Years |
| \$1,314,000   | General County Bonds              | \$1,314,000   | \$946,000 | \$0    | \$368  | \$0    | \$0    | \$0    | \$0    | \$0     |
| \$1,314,000   | Total                             | \$1,314,000   | \$946,000 | \$0    | \$368  | \$0    | \$0    | \$0    | \$0    | \$0     |
| More          | e (Less) Than Prior Year Program: | \$0           | \$0       | \$0    | \$0    | \$0    | \$0    | \$0    | \$0    | \$0     |

# **Capital Budget and Program**

H569600 Monterey Ave Sidewalk Improv

Class: Roads & Bridges

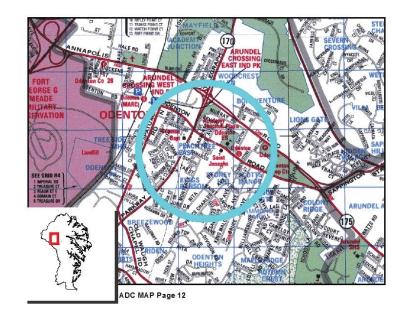
FY2022 Council Approved

#### **Description**

This project will provide sidewalk, curb and gutter, storm drain, and roadway improvements along Monterey Avenue between Odenton Road and June Drive.

#### **Benefit**

Improve vehicular and pedestrian safety. Primary community walking route to Odenton Elementary School.



| Prior Year    |                                 |               | Prior       | 9           |        | Capital Program (\$000) |        |        |        |         |  |
|---------------|---------------------------------|---------------|-------------|-------------|--------|-------------------------|--------|--------|--------|---------|--|
| Project Total | Phase                           | Project Total | Approval    | FY2022      | FY2023 | FY2024                  | FY2025 | FY2026 | FY2027 | 6 Years |  |
| \$441,000     | Plans and Engineering           | \$498,000     | \$441,000   | \$57,000    | \$0    | \$0                     | \$0    | \$0    | \$0    | \$0     |  |
| \$119,000     | Land                            | \$119,000     | \$119,000   | \$0         | \$0    | \$0                     | \$0    | \$0    | \$0    | \$0     |  |
| \$2,844,000   | Construction                    | \$2,826,000   | \$1,029,000 | \$1,797,000 | \$0    | \$0                     | \$0    | \$0    | \$0    | \$0     |  |
| \$136,000     | Overhead                        | \$138,000     | \$85,000    | \$53,000    | \$0    | \$0                     | \$0    | \$0    | \$0    | \$0     |  |
| \$3,540,000   | Total                           | \$3,581,000   | \$1,674,000 | \$1,907,000 | \$0    | \$0                     | \$0    | \$0    | \$0    | \$0     |  |
| More          | (Less) Than Prior Year Program: | \$41,000      | \$0         | \$41,000    | \$0    | \$0                     | \$0    | \$0    | \$0    | \$0     |  |

# **Capital Budget and Program**

H569600 Monterey Ave Sidewalk Improv Class: Roads & Bridges FY2022 Council Approved

#### **Project Status**

- 1. Current Status Of This Project: Active
- 2. Action Taken In Current Fiscal Year: Design
- 3. Action Required To Complete This Project: Design, ROW, Construction, Performance

#### **Change from Prior Year**

- 1. Change in Name or Description: None
- 2. Change in Total Project Cost: Increased due to current cost estimates and fiscal analysis
- 3. Change in Scope: None
- 4. Change in Timing: None

Estimated Operating Budget Impact: Less than \$100,000 per year

#### **Initial Total Project Cost Estimate**

| FY 2017 | \$1,302,000 |               | Expended  | Encumbered | Total     |
|---------|-------------|---------------|-----------|------------|-----------|
|         |             | April 1, 2020 | \$165,603 | \$240,114  | \$405,717 |
|         |             | April 1, 2021 | \$406,234 | \$56,873   | \$463,107 |

| Prior Year    |                                   |               | Prior       | 3           |        | Capital Program (\$000) |        |        |        |         |  |
|---------------|-----------------------------------|---------------|-------------|-------------|--------|-------------------------|--------|--------|--------|---------|--|
| Project Total | Funding                           | Project Total | Approval    | FY2022      | FY2023 | FY2024                  | FY2025 | FY2026 | FY2027 | 6 Years |  |
| \$172,000     | General County Bonds              | \$172,000     | \$172,000   | \$0         | \$0    | \$0                     | \$0    | \$0    | \$0    | \$0     |  |
| \$3,368,000   | Other Funding Sources             | \$3,409,000   | \$1,502,000 | \$1,907,000 | \$0    | \$0                     | \$0    | \$0    | \$0    | \$0     |  |
| \$3,540,000   | Total                             | \$3,581,000   | \$1,674,000 | \$1,907,000 | \$0    | \$0                     | \$0    | \$0    | \$0    | \$0     |  |
| More          | e (Less) Than Prior Year Program: | \$41,000      | \$0         | \$41,000    | \$0    | \$0                     | \$0    | \$0    | \$0    | \$0     |  |

# **Capital Budget and Program**

## H573100 Race Road - Jessup Village

## Class: Roads & Bridges

#### FY2022 Council Approved

#### **Description**

This project will design, acquire rights of way, and construct improvements along MD 175 (Annapolis Road), Redbud Avenue, Champion Forest Avenue, Chestnut Avenue, Race Road, and National Business Parkway providing improved vehicular, bicycle, and pedestrian access to the new Jessup Elementary School and the corridor.

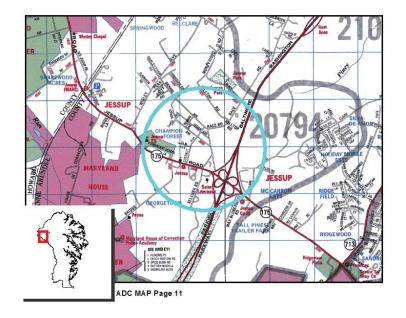
This project is 65% Impact Fee eligible in districts 6 and 35% in District 4.

#### **Benefit**

Improve vehicular, bicycle, and pedestrian safety, accessibility and mobility in the area.

#### **Amendment History**

CC removed \$500k via AMD #21 to Bill 36-17.



| Prior Year    |                                 |               | Prior        | Budget        |           | Capital Program (\$000) |        |        |        |         |
|---------------|---------------------------------|---------------|--------------|---------------|-----------|-------------------------|--------|--------|--------|---------|
| Project Total | Phase                           | Project Total | Approval     | FY2022        | FY2023    | FY2024                  | FY2025 | FY2026 | FY2027 | 6 Years |
| \$2,342,000   | Plans and Engineering           | \$1,328,000   | \$2,342,000  | \$0           | (\$1,014) | \$0                     | \$0    | \$0    | \$0    | \$0     |
| \$5,946,000   | Land                            | \$3,554,000   | \$5,946,000  | \$0           | (\$2,392) | \$0                     | \$0    | \$0    | \$0    | \$0     |
| \$9,850,000   | Construction                    | \$19,123,000  | \$5,688,000  | \$0           | \$13,435  | \$0                     | \$0    | \$0    | \$0    | \$0     |
| \$932,000     | Overhead                        | \$961,000     | \$724,000    | \$0           | \$237     | \$0                     | \$0    | \$0    | \$0    | \$0     |
| \$0           | Other                           | \$0           | \$0          | \$0           | \$0       | \$0                     | \$0    | \$0    | \$0    | \$0     |
| \$19,070,000  | Total                           | \$24,966,000  | \$14,700,000 | \$0           | \$10,266  | \$0                     | \$0    | \$0    | \$0    | \$0     |
| More          | (Less) Than Prior Year Program: | \$5,896,000   | \$0          | (\$4,370,000) | \$10,266  | \$0                     | \$0    | \$0    | \$0    | \$0     |

# **Capital Budget and Program**

H573100 Race Road - Jessup Village Class: Roads & Bridges FY2022 Council Approved

#### **Project Status**

- 1. Current Status Of This Project: Active
- 2. Action Taken In Current Fiscal Year: Design, ROW
- 3. Action Required To Complete This Project: Design, ROW, Construction, Performance

#### **Change from Prior Year**

- 1. Change in Name or Description: None
- 2. Change in Total Project Cost: Increase based on most current cost estimates and fiscal analysis.
- 3. Change in Scope: None
- 4. Change in Timing: Deferred the balance of construction funding to FY23 based on current schedule

Estimated Operating Budget Impact: Less than \$100,000 per year

#### **Initial Total Project Cost Estimate**

| FY 2018 | \$19,070,000 |               | Expended  | Encumbered | Total       |
|---------|--------------|---------------|-----------|------------|-------------|
|         |              | April 1, 2020 | \$293,267 | \$602,705  | \$895,972   |
|         |              | April 1, 2021 | \$729,896 | \$374,390  | \$1,104,286 |

| Prior Year    |                                   |               | Prior        | Budget        |          | Capit  | al Program ( | (\$000) |        | Beyond<br>6 Years |
|---------------|-----------------------------------|---------------|--------------|---------------|----------|--------|--------------|---------|--------|-------------------|
| Project Total | Funding                           | Project Total | Approval     | FY2022        | FY2023   | FY2024 | FY2025       | FY2026  | FY2027 |                   |
| \$245,000     | General County Bonds              | \$0           | \$0          | \$0           | \$0      | \$0    | \$0          | \$0     | \$0    | \$0               |
|               | PPI Fund Bonds                    | \$4,577,000   | \$0          | \$0           | \$4,577  | \$0    | \$0          | \$0     | \$0    | \$0               |
| \$0           | General Fund PayGo                | \$0           | \$0          | \$0           | \$0      | \$0    | \$0          | \$0     | \$0    | \$0               |
| \$0           | Hwy Impact Fees Dist 1            | \$0           | \$0          | \$0           | \$0      | \$0    | \$0          | \$0     | \$0    | \$0               |
| \$3,615,000   | Hwy Impact Fees Dist 4            | \$5,679,000   | \$2,090,000  | \$0           | \$3,589  | \$0    | \$0          | \$0     | \$0    | \$0               |
| \$12,350,000  | Hwy Impact Fees Dist 6            | \$11,850,000  | \$9,750,000  | \$0           | \$2,100  | \$0    | \$0          | \$0     | \$0    | \$0               |
| \$2,860,000   | Developer Contribution            | \$2,860,000   | \$2,860,000  | \$0           | \$0      | \$0    | \$0          | \$0     | \$0    | \$0               |
| \$0           | Miscellaneous                     | \$0           | \$0          | \$0           | \$0      | \$0    | \$0          | \$0     | \$0    | \$0               |
| \$19,070,000  | Total                             | \$24,966,000  | \$14,700,000 | \$0           | \$10,266 | \$0    | \$0          | \$0     | \$0    | \$0               |
| More          | e (Less) Than Prior Year Program: | \$5,896,000   | \$0          | (\$4,370,000) | \$10,266 | \$0    | \$0          | \$0     | \$0    | \$0               |

# **Capital Budget and Program**

H575400 Alley Reconstruction

Class: Roads & Bridges

FY2022 Council Approved

#### **Description**

Funds are requested for the reconstruction / rehabilitation of County owned alleys and associated ancillary work.

# **Location**

# Countywide

#### **Benefit**

Rehabilitation of deteriorated alleys providing community enhancement.

| Prior Year    |                                 |               | Prior       | Budget    |        | Beyond |        |        |        |         |
|---------------|---------------------------------|---------------|-------------|-----------|--------|--------|--------|--------|--------|---------|
| Project Total | Phase                           | Project Total | Approval    | FY2022    | FY2023 | FY2024 | FY2025 | FY2026 | FY2027 | 6 Years |
| \$3,838,000   | Construction                    | \$4,052,714   | \$1,166,714 | \$481,000 | \$481  | \$481  | \$481  | \$481  | \$481  | \$0     |
| \$162,000     | Overhead                        | \$171,007     | \$57,007    | \$19,000  | \$19   | \$19   | \$19   | \$19   | \$19   | \$0     |
| \$4,000,000   | Total                           | \$4,223,720   | \$1,223,720 | \$500,000 | \$500  | \$500  | \$500  | \$500  | \$500  | \$0     |
| More          | (Less) Than Prior Year Program: | \$223,720     | (\$276,280) | \$0       | \$0    | \$0    | \$0    | \$0    | \$500  | \$0     |

# **Capital Budget and Program**

H575400 Alley Reconstruction Class: Roads & Bridges FY2022 Council Approved

#### **Project Status**

1. Current Status Of This Project: Active

2. Action Taken In Current Fiscal Year: Multi-Year

3. Action Required To Complete This Project: Multi-Year

#### **Change from Prior Year**

1. Change in Name or Description: None

2. Change in Total Project Cost: Added FY27 funding.

3. Change in Scope: None

4. Change in Timing: None

Estimated Operating Budget Impact: Potential savings/cost avoidance

#### **Initial Total Project Cost Estimate**

| FY 2019 | \$500,000 |               | Expended  | Encumbered | Total       |
|---------|-----------|---------------|-----------|------------|-------------|
|         |           | April 1, 2020 | \$533,500 | \$177,831  | \$711,331   |
|         |           | April 1, 2021 | \$562,103 | \$568,056  | \$1,130,159 |

| Prior Year    |                                 |               | Prior       | Budget    |        | Beyond |        |        |        |         |
|---------------|---------------------------------|---------------|-------------|-----------|--------|--------|--------|--------|--------|---------|
| Project Total | Funding                         | Project Total | Approval    | FY2022    | FY2023 | FY2024 | FY2025 | FY2026 | FY2027 | 6 Years |
| \$4,000,000   | General County Bonds            | \$4,223,720   | \$1,223,720 | \$500,000 | \$500  | \$500  | \$500  | \$500  | \$500  | \$0     |
| \$4,000,000   | Total                           | \$4,223,720   | \$1,223,720 | \$500,000 | \$500  | \$500  | \$500  | \$500  | \$500  | \$0     |
| More          | (Less) Than Prior Year Program: | \$223,720     | (\$276,280) | \$0       | \$0    | \$0    | \$0    | \$0    | \$500  | \$0     |

# **Capital Budget and Program**

## H575500 MD 170 Widening

Class: Roads & Bridges

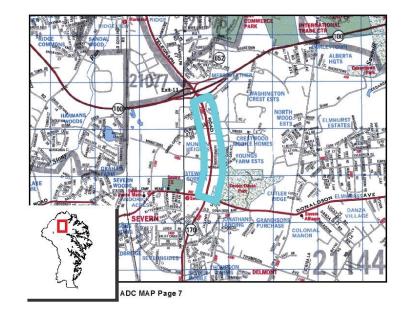
FY2022 Council Approved

#### **Description**

This project will contribute funds to a SHA project to add capacity and improve traffic operations along MD 170 between MD 100 and MD 174. Improvements include vehicular travel lanes as well as bicycle lanes and sidewalks.

This project is 100% eligible for use of impact fees in District 1.

#### **Benefit**



| Prior Year   |               |                                 |               | Prior    | Prior Budget  |         | Capital Program (\$000) |        |        |        |         |  |
|--------------|---------------|---------------------------------|---------------|----------|---------------|---------|-------------------------|--------|--------|--------|---------|--|
| Project Tota | Project Total | Phase                           | Project Total | Approval | FY2022        | FY2023  | FY2024                  | FY2025 | FY2026 | FY2027 | 6 Years |  |
|              | \$5,000,000   | Other                           | \$5,000,000   | \$0      | \$100,000     | \$4,900 | \$0                     | \$0    | \$0    | \$0    | \$0     |  |
|              | \$5,000,000   | Total                           | \$5,000,000   | \$0      | \$100,000     | \$4,900 | \$0                     | \$0    | \$0    | \$0    | \$0     |  |
|              | More          | (Less) Than Prior Year Program: | \$0           | \$0      | (\$4,900,000) | \$4,900 | \$0                     | \$0    | \$0    | \$0    | \$0     |  |

# **Capital Budget and Program**

#### **H575500** MD 170 Widening

## Class: Roads & Bridges

#### FY2022 Council Approved

#### **Project Status**

- 1. Current Status Of This Project: Programmed
- 2. Action Taken In Current Fiscal Year: None
- 3. Action Required To Complete This Project: None

#### **Change from Prior Year**

- 1. Change in Name or Description: None
- 2. Change in Total Project Cost: None
- 3. Change in Scope: None
- 4. Change in Timing: Deferred contribution to FY23 based on current MDOT SHA schedule.

#### **Estimated Operating Budget Impact: None**

#### **Initial Total Project Cost Estimate**

| FY 2019 | \$2,000,000 |               | Expended | Encumbered | Total |
|---------|-------------|---------------|----------|------------|-------|
|         |             | April 1, 2020 | \$0      | \$0        | \$0   |
|         |             | April 1, 2021 | \$0      | \$0        | \$0   |

| Prior Year    |                                   |               | Prior    | Budget        |         | Capit  | al Program ( | \$000) |        | Beyond  |
|---------------|-----------------------------------|---------------|----------|---------------|---------|--------|--------------|--------|--------|---------|
| Project Total | Funding                           | Project Total | Approval | FY2022        | FY2023  | FY2024 | FY2025       | FY2026 | FY2027 | 6 Years |
| \$0           | General County Bonds              | \$0           | \$0      | \$0           | \$0     | \$0    | \$0          | \$0    | \$0    | \$0     |
| \$5,000,000   | Hwy Impact Fees Dist 1            | \$4,900,000   | \$0      | \$0           | \$4,900 | \$0    | \$0          | \$0    | \$0    | \$0     |
|               | Developer Contribution            | \$100,000     | \$0      | \$100,000     | \$0     | \$0    | \$0          | \$0    | \$0    | \$0     |
| \$5,000,000   | Total                             | \$5,000,000   | \$0      | \$100,000     | \$4,900 | \$0    | \$0          | \$0    | \$0    | \$0     |
| More          | e (Less) Than Prior Year Program: | \$0           | \$0      | (\$4,900,000) | \$4,900 | \$0    | \$0          | \$0    | \$0    | \$0     |

# **Capital Budget and Program**

H575600 Jumpers Hole Rd Improvements

Class: Roads & Bridges

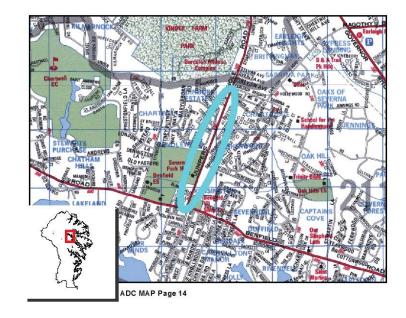
FY2022 Council Approved

#### **Description**

This project will design, acquire rights of way, and construct improvements along Jumpers Hole Road from Benfield Boulevard to Earleigh Heights / Kinder Road / Kinder Park. Improvements include a shared use path along the west side, a sidewalk along the east side, and bike lanes along the road.

This project is 100% eligible for use of impact fees in District 3.

**Benefit** 



| Prior Year    |                                 |               | Prior    | Budget    |         | Capital Program (\$000) |          |        |        |         |  |
|---------------|---------------------------------|---------------|----------|-----------|---------|-------------------------|----------|--------|--------|---------|--|
| Project Total | Phase                           | Project Total | Approval | FY2022    | FY2023  | FY2024                  | FY2025   | FY2026 | FY2027 | 6 Years |  |
| \$924,000     | Plans and Engineering           | \$924,000     | \$0      | \$924,000 | \$0     | \$0                     | \$0      | \$0    | \$0    | \$0     |  |
| \$151,000     | Land                            | \$151,000     | \$0      | \$0       | \$0     | \$151                   | \$0      | \$0    | \$0    | \$0     |  |
| \$10,580,000  | Construction                    | \$9,728,000   | \$0      | \$0       | \$0     | \$0                     | \$9,728  | \$0    | \$0    | \$0     |  |
| \$466,000     | Overhead                        | \$432,000     | \$0      | \$37,000  | \$0     | \$6                     | \$389    | \$0    | \$0    | \$0     |  |
| \$12,121,000  | Total                           | \$11,235,000  | \$0      | \$961,000 | \$0     | \$157                   | \$10,117 | \$0    | \$0    | \$0     |  |
| More          | (Less) Than Prior Year Program: | (\$886,000)   | \$0      | \$961,000 | (\$961) | \$0                     | (\$886)  | \$0    | \$0    | \$0     |  |

# **Capital Budget and Program**

H575600 Jumpers Hole Rd Improvements Class: Roads & Bridges FY2022 Council Approved

#### **Project Status**

- 1. Current Status Of This Project: Programmed
- 2. Action Taken In Current Fiscal Year: None
- 3. Action Required To Complete This Project: Design, ROW, Construction, Performance

#### **Change from Prior Year**

- 1. Change in Name or Description: None
- 2. Change in Total Project Cost: None
- 3. Change in Scope: None
- 4. Change in Timing: Advanced design funding to FY22.

Estimated Operating Budget Impact: Less than \$100,000 per year

#### **Initial Total Project Cost Estimate**

| FY 2019 | \$1,466,000 |               | Expended | Encumbered | Total |
|---------|-------------|---------------|----------|------------|-------|
|         |             | April 1, 2020 | \$0      | \$0        | \$0   |
|         |             | April 1, 2021 | \$0      | \$0        | \$0   |

| Prior Year    |                                   |               | Prior    | Budget    |         | Beyond |          |         |        |         |
|---------------|-----------------------------------|---------------|----------|-----------|---------|--------|----------|---------|--------|---------|
| Project Total | Funding                           | Project Total | Approval | FY2022    | FY2023  | FY2024 | FY2025   | FY2026  | FY2027 | 6 Years |
| \$12,121,000  | General County Bonds              | \$7,817,000   | \$0      | \$0       | \$0     | \$0    | \$8,617  | (\$800) | \$0    | \$0     |
|               | Hwy Impact Fees Dist 3            | \$3,418,000   | \$0      | \$961,000 | \$0     | \$157  | \$1,500  | \$800   | \$0    | \$0     |
| \$12,121,000  | Total                             | \$11,235,000  | \$0      | \$961,000 | \$0     | \$157  | \$10,117 | \$0     | \$0    | \$0     |
| More          | e (Less) Than Prior Year Program: | (\$886,000)   | \$0      | \$961,000 | (\$961) | \$0    | (\$886)  | \$0     | \$0    | \$0     |

# **Capital Budget and Program**

#### H575700 MD 214 & Loch Haven Road

#### Class: Roads & Bridges

#### FY2022 Council Approved

#### **Description**

This project will design, acquire rights of way, and construct improvements consisting of an additional westbound travel lane along MD 214 from MD 468 to east of Loch Haven Road, including bicycle compatible shoulders and intersection improvements at Loch Haven Road.

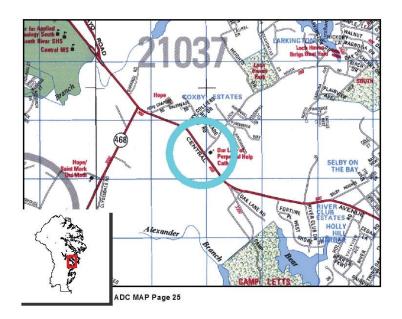
This project is 100% eligible for use of impact fees in District 5.

#### **Benefit**

To improve traffic level of service along the MD 214 corridor; add shoulders for emergency vehicle and bicycle access.

#### **Amendment History**

Council switched funding sources via Bill 66-20; removed bonds and replaced it with Impact Fees and PPI Fund bonds.



| Prior Year    |                                 |               | Prior       | Budget        |         | Capital Program (\$000) |        |        |        |         |  |
|---------------|---------------------------------|---------------|-------------|---------------|---------|-------------------------|--------|--------|--------|---------|--|
| Project Total | Phase                           | Project Total | Approval    | FY2022        | FY2023  | FY2024                  | FY2025 | FY2026 | FY2027 | 6 Years |  |
| \$739,000     | Plans and Engineering           | \$739,000     | \$739,000   | \$0           | \$0     | \$0                     | \$0    | \$0    | \$0    | \$0     |  |
| \$4,443,000   | Land                            | \$4,443,000   | \$975,000   | \$0           | \$3,468 | \$0                     | \$0    | \$0    | \$0    | \$0     |  |
| \$8,851,000   | Construction                    | \$8,489,000   | \$0         | \$0           | \$0     | \$8,489                 | \$0    | \$0    | \$0    | \$0     |  |
| \$561,000     | Overhead                        | \$544,000     | \$81,000    | \$0           | \$139   | \$324                   | \$0    | \$0    | \$0    | \$0     |  |
| \$14,594,000  | Total                           | \$14,215,000  | \$1,795,000 | \$0           | \$3,607 | \$8,813                 | \$0    | \$0    | \$0    | \$0     |  |
| More          | (Less) Than Prior Year Program: | (\$379,000)   | \$0         | (\$3,607,000) | \$3,607 | (\$379)                 | \$0    | \$0    | \$0    | \$0     |  |

# **Capital Budget and Program**

H575700 MD 214 & Loch Haven Road Class: Roads & Bridges FY2022 Council Approved

#### **Project Status**

- 1. Current Status Of This Project: Active
- 2. Action Taken In Current Fiscal Year: Planning
- 3. Action Required To Complete This Project: Design, ROW, Construction, Performance

#### **Change from Prior Year**

- 1. Change in Name or Description: None
- 2. Change in Total Project Cost: None
- 3. Change in Scope: None
- 4. Change in Timing: Deferred ROW to FY23

Estimated Operating Budget Impact: None

#### **Initial Total Project Cost Estimate**

FY 2019 \$3,908,000

#### **Financial Activity**

Expended Encumbered Total

**April 1, 2020** \$4,149 **April 1, 2021** \$10,228

| Prior Year    |                                   |               |             | Budget        |         | Beyond  |         |        |        |         |
|---------------|-----------------------------------|---------------|-------------|---------------|---------|---------|---------|--------|--------|---------|
| Project Total | Funding                           | Project Total | Approval    | FY2022        | FY2023  | FY2024  | FY2025  | FY2026 | FY2027 | 6 Years |
| \$13,674,000  | General County Bonds              | \$8,395,000   | \$382,000   | \$0           | \$0     | \$8,213 | (\$200) | \$0    | \$0    | \$0     |
|               | PPI Fund Bonds                    | \$4,300,000   | \$893,000   | \$0           | \$3,407 | \$0     | \$0     | \$0    | \$0    | \$0     |
| \$920,000     | Hwy Impact Fees Dist 5            | \$1,520,000   | \$520,000   | \$0           | \$200   | \$600   | \$200   | \$0    | \$0    | \$0     |
| \$14,594,000  | Total                             | \$14,215,000  | \$1,795,000 | \$0           | \$3,607 | \$8,813 | \$0     | \$0    | \$0    | \$0     |
| More          | e (Less) Than Prior Year Program: | (\$379,000)   | \$0         | (\$3,607,000) | \$3,607 | (\$379) | \$0     | \$0    | \$0    | \$0     |

# **Capital Budget and Program**

#### H578400 Transit Improvements

Class: Roads & Bridges

FY2022 Council Approved

## **Description**

This project is for the installation of new transit improvements including concrete pads, shelters, benches, bike racks, bike lockers, bike racks on buses, etc.; as well as the maintenance and repair of existing transit improvements on County or State right-of-way for services operated by or in coordination with the Office of Transportation.

## Location

# Countywide

#### **Benefit**

These improvements will improve conditions for transit riders, expanding potential pool of users and increasing ridership. It will also expand the transit services offered, particularly with bike share or other similar infrastructure installation.

| Prior Year                           |                       |               | Prior     | Budget   | Capital Program (\$000) |        |        |        |        | Beyond  |
|--------------------------------------|-----------------------|---------------|-----------|----------|-------------------------|--------|--------|--------|--------|---------|
| Project Total                        | Phase                 | Project Total | Approval  | FY2022   | FY2023                  | FY2024 | FY2025 | FY2026 | FY2027 | 6 Years |
| \$112,000                            | Plans and Engineering | \$128,000     | \$32,000  | \$16,000 | \$16                    | \$16   | \$16   | \$16   | \$16   | \$0     |
| \$7,000                              | Land                  | \$8,000       | \$2,000   | \$1,000  | \$1                     | \$1    | \$1    | \$1    | \$1    | \$0     |
| \$216,000                            | Construction          | \$247,000     | \$61,000  | \$31,000 | \$31                    | \$31   | \$31   | \$31   | \$31   | \$0     |
| \$15,000                             | Overhead              | \$17,000      | \$5,000   | \$2,000  | \$2                     | \$2    | \$2    | \$2    | \$2    | \$0     |
| \$350,000                            | Total                 | \$400,000     | \$100,000 | \$50,000 | \$50                    | \$50   | \$50   | \$50   | \$50   | \$0     |
| More (Less) Than Prior Year Program: |                       | \$50,000      | \$0       | \$0      | \$0                     | \$0    | \$0    | \$0    | \$50   | \$0     |

# **Capital Budget and Program**

#### H578400 Transit Improvements

#### Class: Roads & Bridges

#### FY2022

## **Council Approved**

#### **Project Status**

- 1. Current Status Of This Project: Active
- 2. Action Taken In Current Fiscal Year: Multi-Year
- 3. Action Required To Complete This Project: Multi-Year

#### **Change from Prior Year**

- 1. Change in Name or Description: None
- 2. Change in Total Project Cost: Added FY27 funding.
- 3. Change in Scope: None
- 4. Change in Timing: None

Estimated Operating Budget Impact: Less than \$100,000 per year

#### **Initial Total Project Cost Estimate**

| FY 0 | \$0 |               | Expended | Encumbered | Total |
|------|-----|---------------|----------|------------|-------|
|      |     | April 1, 2020 | \$0      | \$0        | \$0   |
|      |     | April 1, 2021 | \$0      | \$0        | \$0   |

| Prior Year    |                                   |               | Prior     | Budget   |        | Beyond |        |        |        |         |
|---------------|-----------------------------------|---------------|-----------|----------|--------|--------|--------|--------|--------|---------|
| Project Total | Funding                           | Project Total | Approval  | FY2022   | FY2023 | FY2024 | FY2025 | FY2026 | FY2027 | 6 Years |
| \$350,000     | General County Bonds              | \$400,000     | \$100,000 | \$50,000 | \$50   | \$50   | \$50   | \$50   | \$50   | \$0     |
| \$350,000     | Total                             | \$400,000     | \$100,000 | \$50,000 | \$50   | \$50   | \$50   | \$50   | \$50   | \$0     |
| More          | e (Less) Than Prior Year Program: | \$50,000      | \$0       | \$0      | \$0    | \$0    | \$0    | \$0    | \$50   | \$0     |

# **Capital Budget and Program**

#### H578500 Transportation Placeholder

Class: Roads & Bridges

FY2022 Council Approved

## **Description**

The sole purpose of this project is to serve as a "place holder" in the program years of the capital improvement program (CIP). In this way funding can be allocated in the CIP for the orderly pursuit of a large list of "Unfunded Requests" for road projects with the primary purpose of increasing road capacity and reducing the most congested roadways within the County without requiring the premature identification of the most cost efficient and programmatically effective improvements.

Location

This project will not be the subject of any appropriation and therefore no expenditures will ever accrue against this project.

Countywide

#### **Benefit**

Provides for the reservation of funds in the program years of the CIP pending the results of a collaborative review to determine the scope and timing of the most cost efficient and programmatically effective improvements.

| Prior Year    |                                 |                | Prior    | Budget |         | Capit      | al Program | (\$000) |        | Beyond  |
|---------------|---------------------------------|----------------|----------|--------|---------|------------|------------|---------|--------|---------|
| Project Total | Phase                           | Project Total  | Approval | FY2022 | FY2023  | FY2024     | FY2025     | FY2026  | FY2027 | 6 Years |
| \$19,251,000  | Other                           | \$8,434,000    | \$0      | \$0    | \$8,434 | \$0        | \$0        | \$0     | \$0    | \$0     |
| \$19,251,000  | Total                           | \$8,434,000    | \$0      | \$0    | \$8,434 | \$0        | \$0        | \$0     | \$0    | \$0     |
| More          | (Less) Than Prior Year Program: | (\$10,817,000) | \$0      | \$0    | \$8,434 | (\$19,251) | \$0        | \$0     | \$0    | \$0     |

# **Capital Budget and Program**

H578500 Transportation Placeholder Class: Roads & Bridges FY2022 Council Approved

#### **Project Status**

1. Current Status Of This Project: Programmed

2. Action Taken In Current Fiscal Year: None

3. Action Required To Complete: None

#### **Change from Prior Year**

- 1. Change in Name or Description: None
- 2. Change in Total Project Cost: Reduced cost based on allocation of funding to projects.
- 3. Change in Scope: None
- 4. Change in Timing: None

**Estimated Operating Budget Impact:** Indeterminate

#### **Initial Total Project Cost Estimate**

| FY 0 | \$0 |               | Expended | Encumbered | Total |
|------|-----|---------------|----------|------------|-------|
|      |     | April 1, 2020 | \$0      | \$0        | \$0   |
|      |     | April 1, 2021 | \$0      | \$0        | \$0   |

| Prior Year    |                                   |                | Prior    |        |         | Beyond     |        |        |        |         |
|---------------|-----------------------------------|----------------|----------|--------|---------|------------|--------|--------|--------|---------|
| Project Total | Funding                           | Project Total  | Approval | FY2022 | FY2023  | FY2024     | FY2025 | FY2026 | FY2027 | 6 Years |
| \$0           | General County Bonds              | \$0            | \$0      | \$0    | \$0     | \$0        | \$0    | \$0    | \$0    | \$0     |
| \$19,251,000  | PPI Fund Bonds                    | \$8,434,000    | \$0      | \$0    | \$8,434 | \$0        | \$0    | \$0    | \$0    | \$0     |
| \$19,251,000  | Total                             | \$8,434,000    | \$0      | \$0    | \$8,434 | \$0        | \$0    | \$0    | \$0    | \$0     |
| More          | e (Less) Than Prior Year Program: | (\$10,817,000) | \$0      | \$0    | \$8,434 | (\$19,251) | \$0    | \$0    | \$0    | \$0     |

# **Capital Budget and Program**

## H580800 Hanover Road/Deep Run

Class: Roads & Bridges

FY2022 Council Approved

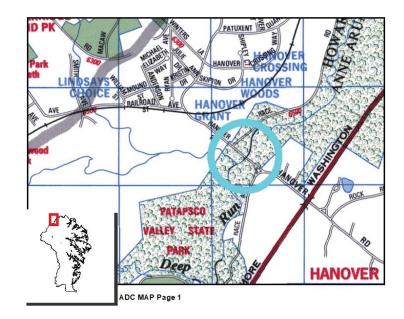
## Description

This project will replace the existing bridge along Hanover Road over Deep Run due to its deteriorating condition.

The project is eligible for up to 80% construction cost funding through the Federal Highway Bridge Program (HBP).

#### **Benefit**

Replacement of County infrastructure to extend useful life.



| Prior Year    |                                 |               | Prior Budget | Budget   | Capital Program (\$000) |        |        |        |        | Beyond  |
|---------------|---------------------------------|---------------|--------------|----------|-------------------------|--------|--------|--------|--------|---------|
| Project Total | Phase                           | Project Total | Approval     | FY2022   | FY2023                  | FY2024 | FY2025 | FY2026 | FY2027 | 6 Years |
| \$143,000     | Plans and Engineering           | \$143,000     | \$143,000    | \$0      | \$0                     | \$0    | \$0    | \$0    | \$0    | \$0     |
| \$41,000      | Land                            | \$41,000      | \$0          | \$41,000 | \$0                     | \$0    | \$0    | \$0    | \$0    | \$0     |
| \$0           | Construction                    | \$0           | \$0          | \$0      | \$0                     | \$0    | \$0    | \$0    | \$0    | \$0     |
| \$8,000       | Other                           | \$8,000       | \$6,000      | \$2,000  | \$0                     | \$0    | \$0    | \$0    | \$0    | \$0     |
| \$192,000     | Total                           | \$192,000     | \$149,000    | \$43,000 | \$0                     | \$0    | \$0    | \$0    | \$0    | \$0     |
| More          | (Less) Than Prior Year Program: | \$0           | \$0          | \$0      | \$0                     | \$0    | \$0    | \$0    | \$0    | \$0     |

# **Capital Budget and Program**

H580800 Hanover Road/Deep Run Class: Roads & Bridges FY2022 Council Approved

#### **Project Status**

- 1. Current Status Of This Project: Active
- 2. Action Taken In Current Fiscal Year: Planning, Design
- 3. Action Required To Complete This Project: Design, ROW, Construction, Performance

#### **Change from Prior Year**

- 1. Change in Name or Description: Add "Construction funding will be applied to this project when the Design and ROW phases are complete, from project H581100, Bridge Construction Placeholder."
- 2. Change in Total Project Cost: None
- 3. Change in Scope: None
- 4. Change in Timing: None

#### **Estimated Operating Budget Impact:**

#### **Initial Total Project Cost Estimate**

| FY 0 | \$0 |               | Expended | Encumbered | Total     |
|------|-----|---------------|----------|------------|-----------|
|      |     | April 1, 2020 | \$0      | \$0        | \$0       |
|      |     | April 1, 2021 | \$3,988  | \$101,000  | \$104,988 |

| Prior Year    |                                   |               | Prior     | Budget   | Capital Program (\$000) |        |        |        |        | Beyond  |
|---------------|-----------------------------------|---------------|-----------|----------|-------------------------|--------|--------|--------|--------|---------|
| Project Total | Funding                           | Project Total | Approval  | FY2022   | FY2023                  | FY2024 | FY2025 | FY2026 | FY2027 | 6 Years |
| \$192,000     | General County Bonds              | \$192,000     | \$149,000 | \$43,000 | \$0                     | \$0    | \$0    | \$0    | \$0    | \$0     |
| \$0           | Fed Bridge Repair Prgm            | \$0           | \$0       | \$0      | \$0                     | \$0    | \$0    | \$0    | \$0    | \$0     |
| \$0           | Miscellaneous                     | \$0           | \$0       | \$0      | \$0                     | \$0    | \$0    | \$0    | \$0    | \$0     |
| \$192,000     | Total                             | \$192,000     | \$149,000 | \$43,000 | \$0                     | \$0    | \$0    | \$0    | \$0    | \$0     |
| More          | e (Less) Than Prior Year Program: | \$0           | \$0       | \$0      | \$0                     | \$0    | \$0    | \$0    | \$0    | \$0     |

# **Capital Budget and Program**

## H580900 Conway Rd/Little Pax River

## Class: Roads & Bridges

## FY2022 Council Approved

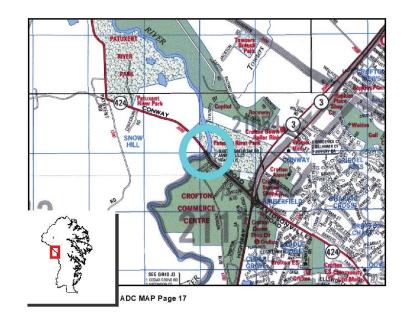
#### **Description**

This project will replace the existing bridge along Conway Road over the Little Patuxent River due to its deteriorating condition.

This project is eligible for up to 80% construction cost funding through the Federal Highway Bridge Program (HBP).

# Benefit

Replacement of County infrastructure to extend useful life.



| Prior Year    |                                 |               |           | Prior Budget |        | Capital Program (\$000) |        |        |        |         |
|---------------|---------------------------------|---------------|-----------|--------------|--------|-------------------------|--------|--------|--------|---------|
| Project Total | Phase                           | Project Total | Approval  | FY2022       | FY2023 | FY2024                  | FY2025 | FY2026 | FY2027 | 6 Years |
| \$375,000     | Plans and Engineering           | \$375,000     | \$375,000 | \$0          | \$0    | \$0                     | \$0    | \$0    | \$0    | \$0     |
| \$48,000      | Land                            | \$48,000      | \$0       | \$48,000     | \$0    | \$0                     | \$0    | \$0    | \$0    | \$0     |
| \$0           | Construction                    | \$0           | \$0       | \$0          | \$0    | \$0                     | \$0    | \$0    | \$0    | \$0     |
| \$17,000      | Overhead                        | \$17,000      | \$15,000  | \$2,000      | \$0    | \$0                     | \$0    | \$0    | \$0    | \$0     |
| \$440,000     | Total                           | \$440,000     | \$390,000 | \$50,000     | \$0    | \$0                     | \$0    | \$0    | \$0    | \$0     |
| More          | (Less) Than Prior Year Program: | \$0           | \$0       | \$0          | \$0    | \$0                     | \$0    | \$0    | \$0    | \$0     |

# **Capital Budget and Program**

H580900 Conway Rd/Little Pax River Class: Roads & Bridges FY2022 Council Approved

#### **Project Status**

- 1. Current Status Of This Project: Active
- 2. Action Taken In Current Fiscal Year: Planning, Design
- 3. Action Required To Complete This Project: Design, ROW, Construction, Performance

#### **Change from Prior Year**

- 1. Change in Name or Description: Add "Construction funding will be applied to this project when the Design and ROW phases are complete, from project H581100, Bridge Construction Placeholder."
- 2. Change in Total Project Cost: None
- 3. Change in Scope: None
- 4. Change in Timing: None

#### **Estimated Operating Budget Impact:**

#### **Initial Total Project Cost Estimate**

| FY 0 | \$0 |               | Expended | Encumbered | Total    |
|------|-----|---------------|----------|------------|----------|
|      |     | April 1, 2020 | \$0      | \$0        | \$0      |
|      |     | April 1, 2021 | \$2,527  | \$78,511   | \$81,037 |

| Prior Year    |                                   |               | Prior Budget |          |        | Capital Program (\$000) |        |        |        |         |  |
|---------------|-----------------------------------|---------------|--------------|----------|--------|-------------------------|--------|--------|--------|---------|--|
| Project Total | Funding                           | Project Total | Approval     | FY2022   | FY2023 | FY2024                  | FY2025 | FY2026 | FY2027 | 6 Years |  |
| \$440,000     | General County Bonds              | \$440,000     | \$390,000    | \$50,000 | \$0    | \$0                     | \$0    | \$0    | \$0    | \$0     |  |
| \$0           | Fed Bridge Repair Prgm            | \$0           | \$0          | \$0      | \$0    | \$0                     | \$0    | \$0    | \$0    | \$0     |  |
| \$440,000     | Total                             | \$440,000     | \$390,000    | \$50,000 | \$0    | \$0                     | \$0    | \$0    | \$0    | \$0     |  |
| More          | e (Less) Than Prior Year Program: | \$0           | \$0          | \$0      | \$0    | \$0                     | \$0    | \$0    | \$0    | \$0     |  |

# **Capital Budget and Program**

H581000 Jacobs Road/Severn Run

Class: Roads & Bridges

FY2022 Council Approved

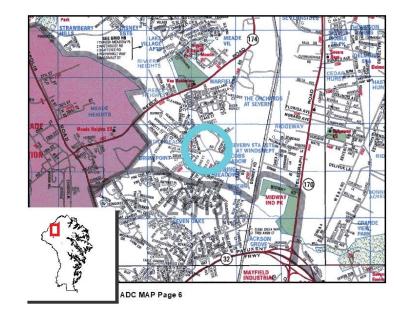
#### **Description**

This project will replace the existing bridge along Jacobs Road over Severn Run due to its deteriorating condition.

The project is eligible for up to 80% construction cost funding through the Federal Highway Bridge Program (HBP).

#### **Benefit**

Replacement of County infrastructure to extend useful life.



| Prior Year    |                                 |               | Prior     | Budget     | Capital Program (\$000) |        |        |        |        | Beyond  |
|---------------|---------------------------------|---------------|-----------|------------|-------------------------|--------|--------|--------|--------|---------|
| Project Total | Phase                           | Project Total | Approval  | FY2022     | FY2023                  | FY2024 | FY2025 | FY2026 | FY2027 | 6 Years |
| \$182,000     | Plans and Engineering           | \$182,000     | \$182,000 | \$0        | \$0                     | \$0    | \$0    | \$0    | \$0    | \$0     |
| \$41,000      | Land                            | \$41,000      | \$0       | \$0        | \$41                    | \$0    | \$0    | \$0    | \$0    | \$0     |
| \$0           | Construction                    | \$0           | \$0       | \$0        | \$0                     | \$0    | \$0    | \$0    | \$0    | \$0     |
| \$9,000       | Overhead                        | \$9,000       | \$7,000   | \$0        | \$2                     | \$0    | \$0    | \$0    | \$0    | \$0     |
| \$232,000     | Total                           | \$232,000     | \$189,000 | \$0        | \$43                    | \$0    | \$0    | \$0    | \$0    | \$0     |
| More          | (Less) Than Prior Year Program: | \$0           | \$0       | (\$43,000) | \$43                    | \$0    | \$0    | \$0    | \$0    | \$0     |

# **Capital Budget and Program**

H581000 Jacobs Road/Severn Run Class: Roads & Bridges FY2022 Council Approved

#### **Project Status**

- 1. Current Status Of This Project: Active
- 2. Action Taken In Current Fiscal Year: Planning, Design
- 3. Action Required To Complete This Project: Design, ROW, Construction, Performance

#### **Change from Prior Year**

- 1. Change in Name or Description: Add "Construction funding will be applied to this project when the Design and ROW phases are complete, from project H581100, Bridge Construction Placeholder."
- 2. Change in Total Project Cost: None
- 3. Change in Scope: None
- 4. Change in Timing: Deferred Right-of-Way funding to FY23 based on current schedule

#### **Estimated Operating Budget Impact:**

#### **Initial Total Project Cost Estimate**

| FY 0 | \$0 |               | Expended | Encumbered | Total |
|------|-----|---------------|----------|------------|-------|
|      |     | April 1, 2020 | \$0      | \$0        | \$0   |
|      |     | April 1, 2021 | \$3,742  |            |       |

| Prior Year    |                                   |               | Prior Budget |            |        | Capital Program (\$000) |        |        |        |         |
|---------------|-----------------------------------|---------------|--------------|------------|--------|-------------------------|--------|--------|--------|---------|
| Project Total | Funding                           | Project Total | Approval     | FY2022     | FY2023 | FY2024                  | FY2025 | FY2026 | FY2027 | 6 Years |
| \$232,000     | General County Bonds              | \$232,000     | \$189,000    | \$0        | \$43   | \$0                     | \$0    | \$0    | \$0    | \$0     |
| \$0           | Fed Bridge Repair Prgm            | \$0           | \$0          | \$0        | \$0    | \$0                     | \$0    | \$0    | \$0    | \$0     |
| \$232,000     | Total                             | \$232,000     | \$189,000    | \$0        | \$43   | \$0                     | \$0    | \$0    | \$0    | \$0     |
| More          | e (Less) Than Prior Year Program: | \$0           | \$0          | (\$43,000) | \$43   | \$0                     | \$0    | \$0    | \$0    | \$0     |

# **Capital Budget and Program**

## H581100 Bridge Const. Placeholder

Class: Roads & Bridges

FY2022 Council Approved

#### **Description**

The sole purpose of this project is to serve as a "place holder" in the program years of the capital improvement program (CIP). In this way funding can be allocated in the CIP for the orderly pursuit of a large list of "Unfunded Requests" for the construction portion of bridge replacement or repair, without requiring the premature identification of the most cost efficient and programmatically effective improvements.

Location

This project will not be the subject of any appropriation and therefore no expenditures will ever accrue against this project.

Eligible projects may have up to 80% of the construction cost funded though the Federal Highway Bridge Program (HBP).

Countywide

#### **Benefit**

| Prior Year    |                                 |               | Prior    | Prior Budget |         |         | Capital Program (\$000) |         |         |         |  |  |
|---------------|---------------------------------|---------------|----------|--------------|---------|---------|-------------------------|---------|---------|---------|--|--|
| Project Total | Phase                           | Project Total | Approval | FY2022       | FY2023  | FY2024  | FY2025                  | FY2026  | FY2027  | 6 Years |  |  |
| \$30,000,000  | Construction                    | \$36,060,000  | \$0      | \$0          | \$7,212 | \$7,212 | \$7,212                 | \$7,212 | \$7,212 | \$0     |  |  |
|               | Overhead                        | \$1,440,000   | \$0      | \$0          | \$288   | \$288   | \$288                   | \$288   | \$288   | \$0     |  |  |
| \$30,000,000  | Total                           | \$37,500,000  | \$0      | \$0          | \$7,500 | \$7,500 | \$7,500                 | \$7,500 | \$7,500 | \$0     |  |  |
| More          | (Less) Than Prior Year Program: | \$7,500,000   | \$0      | \$0          | \$0     | \$0     | \$0                     | \$0     | \$7,500 | \$0     |  |  |

# **Capital Budget and Program**

H581100 Bridge Const. Placeholder

Class: Roads & Bridges

FY2022 Cou

**Council Approved** 

#### **Project Status**

- 1. Current Status Of This Project: Programmed
- 2. Action Taken In Current Fiscal Year: None
- 3. Action Required To Complete This Project: None

#### **Change from Prior Year**

- 1. Change in Name or Description: None
- 2. Change in Total Project Cost: Added FY27 funding.
- 3. Change in Scope: None
- 4. Change in Timing: None

#### **Estimated Operating Budget Impact:**

#### **Initial Total Project Cost Estimate**

| FY 0 | \$0 |               | Expended | Encumbered | Total |
|------|-----|---------------|----------|------------|-------|
|      |     | April 1, 2020 | \$0      | \$0        | \$0   |
|      |     | April 1, 2021 | \$0      | \$0        | \$0   |

| <b>Prior Year</b> |                                   | Prior Budget  |          |        |         | Capital Program (\$000) |         |         |         |         |  |
|-------------------|-----------------------------------|---------------|----------|--------|---------|-------------------------|---------|---------|---------|---------|--|
| Project Total     | Funding                           | Project Total | Approval | FY2022 | FY2023  | FY2024                  | FY2025  | FY2026  | FY2027  | 6 Years |  |
| \$6,000,000       | General County Bonds              | \$7,500,000   | \$0      | \$0    | \$1,500 | \$1,500                 | \$1,500 | \$1,500 | \$1,500 | \$0     |  |
| \$24,000,000      | Fed Bridge Repair Prgm            | \$30,000,000  | \$0      | \$0    | \$6,000 | \$6,000                 | \$6,000 | \$6,000 | \$6,000 | \$0     |  |
| \$30,000,000      | Total                             | \$37,500,000  | \$0      | \$0    | \$7,500 | \$7,500                 | \$7,500 | \$7,500 | \$7,500 | \$0     |  |
| More              | e (Less) Than Prior Year Program: | \$7,500,000   | \$0      | \$0    | \$0     | \$0                     | \$0     | \$0     | \$7,500 | \$0     |  |

# **Capital Budget and Program**

## **H581200** Parole Transportation Center

Class: Roads & Bridges

FY2022 Council Approved

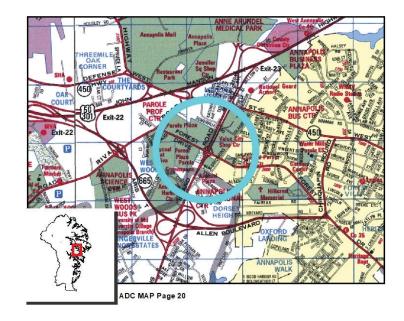
#### **Description**

This project will provide a multi-modal transportation center in Parole.

This project is 100% eligible for use of impact fees in District 3.

#### **Benefit**

Increase the % of commuters using transit.



| Prior Year<br>Project Total              | Phase                 | Project Total | Prior<br>Approval | Budget<br>FY2022 |          | Capital Program (\$000) |        |        |        |         |
|--|-----------------------|---------------|-------------------|------------------|----------|-------------------------|--------|--------|--------|---------|
|  |                       |               |                   |                  | FY2023   | FY2024                  | FY2025 | FY2026 | FY2027 | 6 Years |
| \$848,000                                | Plans and Engineering | \$848,000     | \$848,000         | \$0              | \$0      | \$0                     | \$0    | \$0    | \$0    | \$0     |
| \$2,500,000                              | Land                  | \$2,500,000   | \$0               | \$2,500,000      | \$0      | \$0                     | \$0    | \$0    | \$0    | \$0     |
| \$10,282,000                             | Construction          | \$10,282,000  | \$0               | \$0              | \$10,282 | \$0                     | \$0    | \$0    | \$0    | \$0     |
| \$545,000                                | Overhead              | \$545,000     | \$34,000          | \$100,000        | \$411    | \$0                     | \$0    | \$0    | \$0    | \$0     |
| \$14,175,000                             | Total                 | \$14,175,000  | \$882,000         | \$2,600,000      | \$10,693 | \$0                     | \$0    | \$0    | \$0    | \$0     |
| More (Less) Than Prior Year Program: \$0 |                       | \$0           | \$0               | \$0              | \$0      | \$0                     | \$0    | \$0    | \$0    | \$0     |

# **Capital Budget and Program**

H581200 Parole Transportation Center Class: Roads & Bridges FY2022 Council Approved

**Project Status** 

1. Current Status Of This Project: Active

2. Action Taken In Current Fiscal Year: Design

3. Action Required To Complete This Project: Design, ROW, Construction, Performance

**Change from Prior Year** 

1. Change in Name or Description: None

2. Change in Total Project Cost: None

3. Change in Scope: None

4. Change in Timing: None

**Estimated Operating Budget Impact:** Indeterminate

#### **Initial Total Project Cost Estimate**

| FY 0 | \$0 |               | Expended | Encumbered | Total |  |
|------|-----|---------------|----------|------------|-------|--|
|      |     | April 1, 2020 | \$0      | \$0        | \$0   |  |
|      |     | April 1 2021  | \$10.750 |            |       |  |

| Prior Year                               | Funding                |               | Prior<br>Approval | Budget      | Capital Program (\$000) |        |        |        |        | Beyond  |
|--|------------------------|---------------|-------------------|-------------|-------------------------|--------|--------|--------|--------|---------|
| Project Total                            |                        | Project Total |                   | FY2022      | FY2023                  | FY2024 | FY2025 | FY2026 | FY2027 | 6 Years |
| \$0                                      | General County Bonds   | \$0           | \$0               | \$0         | \$0                     | \$0    | \$0    | \$0    | \$0    | \$0     |
| \$12,175,000                             | PPI Fund Bonds         | \$13,440,000  | \$882,000         | \$2,600,000 | \$9,958                 | \$0    | \$0    | \$0    | \$0    | \$0     |
| \$2,000,000                              | Hwy Impact Fees Dist 3 | \$735,000     | \$0               | \$0         | \$735                   | \$0    | \$0    | \$0    | \$0    | \$0     |
| \$14,175,000                             | Total                  | \$14,175,000  | \$882,000         | \$2,600,000 | \$10,693                | \$0    | \$0    | \$0    | \$0    | \$0     |
| More (Less) Than Prior Year Program: \$0 |                        | \$0           | \$0               | \$0         | \$0                     | \$0    | \$0    | \$0    | \$0    |         |

## **Capital Budget and Program**

### **H581300** Waugh Chapel Road Improvements

Class: Roads & Bridges

FY2022 Council Approved

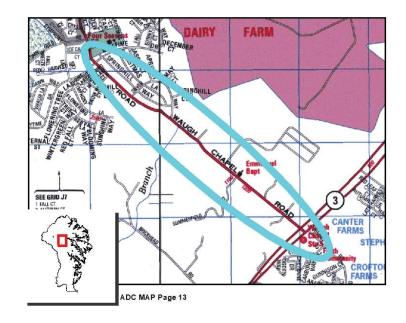
### **Description**

This project will design, acquire rights of way, and construct improvements along Waugh Chapel Road between Maytime Avenue and MD 3, consisting of intersection upgrades, bicycle compatible shoulders, and a shared use path.

This project is 100% eligible for use of impact fees in District 4.

#### **Benefit**

The road improvements will improve travel time reliability on secondary roadway corridors and reduce fatalities and injuries for all modes of travel including vehicles, bicycles, and pedestrians.



| Prior Year    |                                 |               | Prior       | Budget | Capital Program (\$000) |          |        |        |        | Beyond  |
|---------------|---------------------------------|---------------|-------------|--------|-------------------------|----------|--------|--------|--------|---------|
| Project Total | Phase                           | Project Total | Approval    | FY2022 | FY2023                  | FY2024   | FY2025 | FY2026 | FY2027 | 6 Years |
| \$1,020,000   | Plans and Engineering           | \$1,020,000   | \$1,020,000 | \$0    | \$0                     | \$0      | \$0    | \$0    | \$0    | \$0     |
| \$580,000     | Land                            | \$580,000     | \$0         | \$0    | \$580                   | \$0      | \$0    | \$0    | \$0    | \$0     |
| \$11,786,000  | Construction                    | \$11,786,000  | \$0         | \$0    | \$0                     | \$11,786 | \$0    | \$0    | \$0    | \$0     |
| \$535,000     | Overhead                        | \$535,000     | \$41,000    | \$0    | \$23                    | \$471    | \$0    | \$0    | \$0    | \$0     |
| \$0           | Other                           | \$0           | \$0         | \$0    | \$0                     | \$0      | \$0    | \$0    | \$0    | \$0     |
| \$13,921,000  | Total                           | \$13,921,000  | \$1,061,000 | \$0    | \$603                   | \$12,257 | \$0    | \$0    | \$0    | \$0     |
| More          | (Less) Than Prior Year Program: | \$0           | \$0         | \$0    | \$0                     | \$0      | \$0    | \$0    | \$0    | \$0     |

## **Capital Budget and Program**

H581300 Waugh Chapel Road Improvements Class: Roads & Bridges FY2022 Council Approved

**Project Status** 

1. Current Status Of This Project: Active

2. Action Taken In Current Fiscal Year: Design

3. Action Required To Complete This Project: Design, ROW, Construction, Performance

**Change from Prior Year** 

1. Change in Name or Description: None

2. Change in Total Project Cost: None

3. Change in Scope: None

4. Change in Timing: None

Estimated Operating Budget Impact: Less than \$100,000 per year

#### **Initial Total Project Cost Estimate**

| FY 0 | \$0 |               | Expended | Encumbered | Total     |
|------|-----|---------------|----------|------------|-----------|
|      |     | April 1, 2020 | \$0      | \$0        | \$0       |
|      |     | April 1, 2021 | \$8,372  | \$591,861  | \$600,233 |

| Prior Year    |                                   |               | Prior Budget |        |        | Capital Program (\$000) |        |        |        |         |  |
|---------------|-----------------------------------|---------------|--------------|--------|--------|-------------------------|--------|--------|--------|---------|--|
| Project Total | Funding                           | Project Total | Approval     | FY2022 | FY2023 | FY2024                  | FY2025 | FY2026 | FY2027 | 6 Years |  |
| \$0           | General County Bonds              | \$0           | \$0          | \$0    | \$0    | \$0                     | \$0    | \$0    | \$0    | \$0     |  |
| \$13,921,000  | PPI Fund Bonds                    | \$13,921,000  | \$1,061,000  | \$0    | \$603  | \$12,257                | \$0    | \$0    | \$0    | \$0     |  |
| \$13,921,000  | Total                             | \$13,921,000  | \$1,061,000  | \$0    | \$603  | \$12,257                | \$0    | \$0    | \$0    | \$0     |  |
| More          | e (Less) Than Prior Year Program: | \$0           | \$0          | \$0    | \$0    | \$0                     | \$0    | \$0    | \$0    | \$0     |  |

## **Capital Budget and Program**

### H581400 Route 2 Improvements

Class: Roads & Bridges

FY2022 Council Approved

### **Description**

This project will design, acquire rights of way, and construct a 3rd northbound travel lane, shoulder, and sidewalk along MD 2 between US 50 and MD 648 near the Arnold Post Office.

This project is 100% eligible for use of impact fees in District 3.



ADC MAP Page 8

#### **Benefit**

Travel time reliability will be improved.

### **Amendment History**

Council switched funding sources via Bill 66-20; removed PPI Fund bonds and replaced with Impact Fees.

| Prior Year    |                                 |               | Prior Budget |        |         | Capital Program (\$000) |        |        |        |         |  |
|---------------|---------------------------------|---------------|--------------|--------|---------|-------------------------|--------|--------|--------|---------|--|
| Project Total | Phase                           | Project Total | Approval     | FY2022 | FY2023  | FY2024                  | FY2025 | FY2026 | FY2027 | 6 Years |  |
| \$1,256,000   | Plans and Engineering           | \$1,256,000   | \$1,256,000  | \$0    | \$0     | \$0                     | \$0    | \$0    | \$0    | \$0     |  |
| \$1,257,000   | Land                            | \$1,257,000   | \$0          | \$0    | \$1,257 | \$0                     | \$0    | \$0    | \$0    | \$0     |  |
| \$13,355,000  | Construction                    | \$12,716,000  | \$0          | \$0    | \$0     | \$12,716                | \$0    | \$0    | \$0    | \$0     |  |
| \$635,000     | Overhead                        | \$609,000     | \$50,000     | \$0    | \$50    | \$509                   | \$0    | \$0    | \$0    | \$0     |  |
| \$0           | Other                           | \$0           | \$0          | \$0    | \$0     | \$0                     | \$0    | \$0    | \$0    | \$0     |  |
| \$16,503,000  | Total                           | \$15,838,000  | \$1,306,000  | \$0    | \$1,307 | \$13,225                | \$0    | \$0    | \$0    | \$0     |  |
| More          | (Less) Than Prior Year Program: | (\$665,000)   | \$0          | \$0    | \$0     | (\$665)                 | \$0    | \$0    | \$0    | \$0     |  |

# **Capital Budget and Program**

H581400 Route 2 Improvements Class: Roads & Bridges FY2022 Council Approved

**Project Status** 

1. Current Status Of This Project: Active

2. Action Taken In Current Fiscal Year: Planning, Design

3. Action Required To Complete This Project: Design, ROW, Construction, Performance

**Change from Prior Year** 

1. Change in Name or Description: None

2. Change in Total Project Cost: None

3. Change in Scope: None

4. Change in Timing: None

Estimated Operating Budget Impact: Over \$3 million per year

#### **Initial Total Project Cost Estimate**

| FY 0 | \$0 |               | Expended | Encumbered | Total |
|------|-----|---------------|----------|------------|-------|
|      |     | April 1, 2020 | \$0      | \$0        | \$0   |
|      |     | April 1, 2021 | \$304    |            |       |

| Prior Year    |                                   |               | Prior       | Budget | Capital Program (\$000) |          |        |        |        | Beyond  |
|---------------|-----------------------------------|---------------|-------------|--------|-------------------------|----------|--------|--------|--------|---------|
| Project Total | Funding                           | Project Total | Approval    | FY2022 | FY2023                  | FY2024   | FY2025 | FY2026 | FY2027 | 6 Years |
| \$0           | General County Bonds              | \$0           | \$0         | \$0    | \$0                     | \$0      | \$0    | \$0    | \$0    | \$0     |
| \$9,818,000   | PPI Fund Bonds                    | \$8,260,000   | \$413,000   | \$0    | \$1,307                 | \$6,540  | \$0    | \$0    | \$0    | \$0     |
|               | Hwy Impact Fees Dist 3            | \$893,000     | \$893,000   | \$0    | \$0                     | \$0      | \$0    | \$0    | \$0    | \$0     |
| \$6,685,000   | Other State Grants                | \$6,685,000   | \$0         | \$0    | \$0                     | \$6,685  | \$0    | \$0    | \$0    | \$0     |
| \$16,503,000  | Total                             | \$15,838,000  | \$1,306,000 | \$0    | \$1,307                 | \$13,225 | \$0    | \$0    | \$0    | \$0     |
| More          | e (Less) Than Prior Year Program: | (\$665,000)   | \$0         | \$0    | \$0                     | (\$665)  | \$0    | \$0    | \$0    | \$0     |

# **Capital Budget and Program**

H581500 Jennifer Road Shared Use Path

Class: Roads & Bridges

FY2022 Council Approved

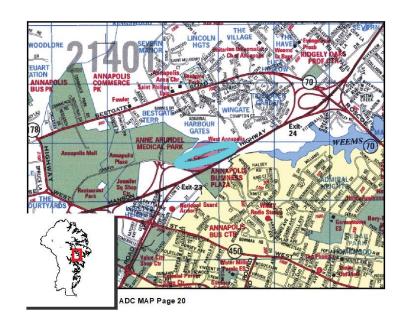
### **Description**

This Project will install a shared use path along the north side of Jennifer Road from Pavilion Parkway to Admiral Drive.

This project is 100% eligible for use of impact fees in District 3.

### **Benefit**

Improved access for bicycles and pedestrians.



| Prior Year    |                                 |               | Prior     | Budget   | Capital Program (\$000) |        |        |        |        | Beyond  |
|---------------|---------------------------------|---------------|-----------|----------|-------------------------|--------|--------|--------|--------|---------|
| Project Total | Phase                           | Project Total | Approval  | FY2022   | FY2023                  | FY2024 | FY2025 | FY2026 | FY2027 | 6 Years |
| \$328,000     | Plans and Engineering           | \$328,000     | \$328,000 | \$0      | \$0                     | \$0    | \$0    | \$0    | \$0    | \$0     |
| \$39,000      | Land                            | \$39,000      | \$0       | \$39,000 | \$0                     | \$0    | \$0    | \$0    | \$0    | \$0     |
| \$1,820,000   | Construction                    | \$1,820,000   | \$0       | \$0      | \$1,820                 | \$0    | \$0    | \$0    | \$0    | \$0     |
| \$88,000      | Overhead                        | \$88,000      | \$13,000  | \$2,000  | \$73                    | \$0    | \$0    | \$0    | \$0    | \$0     |
| \$2,275,000   | Total                           | \$2,275,000   | \$341,000 | \$41,000 | \$1,893                 | \$0    | \$0    | \$0    | \$0    | \$0     |
| More          | (Less) Than Prior Year Program: | \$0           | \$0       | \$0      | \$0                     | \$0    | \$0    | \$0    | \$0    | \$0     |

# **Capital Budget and Program**

H581500 Jennifer Road Shared Use Path Class: Roads & Bridges FY2022 Council Approved

#### **Project Status**

- 1. Current Status Of This Project: Active
- 2. Action Taken In Current Fiscal Year: Planning, Design
- 3. Action Required To Complete This Project: Design, ROW, Construction, Performance

#### **Change from Prior Year**

- 1. Change in Name or Description: None
- 2. Change in Total Project Cost: None
- 3. Change in Scope: None
- 4. Change in Timing: None

### **Estimated Operating Budget Impact:**

#### **Initial Total Project Cost Estimate**

| FY 0 | \$0 |               | Expended | Encumbered | Total |
|------|-----|---------------|----------|------------|-------|
|      |     | April 1, 2020 | \$0      | \$0        | \$0   |
|      |     | April 1 2021  | \$4.647  |            |       |

| Prior Year    |                                 |               | Prior     |          |         | Capital Program (\$000) |        |        |        |         |  |
|---------------|---------------------------------|---------------|-----------|----------|---------|-------------------------|--------|--------|--------|---------|--|
| Project Total | Funding                         | Project Total | Approval  | FY2022   | FY2023  | FY2024                  | FY2025 | FY2026 | FY2027 | 6 Years |  |
| \$2,275,000   | General County Bonds            | \$2,275,000   | \$341,000 | \$41,000 | \$1,893 | \$0                     | \$0    | \$0    | \$0    | \$0     |  |
| \$2,275,000   | Total                           | \$2,275,000   | \$341,000 | \$41,000 | \$1,893 | \$0                     | \$0    | \$0    | \$0    | \$0     |  |
| More          | (Less) Than Prior Year Program: | \$0           | \$0       | \$0      | \$0     | \$0                     | \$0    | \$0    | \$0    | \$0     |  |

## **Capital Budget and Program**

### H581600 Route 3 Improvements

### Class: Roads & Bridges

### FY2022 Council Approved

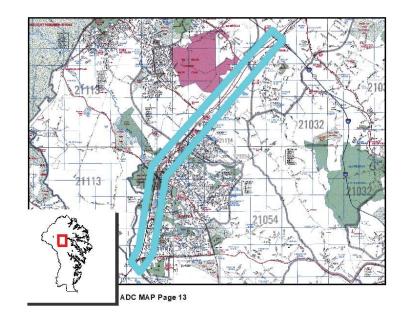
### **Description**

This project will design, acquire rights of way, and construct improvements along MD 3 from Saint Stephens Church Road to MD 175 / Millersville Road by adding a 3rd travel lane in each direction, including shoulders, and related intersection improvements where required.

This project is 100% eligible for use of impact fees in District 4.

#### **Benefit**

Travel time reliability will be improved.



| Prior Year    |                                 |               | Prior       |        |         |          | Capital Program (\$000) |        |        |         |  |
|---------------|---------------------------------|---------------|-------------|--------|---------|----------|-------------------------|--------|--------|---------|--|
| Project Total | Phase                           | Project Total | Approval    | FY2022 | FY2023  | FY2024   | FY2025                  | FY2026 | FY2027 | 6 Years |  |
| \$1,220,000   | Plans and Engineering           | \$1,220,000   | \$1,220,000 | \$0    | \$0     | \$0      | \$0                     | \$0    | \$0    | \$0     |  |
| \$5,985,000   | Land                            | \$5,985,000   | \$0         | \$0    | \$5,985 | \$0      | \$0                     | \$0    | \$0    | \$0     |  |
| \$13,790,000  | Construction                    | \$13,127,000  | \$0         | \$0    | \$0     | \$13,127 | \$0                     | \$0    | \$0    | \$0     |  |
| \$840,000     | Overhead                        | \$813,000     | \$49,000    | \$0    | \$239   | \$525    | \$0                     | \$0    | \$0    | \$0     |  |
| \$21,835,000  | Total                           | \$21,145,000  | \$1,269,000 | \$0    | \$6,224 | \$13,652 | \$0                     | \$0    | \$0    | \$0     |  |
| More          | (Less) Than Prior Year Program: | (\$690,000)   | \$0         | \$0    | \$0     | (\$690)  | \$0                     | \$0    | \$0    | \$0     |  |

## **Capital Budget and Program**

H581600 Route 3 Improvements Class: Roads & Bridges FY2022 Council Approved

**Project Status** 

1. Current Status Of This Project: Active

2. Action Taken In Current Fiscal Year: Planning, Design

3. Action Required To Complete This Project: Design, ROW, Construction, Performance

**Change from Prior Year** 

1. Change in Name or Description: None

2. Change in Total Project Cost: None

3. Change in Scope: None

4. Change in Timing: None

Estimated Operating Budget Impact: Over \$3 million per year

#### **Initial Total Project Cost Estimate**

| FY 0 | \$0 |               | Expended | Encumbered | Total |
|------|-----|---------------|----------|------------|-------|
|      |     | April 1, 2020 | \$0      | \$0        | \$0   |
|      |     | April 1, 2021 | \$304    |            |       |

| Prior Year    |                                   |               |             | Budget |         | Capital Program (\$000) |        |        |        |         |
|---------------|-----------------------------------|---------------|-------------|--------|---------|-------------------------|--------|--------|--------|---------|
| Project Total | Funding                           | Project Total | Approval    | FY2022 | FY2023  | FY2024                  | FY2025 | FY2026 | FY2027 | 6 Years |
| \$0           | General County Bonds              | \$0           | \$0         | \$0    | \$0     | \$0                     | \$0    | \$0    | \$0    | \$0     |
| \$19,835,000  | PPI Fund Bonds                    | \$19,145,000  | \$1,269,000 | \$0    | \$6,224 | \$11,652                | \$0    | \$0    | \$0    | \$0     |
| \$2,000,000   | Hwy Impact Fees Dist 4            | \$2,000,000   | \$0         | \$0    | \$0     | \$2,000                 | \$0    | \$0    | \$0    | \$0     |
| \$21,835,000  | Total                             | \$21,145,000  | \$1,269,000 | \$0    | \$6,224 | \$13,652                | \$0    | \$0    | \$0    | \$0     |
| More          | e (Less) Than Prior Year Program: | (\$690,000)   | \$0         | \$0    | \$0     | (\$690)                 | \$0    | \$0    | \$0    | \$0     |

## **Capital Budget and Program**

H581700 Safety Improv. on SHA Roads

Class: Roads & Bridges

FY2022 Council Approved

### **Description**

This project provides for the design, rights of way acquisition, and construction of various highway safety improvements o State Highway Administration maintained roads. The improvements will be selected and prioritized in coordination with SHA district office staff.

#### **Benefit**

| Prior Year    |                                 |               | Prior Budget |           |        | Beyond |        |        |        |          |
|---------------|---------------------------------|---------------|--------------|-----------|--------|--------|--------|--------|--------|----------|
| Project Total | Phase                           | Project Total | Approval     | FY2022    | FY2023 | FY2024 | FY2025 | FY2026 | FY2027 | 6 Years  |
| \$192,000     | Plans and Engineering           | \$224,000     | \$32,000     | \$32,000  | \$32   | \$32   | \$32   | \$32   | \$32   |          |
| \$6,000       | Land                            | \$7,000       | \$1,000      | \$1,000   | \$1    | \$1    | \$1    | \$1    | \$1    |          |
| \$1,242,000   | Construction                    | \$1,449,000   | \$207,000    | \$207,000 | \$207  | \$207  | \$207  | \$207  | \$207  |          |
| \$60,000      | Overhead                        | \$70,000      | \$10,000     | \$10,000  | \$10   | \$10   | \$10   | \$10   | \$10   |          |
| \$1,500,000   | Total                           | \$1,750,000   | \$250,000    | \$250,000 | \$250  | \$250  | \$250  | \$250  | \$250  |          |
| More          | (Less) Than Prior Year Program: | \$250,000     | \$0          | \$0       | \$0    | \$0    | \$0    | \$0    | \$250  | Multi-Yr |

## **Capital Budget and Program**

H581700 Safety Improv. on SHA Roads Class: Roads & Bridges FY2022 Council Approved

**Project Status** 

1. Current Status Of This Project: Active

2. Action Taken In Current Fiscal Year: Multi-Year

3. Action Required To Complete This Project: Multi-Year

**Change from Prior Year** 

1. Change in Name or Description: None

2. Change in Total Project Cost: Added FY27 funding.

3. Change in Scope: None

4. Change in Timing: None

**Estimated Operating Budget Impact:** None

#### **Initial Total Project Cost Estimate**

| FY | \$0 |               | Expended | Encumbered | Total     |
|----|-----|---------------|----------|------------|-----------|
|    |     | April 1, 2020 | \$0      | \$0        | \$0       |
|    |     | April 1, 2021 | \$13,495 | \$120,104  | \$133,599 |

| Prior Year    |                                   |               | Prior     | Budget    |        | Beyond |        |        |        |          |
|---------------|-----------------------------------|---------------|-----------|-----------|--------|--------|--------|--------|--------|----------|
| Project Total | Funding                           | Project Total | Approval  | FY2022    | FY2023 | FY2024 | FY2025 | FY2026 | FY2027 | 6 Years  |
| \$1,500,000   | General County Bonds              | \$1,750,000   | \$250,000 | \$250,000 | \$250  | \$250  | \$250  | \$250  | \$250  |          |
| \$1,500,000   | Total                             | \$1,750,000   | \$250,000 | \$250,000 | \$250  | \$250  | \$250  | \$250  | \$250  |          |
| More          | e (Less) Than Prior Year Program: | \$250,000     | \$0       | \$0       | \$0    | \$0    | \$0    | \$0    | \$250  | Multi-Yr |

# **Capital Budget and Program**

**H583400** Bridge Program Management

Class: Roads & Bridges

FY2022

**Council Approved** 

### **Description**

This project will fund an A/E contract to manage the County's bridge inventory.

### **Benefit**

Supplement County Staff as required.

| Prior Year    |                                 |               | Prior Budget |            | Capital Program (\$000) |        |        |        |        | Beyond   |
|---------------|---------------------------------|---------------|--------------|------------|-------------------------|--------|--------|--------|--------|----------|
| Project Total | Phase                           | Project Total | Approval     | val FY2022 | FY2023                  | FY2024 | FY2025 | FY2026 | FY2027 | 6 Years  |
|               | Plans and Engineering           | \$576,000     | \$0          | \$96,000   | \$96                    | \$96   | \$96   | \$96   | \$96   |          |
|               | Overhead                        | \$24,000      | \$0          | \$4,000    | \$4                     | \$4    | \$4    | \$4    | \$4    |          |
| \$0           | Total                           | \$600,000     | \$0          | \$100,000  | \$100                   | \$100  | \$100  | \$100  | \$100  |          |
| More          | (Less) Than Prior Year Program: | \$600,000     | \$0          | \$100,000  | \$100                   | \$100  | \$100  | \$100  | \$100  | Multi-Yr |

## **Capital Budget and Program**

H583400 Bridge Program Management Class: Roads & Bridges FY2022 Council Approved

**Project Status** 

1. Current Status Of This Project: New

2. Action Taken In Current Fiscal Year: New

3. Action Required To Complete This Project: New

**Change from Prior Year** 

1. Change in Name or Description: New Project

2. Change in Total Project Cost: New Project

3. Change in Scope: New Project

4. Change in Timing: New Project

Estimated Operating Budget Impact: None

#### **Initial Total Project Cost Estimate**

| FY 0 | \$0 |               | Expended | Encumbered | Total |
|------|-----|---------------|----------|------------|-------|
|      |     | April 1, 2020 | \$0      | \$0        | \$0   |
|      |     | April 1, 2021 | \$0      | \$0        | \$0   |

| Prior Year    |                                 |               | Prior Budget |           |        | Capital Program (\$000) |        |        |        |          |
|---------------|---------------------------------|---------------|--------------|-----------|--------|-------------------------|--------|--------|--------|----------|
| Project Total | Funding                         | Project Total | Approval     | FY2022    | FY2023 | FY2024                  | FY2025 | FY2026 | FY2027 | 6 Years  |
|               | General County Bonds            | \$600,000     | \$0          | \$100,000 | \$100  | \$100                   | \$100  | \$100  | \$100  |          |
| \$0           | Total                           | \$600,000     | \$0          | \$100,000 | \$100  | \$100                   | \$100  | \$100  | \$100  |          |
| More          | (Less) Than Prior Year Program: | \$600,000     | \$0          | \$100,000 | \$100  | \$100                   | \$100  | \$100  | \$100  | Multi-Yr |

# **Capital Budget and Program**

H583500 Oakwood/Old Mill Blvd Roundabo

Class: Roads & Bridges

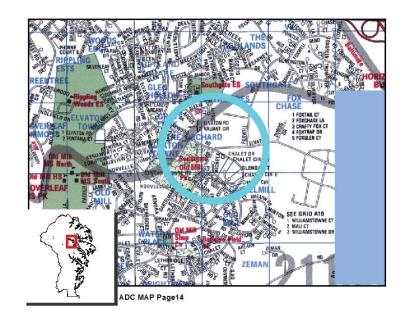
FY2022 Council Approved

### **Description**

This project will design, acquire land, and construct a 1 lane roundabout at the intersection of Oakwood Road and Old Mill Boulevard.

#### **Benefit**

Increase efficient operation and public safety.



| Prior Year    |                                 |               | Prior Budget |           |        | Capital Program (\$000) |        |        |        |         |  |
|---------------|---------------------------------|---------------|--------------|-----------|--------|-------------------------|--------|--------|--------|---------|--|
| Project Total | Phase                           | Project Total | Approval     | FY2022    | FY2023 | FY2024                  | FY2025 | FY2026 | FY2027 | 6 Years |  |
|               | Plans and Engineering           | \$356,000     | \$0          | \$356,000 | \$0    | \$0                     | \$0    | \$0    | \$0    | \$0     |  |
|               | Land                            | \$12,000      | \$0          | \$0       | \$12   | \$0                     | \$0    | \$0    | \$0    | \$0     |  |
|               | Construction                    | \$2,443,000   | \$0          | \$0       | \$0    | \$2,443                 | \$0    | \$0    | \$0    | \$0     |  |
|               | Overhead                        | \$112,000     | \$0          | \$14,000  | \$0    | \$98                    | \$0    | \$0    | \$0    | \$0     |  |
| \$0           | Total                           | \$2,923,000   | \$0          | \$370,000 | \$12   | \$2,541                 | \$0    | \$0    | \$0    | \$0     |  |
| More          | (Less) Than Prior Year Program: | \$2,923,000   | \$0          | \$370,000 | \$12   | \$2,541                 | \$0    | \$0    | \$0    | \$0     |  |

## **Capital Budget and Program**

H583500 Oakwood/Old Mill Blvd Roundabo Class: Roads & Bridges FY2022 Council Approved

#### **Project Status**

- 1. Current Status Of This Project: New
- 2. Action Taken In Current Fiscal Year: New
- 3. Action Required To Complete This Project: New

#### **Change from Prior Year**

- 1. Change in Name or Description: New Project
- 2. Change in Total Project Cost: New Project
- 3. Change in Scope: New Project
- 4. Change in Timing: New Project

Estimated Operating Budget Impact: Less than \$100,000 per year

#### **Initial Total Project Cost Estimate**

| FY 0 | \$0 |               | Expended | Encumbered | Total |
|------|-----|---------------|----------|------------|-------|
|      |     | April 1, 2020 | \$0      | \$0        | \$0   |
|      |     | April 1, 2021 | \$0      | \$0        | \$0   |

| Prior Year    |                                   |               | Prior    | Prior Budget |        |         | Capital Program (\$000) |        |        |         |  |  |
|---------------|-----------------------------------|---------------|----------|--------------|--------|---------|-------------------------|--------|--------|---------|--|--|
| Project Total | Funding                           | Project Total | Approval | FY2022       | FY2023 | FY2024  | FY2025                  | FY2026 | FY2027 | 6 Years |  |  |
|               | General County Bonds              | \$0           | \$0      | \$0          | \$0    | \$0     | \$0                     | \$0    | \$0    | \$0     |  |  |
|               | PPI Fund Bonds                    | \$2,923,000   | \$0      | \$370,000    | \$12   | \$2,541 | \$0                     | \$0    | \$0    | \$0     |  |  |
| \$0           | Total                             | \$2,923,000   | \$0      | \$370,000    | \$12   | \$2,541 | \$0                     | \$0    | \$0    | \$0     |  |  |
| More          | e (Less) Than Prior Year Program: | \$2,923,000   | \$0      | \$370,000    | \$12   | \$2,541 | \$0                     | \$0    | \$0    | \$0     |  |  |

## **Capital Budget and Program**

### H583600 River Dr Stone Revetment

Class: Roads & Bridges

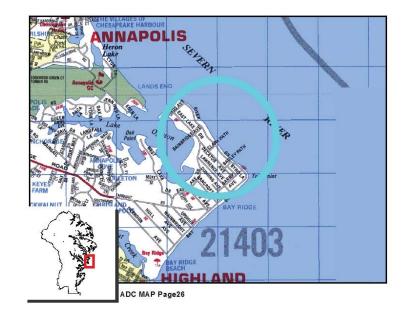
FY2022 Council Approved

### **Description**

This project will construct approximately 1,000 feet of new stone revetment at two reaches of shoreline along River Drive in the Bay Ridge Community of Annapolis to replace portions of deteriorated seawall beyond end of life. This project will also include storm drain improvements and road reconstruction.

#### Benefit

Extended useful life of roadway infrastructure.



| Prior Year    |                                 |               | Prior Budget | Budget      | lget Capital Program (\$000) |        |        |        |        |         |
|---------------|---------------------------------|---------------|--------------|-------------|------------------------------|--------|--------|--------|--------|---------|
| Project Total | Phase                           | Project Total | Approval     | FY2022      | FY2023                       | FY2024 | FY2025 | FY2026 | FY2027 | 6 Years |
|               | Plans and Engineering           | \$35,000      | \$0          | \$35,000    | \$0                          | \$0    | \$0    | \$0    | \$0    | \$0     |
|               | Construction                    | \$2,262,000   | \$0          | \$2,262,000 | \$0                          | \$0    | \$0    | \$0    | \$0    | \$0     |
|               | Overhead                        | \$93,000      | \$0          | \$93,000    | \$0                          | \$0    | \$0    | \$0    | \$0    | \$0     |
| \$0           | Total                           | \$2,390,000   | \$0          | \$2,390,000 | \$0                          | \$0    | \$0    | \$0    | \$0    | \$0     |
| More          | (Less) Than Prior Year Program: | \$2,390,000   | \$0          | \$2,390,000 | \$0                          | \$0    | \$0    | \$0    | \$0    | \$0     |

## **Capital Budget and Program**

H583600 River Dr Stone Revetment Class: Roads & Bridges FY2022 Council Approved

#### **Project Status**

- 1. Current Status Of This Project: New
- 2. Action Taken In Current Fiscal Year: New
- 3. Action Required To Complete This Project: New

#### **Change from Prior Year**

- 1. Change in Name or Description: New Project
- 2. Change in Total Project Cost: New Project
- 3. Change in Scope: New Project
- 4. Change in Timing: New Project

Estimated Operating Budget Impact: Less than \$100,000 per year

#### **Initial Total Project Cost Estimate**

| FY 0 | \$0 |               | Expended | Encumbered | Total |
|------|-----|---------------|----------|------------|-------|
|      |     | April 1, 2020 | \$0      | \$0        | \$0   |
|      |     | April 1, 2021 | \$0      | \$0        | \$0   |

| Prior Year    |                                 |               | Prior    |             | Capital Program (\$000) |        |        |        |        |         |
|---------------|---------------------------------|---------------|----------|-------------|-------------------------|--------|--------|--------|--------|---------|
| Project Total | Funding                         | Project Total | Approval | FY2022      | FY2023                  | FY2024 | FY2025 | FY2026 | FY2027 | 6 Years |
|               | General County Bonds            | \$2,390,000   | \$0      | \$2,390,000 | \$0                     | \$0    | \$0    | \$0    | \$0    | \$0     |
| \$0           | Total                           | \$2,390,000   | \$0      | \$2,390,000 | \$0                     | \$0    | \$0    | \$0    | \$0    | \$0     |
| More          | (Less) Than Prior Year Program: | \$2,390,000   | \$0      | \$2,390,000 | \$0                     | \$0    | \$0    | \$0    | \$0    | \$0     |

# **Capital Budget and Program**

H583700 Pleasant Plains Rd Safety Im

Class: Roads & Bridges

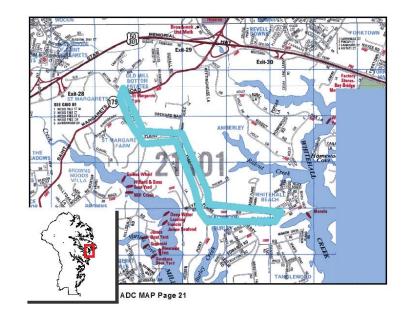
FY2022 Council Approved

### **Description**

This project will address "running off the road" crashes along Pleasant Plains Road.

### **Benefit**

Improve public safety.



| Prior Year    |                                 |               | Prior    | Prior Budget |        | Capital Program (\$000) |        |        |        |         |
|---------------|---------------------------------|---------------|----------|--------------|--------|-------------------------|--------|--------|--------|---------|
| Project Total | Phase                           | Project Total | Approval | roval FY2022 | FY2023 | FY2024                  | FY2025 | FY2026 | FY2027 | 6 Years |
|               | Plans and Engineering           | \$295,000     | \$0      | \$295,000    | \$0    | \$0                     | \$0    | \$0    | \$0    | \$0     |
|               | Land                            | \$810,000     | \$0      | \$0          | \$810  | \$0                     | \$0    | \$0    | \$0    | \$0     |
|               | Construction                    | \$1,740,000   | \$0      | \$0          | \$0    | \$1,740                 | \$0    | \$0    | \$0    | \$0     |
|               | Overhead                        | \$114,000     | \$0      | \$12,000     | \$32   | \$70                    | \$0    | \$0    | \$0    | \$0     |
| \$0           | Total                           | \$2,959,000   | \$0      | \$307,000    | \$842  | \$1,810                 | \$0    | \$0    | \$0    | \$0     |
| More          | (Less) Than Prior Year Program: | \$2,959,000   | \$0      | \$307,000    | \$842  | \$1,810                 | \$0    | \$0    | \$0    | \$0     |

## **Capital Budget and Program**

H583700 Pleasant Plains Rd Safety Im Class: Roads & Bridges

#### FY2022

### **Council Approved**

#### **Project Status**

- 1. Current Status Of This Project: New
- 2. Action Taken In Current Fiscal Year: New
- 3. Action Required To Complete This Project: New

#### **Change from Prior Year**

- 1. Change in Name or Description: New Project
- 2. Change in Total Project Cost: New Project
- 3. Change in Scope: New Project
- 4. Change in Timing: New Project

**Estimated Operating Budget Impact:** None

#### **Initial Total Project Cost Estimate**

| FY 0 | \$0 |               | Expended | Encumbered | Total |
|------|-----|---------------|----------|------------|-------|
|      |     | April 1, 2020 | \$0      | \$0        | \$0   |
|      |     | April 1, 2021 | \$0      | \$0        | \$0   |

| Prior Year    |                                 |               | Prior    | Budget    |        | Beyond  |        |        |        |         |
|---------------|---------------------------------|---------------|----------|-----------|--------|---------|--------|--------|--------|---------|
| Project Total | Funding                         | Project Total | Approval | FY2022    | FY2023 | FY2024  | FY2025 | FY2026 | FY2027 | 6 Years |
|               | General County Bonds            | \$2,959,000   | \$0      | \$307,000 | \$842  | \$1,810 | \$0    | \$0    | \$0    | \$0     |
| \$0           | Total                           | \$2,959,000   | \$0      | \$307,000 | \$842  | \$1,810 | \$0    | \$0    | \$0    | \$0     |
| More          | (Less) Than Prior Year Program: | \$2,959,000   | \$0      | \$307,000 | \$842  | \$1,810 | \$0    | \$0    | \$0    | \$0     |

# **Capital Budget and Program**

### H583800 Duvall/Outing Access Improveme

Class: Roads & Bridges

FY2022 Council Approved

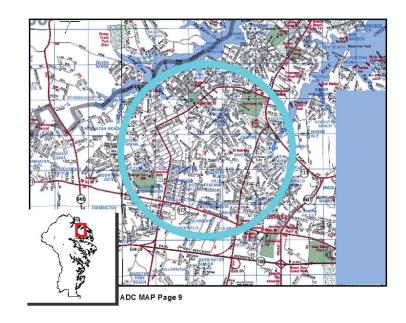
#### **Description**

This project provides improved pedestrian accessibility and mobility through pedestrian infrastructure upgrades along Outing Avenue from MD 177 to Duvall Highway and along Duvall Highway from Outing Avenue to MD 173 for better access to High Point Elementary School, George Fox Middle School, and Northeast High School. Improvements include sidewalk installation, ADA upgrades and crosswalk improvements while also addressing bus stop waiting areas, sight distance, storm drainage and traffic calming within areas of the pedestrian improvements.

This project is 100% eligible for use of impact fees in District 2.

#### **Benefit**

Biped crashes will be reduced, increase in directional miles of striped on-street bicycle lanes, increase in % of County-owned roadway directional miles within urban areas that have ADA compliant sidewalks, a reduction in the countywide non-single occupant vehicle mode share, reduction in VMT and a reduction in the % of unmanaged impervious areas in County owned ROW.



| Prior Year    |                                 | Budget        |          | Capital Program (\$000) |        |        |         |        |        |         |
|---------------|---------------------------------|---------------|----------|-------------------------|--------|--------|---------|--------|--------|---------|
| Project Total | Phase                           | Project Total | Approval | FY2022                  | FY2023 | FY2024 | FY2025  | FY2026 | FY2027 | 6 Years |
|               | Plans and Engineering           | \$710,000     | \$0      | \$710,000               | \$0    | \$0    | \$0     | \$0    | \$0    | \$0     |
|               | Land                            | \$355,000     | \$0      | \$0                     | \$355  | \$0    | \$0     | \$0    | \$0    | \$0     |
|               | Construction                    | \$4,266,000   | \$0      | \$0                     | \$0    | \$820  | \$3,446 | \$0    | \$0    | \$0     |
|               | Overhead                        | \$213,000     | \$0      | \$28,000                | \$14   | \$33   | \$138   | \$0    | \$0    | \$0     |
| \$0           | Total                           | \$5,544,000   | \$0      | \$738,000               | \$369  | \$853  | \$3,584 | \$0    | \$0    | \$0     |
| More          | (Less) Than Prior Year Program: | \$5,544,000   | \$0      | \$738,000               | \$369  | \$853  | \$3,584 | \$0    | \$0    | \$0     |

## **Capital Budget and Program**

H583800 Duvall/Outing Access Improveme Class: Roads & Bridges FY2022 Council Approved

#### **Project Status**

- 1. Current Status Of This Project: New
- 2. Action Taken In Current Fiscal Year: New
- 3. Action Required To Complete This Project: New

#### **Change from Prior Year**

- 1. Change in Name or Description: New Project
- 2. Change in Total Project Cost: New Project
- 3. Change in Scope: New Project
- 4. Change in Timing: New Project

Estimated Operating Budget Impact: Less than \$100,000 per year

#### **Initial Total Project Cost Estimate**

| FY 0 | \$0 |               | Expended | Encumbered | Total |
|------|-----|---------------|----------|------------|-------|
|      |     | April 1, 2020 | \$0      | \$0        | \$0   |
|      |     | April 1, 2021 | \$0      | \$0        | \$0   |

| Prior Year    |                                 |               | Prior    | Budget    |        | Beyond |         |        |        |         |
|---------------|---------------------------------|---------------|----------|-----------|--------|--------|---------|--------|--------|---------|
| Project Total | Funding                         | Project Total | Approval | FY2022    | FY2023 | FY2024 | FY2025  | FY2026 | FY2027 | 6 Years |
|               | General County Bonds            | \$0           | \$0      | \$0       | \$0    | \$0    | \$0     | \$0    | \$0    | \$0     |
|               | PPI Fund Bonds                  | \$0           | \$0      | \$0       | \$0    | \$0    | \$0     | \$0    | \$0    | \$0     |
|               | Hwy Impact Fees Dist 2          | \$5,544,000   | \$0      | \$738,000 | \$369  | \$853  | \$3,584 | \$0    | \$0    | \$0     |
| \$0           | Total                           | \$5,544,000   | \$0      | \$738,000 | \$369  | \$853  | \$3,584 | \$0    | \$0    | \$0     |
| More          | (Less) Than Prior Year Program: | \$5,544,000   | \$0      | \$738,000 | \$369  | \$853  | \$3,584 | \$0    | \$0    | \$0     |

## **Capital Budget and Program**

H583900 Andover Rd Sight Distance Impr

Class: Roads & Bridges

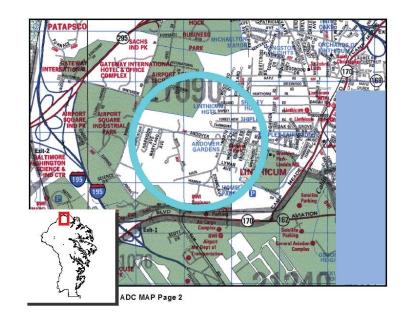
FY2022 Council Approved

### **Description**

This project will improve the sight distances for all residential driveways along Andover Road from White Avenue to Main Avenue.

### **Benefit**

Improve public safety and increase efficient operation.



| Prior Year    |                                 |               | Prior    | Prior Budget |        |        | Capital Program (\$000) |        |        |         |  |  |
|---------------|---------------------------------|---------------|----------|--------------|--------|--------|-------------------------|--------|--------|---------|--|--|
| Project Total | Phase                           | Project Total | Approval | FY2022       | FY2023 | FY2024 | FY2025                  | FY2026 | FY2027 | 6 Years |  |  |
|               | Construction                    | \$1,461,000   | \$0      | \$1,461,000  | \$0    | \$0    | \$0                     | \$0    | \$0    | \$0     |  |  |
|               | Overhead                        | \$58,000      | \$0      | \$58,000     | \$0    | \$0    | \$0                     | \$0    | \$0    | \$0     |  |  |
| \$0           | Total                           | \$1,519,000   | \$0      | \$1,519,000  | \$0    | \$0    | \$0                     | \$0    | \$0    | \$0     |  |  |
| More          | (Less) Than Prior Year Program: | \$1,519,000   | \$0      | \$1,519,000  | \$0    | \$0    | \$0                     | \$0    | \$0    | \$0     |  |  |

## **Capital Budget and Program**

H583900 Andover Rd Sight Distance Impr Class: Roads & Bridges FY2022 Council Approved

#### **Project Status**

- 1. Current Status Of This Project: New
- 2. Action Taken In Current Fiscal Year: New
- 3. Action Required To Complete This Project: New

#### **Change from Prior Year**

- 1. Change in Name or Description: New Project
- 2. Change in Total Project Cost: New Project
- 3. Change in Scope: New Project
- 4. Change in Timing: New Project

Estimated Operating Budget Impact: Less than \$100,000 per year

#### **Initial Total Project Cost Estimate**

| FY 0 | \$0 |               | Expended | Encumbered | Total |
|------|-----|---------------|----------|------------|-------|
|      |     | April 1, 2020 | \$0      | \$0        | \$0   |
|      |     | April 1, 2021 | \$0      | \$0        | \$0   |

| Prior Year    |                                 |               | Prior    |             | Capital Program (\$000) |        |        |        |        |         |
|---------------|---------------------------------|---------------|----------|-------------|-------------------------|--------|--------|--------|--------|---------|
| Project Total | Funding                         | Project Total | Approval | FY2022      | FY2023                  | FY2024 | FY2025 | FY2026 | FY2027 | 6 Years |
|               | General County Bonds            | \$1,519,000   | \$0      | \$1,519,000 | \$0                     | \$0    | \$0    | \$0    | \$0    | \$0     |
| \$0           | Total                           | \$1,519,000   | \$0      | \$1,519,000 | \$0                     | \$0    | \$0    | \$0    | \$0    | \$0     |
| More          | (Less) Than Prior Year Program: | \$1,519,000   | \$0      | \$1,519,000 | \$0                     | \$0    | \$0    | \$0    | \$0    | \$0     |

## **Capital Budget and Program**

### H584000 Solley Road Shared Use Path

### Class: Roads & Bridges

### FY2022 Council Approved

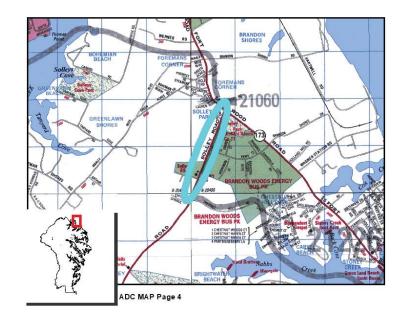
### **Description**

This project is for the addition of bicycle lanes, a shared use path, and sidewalk improvements along Solley Road from 300 feet south of Chestnut Springs Lane to MD 173.

This project is 100% eligible for use of impact fees in District 2.

#### **Benefit**

Crashes will be reduced, increase in miles of shared-use path and directional miles of striped on-street bicycle lanes, increase in % of County-owned roadway directional miles within urban areas that have ADA compliant sidewalks, a reduction in the countywide non-single occupant vehicle mode share, reduction in VMT and a reduction in the % of unmanaged impervious areas in County owned ROW.



| Prior Year    |                                 |               | Prior    | Budget |        | Beyond |        |        |         |         |
|---------------|---------------------------------|---------------|----------|--------|--------|--------|--------|--------|---------|---------|
| Project Total | Phase                           | Project Total | Approval | FY2022 | FY2023 | FY2024 | FY2025 | FY2026 | FY2027  | 6 Years |
|               | Plans and Engineering           | \$635,000     | \$0      | \$0    | \$0    | \$0    | \$635  | \$0    | \$0     | \$0     |
|               | Land                            | \$1,860,000   | \$0      | \$0    | \$0    | \$0    | \$0    | \$0    | \$1,860 | \$0     |
|               | Construction                    | \$6,736,000   | \$0      | \$0    | \$0    | \$0    | \$0    | \$0    | \$0     | \$6,736 |
|               | Overhead                        | \$368,000     | \$0      | \$0    | \$0    | \$0    | \$25   | \$0    | \$74    | \$269   |
| \$0           | Total                           | \$9,599,000   | \$0      | \$0    | \$0    | \$0    | \$660  | \$0    | \$1,934 | \$7,005 |
| More          | (Less) Than Prior Year Program: | \$9,599,000   | \$0      | \$0    | \$0    | \$0    | \$660  | \$0    | \$1,934 | \$7,005 |

## **Capital Budget and Program**

H584000 Solley Road Shared Use Path Class: Roads & Bridges FY2022 Council Approved

#### **Project Status**

- 1. Current Status Of This Project: New
- 2. Action Taken In Current Fiscal Year: New
- 3. Action Required To Complete This Project: New

#### **Change from Prior Year**

- 1. Change in Name or Description: New Project
- 2. Change in Total Project Cost: New Project
- 3. Change in Scope: New Project
- 4. Change in Timing: New Project

Estimated Operating Budget Impact: Over \$3 million per year

#### **Initial Total Project Cost Estimate**

| FY 0 | \$0 |               | Expended | Encumbered | Total |
|------|-----|---------------|----------|------------|-------|
|      |     | April 1, 2020 | \$0      | \$0        | \$0   |
|      |     | April 1, 2021 | \$0      | \$0        | \$0   |

| Prior Year    |                                   |               | Prior Budget |        |        | Capital Program (\$000) |        |        |         |         |  |
|---------------|-----------------------------------|---------------|--------------|--------|--------|-------------------------|--------|--------|---------|---------|--|
| Project Total | Funding                           | Project Total | Approval     | FY2022 | FY2023 | FY2024                  | FY2025 | FY2026 | FY2027  | 6 Years |  |
|               | General County Bonds              | \$7,005,000   | \$0          | \$0    | \$0    | \$0                     | \$0    | \$0    | \$0     | \$7,005 |  |
|               | Hwy Impact Fees Dist 2            | \$2,594,000   | \$0          | \$0    | \$0    | \$0                     | \$660  | \$0    | \$1,934 | \$0     |  |
| \$0           | Total                             | \$9,599,000   | \$0          | \$0    | \$0    | \$0                     | \$660  | \$0    | \$1,934 | \$7,005 |  |
| More          | e (Less) Than Prior Year Program: | \$9,599,000   | \$0          | \$0    | \$0    | \$0                     | \$660  | \$0    | \$1,934 | \$7,005 |  |

# **Capital Budget and Program**

### H161200 Road Agreement W/T Devlpr

Class: Roads & Bridges

FY2022 Council Approved

### **Description**

This project will be used for the advanced acquisition of rights-of-way and easements for roadway, water, sewer and storm drains, and to provide contract inspection services for developer projects being built under agreement with the county requiring full time inspection. All costs are reimbursed by the developer.

## Location

# Countywide

#### **Benefit**

Provide appropriation authority necessary to complete construction of bonded development infrastructure, acquisition of rights of way, and contractual inspection.

### **Amendment History**

Prior approval has been adjusted to show the closing of jobs on this project.

| Prior Year    |                                 |               | Prior       | Budget |        | Beyond |        |        |        |          |
|---------------|---------------------------------|---------------|-------------|--------|--------|--------|--------|--------|--------|----------|
| Project Total | Phase                           | Project Total | Approval    | FY2022 | FY2023 | FY2024 | FY2025 | FY2026 | FY2027 | 6 Years  |
| \$170,643     | Construction                    | \$170,643     | \$170,643   | \$0    | \$0    | \$0    | \$0    | \$0    | \$0    |          |
| \$5,000       | Overhead                        | \$5,000       | \$5,000     | \$0    | \$0    | \$0    | \$0    | \$0    | \$0    |          |
| \$2,471,562   | Other                           | \$2,471,562   | \$2,471,562 | \$0    | \$0    | \$0    | \$0    | \$0    | \$0    |          |
| \$2,647,205   | Total                           | \$2,647,205   | \$2,647,205 | \$0    | \$0    | \$0    | \$0    | \$0    | \$0    |          |
| More          | (Less) Than Prior Year Program: | \$0           | \$0         | \$0    | \$0    | \$0    | \$0    | \$0    | \$0    | Multi-Yr |

## **Capital Budget and Program**

### H161200 Road Agreement W/T Devlpr

### Class: Roads & Bridges

### FY2022 Council Approved

#### **Project Status**

1. Current Status Of This Project: Active

2. Action Taken In Current Fiscal Year: Multi-Year

3. Action Required To Complete This Project: Multi-Year

#### **Change from Prior Year**

1. Change in Name or Description: None

2. Change in Total Project Cost: None

3. Change in Scope: None

4. Change in Timing: None

**Estimated Operating Budget Impact:** None

#### **Initial Total Project Cost Estimate**

| FY 1969 | \$1,000,000 |               | Expended | Encumbered | Total |
|---------|-------------|---------------|----------|------------|-------|
|         |             | April 1, 2020 | \$0      | \$0        | \$0   |
|         |             | April 1, 2021 | \$0      | \$0        | \$0   |

| Prior Year    |                                   |               | Prior Budget |        |        | Capital Program (\$000) |        |        |        |          |  |
|---------------|-----------------------------------|---------------|--------------|--------|--------|-------------------------|--------|--------|--------|----------|--|
| Project Total | Funding                           | Project Total | Approval     | FY2022 | FY2023 | FY2024                  | FY2025 | FY2026 | FY2027 | 6 Years  |  |
| \$2,647,205   | Developer Contribution            | \$2,647,205   | \$2,647,205  | \$0    | \$0    | \$0                     | \$0    | \$0    | \$0    |          |  |
| \$2,647,205   | Total                             | \$2,647,205   | \$2,647,205  | \$0    | \$0    | \$0                     | \$0    | \$0    | \$0    |          |  |
| More          | e (Less) Than Prior Year Program: | \$0           | \$0          | \$0    | \$0    | \$0                     | \$0    | \$0    | \$0    | Multi-Yr |  |

# **Capital Budget and Program**

H346600 Chg Agst R & B Clsd Projects

Class: Roads & Bridges

FY2022 Council Approved

### **Description**

Funds are approved to allow for settlement of claims and items required in project performance phase on roads & bridges capital projects that have been closed out prior to the settlement of the claims.

Available balance from completed projects will be the primary source of funding for this project.

Location

# Countywide

#### **Benefit**

This fund ensures that claims can be settled in the most expedient manner.

### **Amendment History**

County Council removed \$100,000 via amendment #32 to Bill 28-10. Council removed \$35,000 via amendments #23 and #48 to Bill 31-12.

| Prior Year    |                                 |               | Prior    | 3      |        | Capital Program (\$000) |        |        |        |          |  |
|---------------|---------------------------------|---------------|----------|--------|--------|-------------------------|--------|--------|--------|----------|--|
| Project Total | Phase                           | Project Total | Approval | FY2022 | FY2023 | FY2024                  | FY2025 | FY2026 | FY2027 | 6 Years  |  |
| \$57,541      | Other                           | \$57,541      | \$57,541 | \$0    | \$0    | \$0                     | \$0    | \$0    | \$0    |          |  |
| \$57,541      | Total                           | \$57,541      | \$57,541 | \$0    | \$0    | \$0                     | \$0    | \$0    | \$0    |          |  |
| More          | (Less) Than Prior Year Program: | \$0           | \$0      | \$0    | \$0    | \$0                     | \$0    | \$0    | \$0    | Multi-Yr |  |

## **Capital Budget and Program**

H346600 Chg Agst R & B Clsd Projects Class: Roads & Bridges FY2022 Council Approved

**Project Status** 

1. Current Status Of This Project: Active

2. Action Taken In Current Fiscal Year: Multi-Year

3. Action Required To Complete This Project: Multi-Year

**Change from Prior Year** 

1. Change in Name or Description: None

2. Change in Total Project Cost: None

3. Change in Scope: None

4. Change in Timing: None

**Estimated Operating Budget Impact:** None

### **Initial Total Project Cost Estimate**

FY 1987 \$51,000

#### **Financial Activity**

Expended Encumbered Total

April 1, 2020

\$11,911

\$2,296 \$14,207

**April 1, 2021** \$14,207

| Prior Year    |                                   |               | Prior    | 3.1    |        |        | Capital Program (\$000) |        |        |          |  |  |
|---------------|-----------------------------------|---------------|----------|--------|--------|--------|-------------------------|--------|--------|----------|--|--|
| Project Total | Funding                           | Project Total | Approval | FY2022 | FY2023 | FY2024 | FY2025                  | FY2026 | FY2027 | 6 Years  |  |  |
| \$57,541      | General County Bonds              | \$57,541      | \$57,541 | \$0    | \$0    | \$0    | \$0                     | \$0    | \$0    |          |  |  |
| \$0           | General Fund PayGo                | \$0           | \$0      | \$0    | \$0    | \$0    | \$0                     | \$0    | \$0    |          |  |  |
| \$57,541      | Total                             | \$57,541      | \$57,541 | \$0    | \$0    | \$0    | \$0                     | \$0    | \$0    |          |  |  |
| More          | e (Less) Than Prior Year Program: | \$0           | \$0      | \$0    | \$0    | \$0    | \$0                     | \$0    | \$0    | Multi-Yr |  |  |

## **Capital Budget and Program**

H512800 MD 214 @ MD 468 Impr

### Class: Roads & Bridges

### FY2022 Council Approved

### **Description**

This project was reintroduced (formally H4754) for the design, right-of-way acquisition and construction at the intersection of MD 214 and MD 468: Construct an additional lane along northbound MD 468 to provide for a double left turning movement with adequate receiving lanes along westbound MD 214. Construct a left turn lane along westbound MD 214 at MD 468.

This project also includes an additional continuous eastbound vehicular lane and east and west bound bicycle lanes along MD 214. This project is 100% eligible for use of impact fees in District 5.

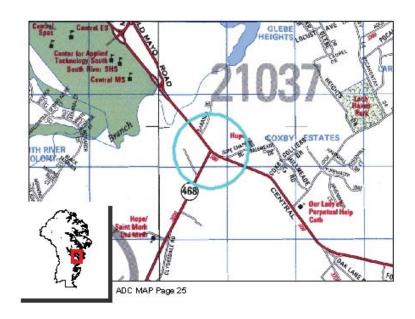
This project is 100% eligible for use of impact fees in District 5.

#### **Benefit**

Improved capacity and safety.

### **Amendment History**

Council switched funding sources via amendment #53 to Bill 31-12. County Council removed \$695k via AMD #172 to Bill 29-15. County Council added \$882k via AMD #187 to Bill 29-15.



| Prior Year    |                                 |               | Prior Budget |        |        | Capital Program (\$000) |        |        |        |         |  |
|---------------|---------------------------------|---------------|--------------|--------|--------|-------------------------|--------|--------|--------|---------|--|
| Project Total | Phase                           | Project Total | Approval     | FY2022 | FY2023 | FY2024                  | FY2025 | FY2026 | FY2027 | 6 Years |  |
| \$858,000     | Plans and Engineering           | \$858,000     | \$858,000    | \$0    | \$0    | \$0                     | \$0    | \$0    | \$0    | \$0     |  |
| \$82,000      | Land                            | \$82,000      | \$82,000     | \$0    | \$0    | \$0                     | \$0    | \$0    | \$0    | \$0     |  |
| \$6,459,000   | Construction                    | \$6,459,000   | \$6,459,000  | \$0    | \$0    | \$0                     | \$0    | \$0    | \$0    | \$0     |  |
| \$367,000     | Overhead                        | \$367,000     | \$367,000    | \$0    | \$0    | \$0                     | \$0    | \$0    | \$0    | \$0     |  |
| \$7,766,000   | Total                           | \$7,766,000   | \$7,766,000  | \$0    | \$0    | \$0                     | \$0    | \$0    | \$0    | \$0     |  |
| More          | (Less) Than Prior Year Program: | \$0           | \$0          | \$0    | \$0    | \$0                     | \$0    | \$0    | \$0    | \$0     |  |

## **Capital Budget and Program**

H512800 MD 214 @ MD 468 Impr Class: Roads & Bridges FY2022 Council Approved

### **Project Status**

1. Current Status Of This Project: Complete

2. Action Taken In Current Fiscal Year: None

3. Action Required To Complete This Project: None

#### **Change from Prior Year**

1. Change in Name or Description: None

2. Change in Total Project Cost: None

3. Change in Scope: None

4. Change in Timing: None

**Estimated Operating Budget Impact:** None

#### **Initial Total Project Cost Estimate**

FY 2002 \$1,340,000

#### **Financial Activity**

**Expended Encumbered Total** \$7,598,355 \$46,751 \$7,645,106

**April 1, 2021** \$7,624,799 \$47,455 \$7,672,254

| Prior Year    |                                   |               | Prior       | Budget |        | Beyond |        |        |        |         |
|---------------|-----------------------------------|---------------|-------------|--------|--------|--------|--------|--------|--------|---------|
| Project Total | Funding                           | Project Total | Approval    | FY2022 | FY2023 | FY2024 | FY2025 | FY2026 | FY2027 | 6 Years |
| \$293,000     | General County Bonds              | \$293,000     | \$293,000   | \$0    | \$0    | \$0    | \$0    | \$0    | \$0    | \$0     |
| \$206,000     | Hwy Impact Fee Bonds Dist 5       | \$206,000     | \$206,000   | \$0    | \$0    | \$0    | \$0    | \$0    | \$0    | \$0     |
| \$289,000     | General Fund PayGo                | \$289,000     | \$289,000   | \$0    | \$0    | \$0    | \$0    | \$0    | \$0    | \$0     |
| \$6,721,000   | Hwy Impact Fees Dist 5            | \$6,721,000   | \$6,721,000 | \$0    | \$0    | \$0    | \$0    | \$0    | \$0    | \$0     |
| \$257,000     | Developer Contribution            | \$257,000     | \$257,000   | \$0    | \$0    | \$0    | \$0    | \$0    | \$0    | \$0     |
| \$7,766,000   | Total                             | \$7,766,000   | \$7,766,000 | \$0    | \$0    | \$0    | \$0    | \$0    | \$0    | \$0     |
| More          | e (Less) Than Prior Year Program: | \$0           | \$0         | \$0    | \$0    | \$0    | \$0    | \$0    | \$0    | \$0     |

April 1, 2020

## **Capital Budget and Program**

### H525700 Pasadena Rd Improvements

Class: Roads & Bridges

FY2022 Council Approved

### **Description**

Based on input from the Citizen's Advisory Committee, funds are requested to address impacts of East-West Boulevard traffic on Pasadena Road. This project will include sidewalks along the south side of the road, two median islands with associated road widening, a raised intersection at Penny Lane, and the relocation of the intersection at Spruce Avenue to improve the sight distance.

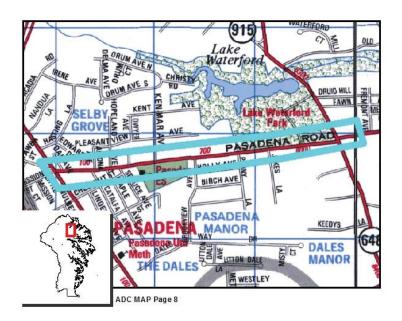
This project is 98% eligible for use of impact fees in District 3.



Improve safety and address impacts of East-West Boulevard traffic on Pasadena Road.

### **Amendment History**

Council switched funding sources via Bill 66-20; removed General County bonds and replaced with Impact Fees.



| Prior Year    |                                 |               | Prior       | Budget |        | Beyond |        |        |        |         |
|---------------|---------------------------------|---------------|-------------|--------|--------|--------|--------|--------|--------|---------|
| Project Total | Phase                           | Project Total | Approval    | FY2022 | FY2023 | FY2024 | FY2025 | FY2026 | FY2027 | 6 Years |
| \$862,081     | Plans and Engineering           | \$862,081     | \$862,081   | \$0    | \$0    | \$0    | \$0    | \$0    | \$0    | \$0     |
| \$345,000     | Land                            | \$345,000     | \$345,000   | \$0    | \$0    | \$0    | \$0    | \$0    | \$0    | \$0     |
| \$2,942,435   | Construction                    | \$2,942,435   | \$2,942,435 | \$0    | \$0    | \$0    | \$0    | \$0    | \$0    | \$0     |
| \$165,893     | Overhead                        | \$165,893     | \$165,893   | \$0    | \$0    | \$0    | \$0    | \$0    | \$0    | \$0     |
| \$4,315,408   | Total                           | \$4,315,408   | \$4,315,408 | \$0    | \$0    | \$0    | \$0    | \$0    | \$0    | \$0     |
| More          | (Less) Than Prior Year Program: | \$0           | \$0         | \$0    | \$0    | \$0    | \$0    | \$0    | \$0    | \$0     |

## **Capital Budget and Program**

H525700 Pasadena Rd Improvements Class: Roads & Bridges FY2022 Council Approved

#### **Project Status**

1. Current Status Of This Project: Active

2. Action Taken In Current Fiscal Year: Performance

3. Action Required To Complete This Project: Performance

#### **Change from Prior Year**

1. Change in Name or Description: None

2. Change in Total Project Cost: None

3. Change in Scope: None

4. Change in Timing: None

Estimated Operating Budget Impact: Less than \$100,000 per year

#### **Initial Total Project Cost Estimate**

#### **Financial Activity**

FY 2004 \$2,140,000 Expended Encumbered Total

April 1, 2020 \$4,046,712 \$46,734 \$4,093,446

**April 1, 2021** \$4,278,537 \$25,428 \$4,303,965

| Prior Year    |                                 |               | Prior       | Budget |        | Capital Program (\$000) |        |        |        |         |  |
|---------------|---------------------------------|---------------|-------------|--------|--------|-------------------------|--------|--------|--------|---------|--|
| Project Total | Funding                         | Project Total | Approval    | FY2022 | FY2023 | FY2024                  | FY2025 | FY2026 | FY2027 | 6 Years |  |
| \$96,408      | General County Bonds            | \$989,408     | \$989,408   | \$0    | \$0    | \$0                     | \$0    | \$0    | \$0    | \$0     |  |
| \$0           | Hwy Impact Fees Dist 2          | \$0           | \$0         | \$0    | \$0    | \$0                     | \$0    | \$0    | \$0    | \$0     |  |
| \$4,219,000   | Hwy Impact Fees Dist 3          | \$3,326,000   | \$3,326,000 | \$0    | \$0    | \$0                     | \$0    | \$0    | \$0    | \$0     |  |
| \$4,315,408   | Total                           | \$4,315,408   | \$4,315,408 | \$0    | \$0    | \$0                     | \$0    | \$0    | \$0    | \$0     |  |
| More          | (Less) Than Prior Year Program: | \$0           | \$0         | \$0    | \$0    | \$0                     | \$0    | \$0    | \$0    | \$0     |  |

## **Capital Budget and Program**

### H529700 Riva Rd at Gov Bridge Rd

### Class: Roads & Bridges

### FY2022 Council Approved

### **Description**

This project will evaluate the intersection of Riva Rd. at Governor Bridge Rd. including approach geometrics, traffic control devices, driver sight distances and other issues that contribute to the operation of the intersection under current conditions. Alternative operational improvements will be evaluated for forecast travel demand.

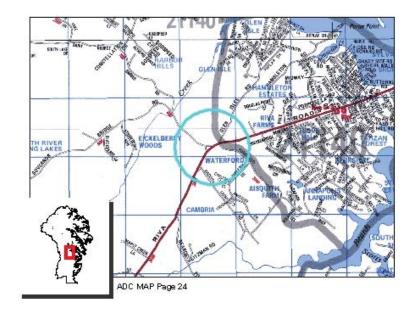
This project is 95% eligible for use of impact fees in District 5, and 5% in District 4.

### **Benefit**

Sight distance and operational improvements.

### **Amendment History**

County Council removed \$75,000 of prior approved PayGo funding and replaced with bond funding via amendment #49 to Bill 28-10.



| <b>Prior Year</b> |                                 |               | Prior       | Budget      |        | Capital Program (\$000) |        |        |        |         |  |
|-------------------|---------------------------------|---------------|-------------|-------------|--------|-------------------------|--------|--------|--------|---------|--|
| Project Total     | Phase                           | Project Total | Approval    | FY2022      | FY2023 | FY2024                  | FY2025 | FY2026 | FY2027 | 6 Years |  |
| \$836,670         | Plans and Engineering           | \$812,670     | \$836,670   | (\$24,000)  | \$0    | \$0                     | \$0    | \$0    | \$0    | \$0     |  |
| \$53,000          | Land                            | \$53,000      | \$53,000    | \$0         | \$0    | \$0                     | \$0    | \$0    | \$0    | \$0     |  |
| \$5,240,533       | Construction                    | \$5,087,533   | \$5,240,533 | (\$153,000) | \$0    | \$0                     | \$0    | \$0    | \$0    | \$0     |  |
| \$249,547         | Overhead                        | \$242,547     | \$249,547   | (\$7,000)   | \$0    | \$0                     | \$0    | \$0    | \$0    | \$0     |  |
| \$6,379,750       | Total                           | \$6,195,750   | \$6,379,750 | (\$184,000) | \$0    | \$0                     | \$0    | \$0    | \$0    | \$0     |  |
| More              | (Less) Than Prior Year Program: | (\$184,000)   | \$0         | (\$184,000) | \$0    | \$0                     | \$0    | \$0    | \$0    | \$0     |  |

# **Capital Budget and Program**

H529700 Riva Rd at Gov Bridge Rd Class: Roads & Bridges FY2022 Council Approved

#### **Project Status**

- 1. Current Status Of This Project: Active
- 2. Action Taken In Current Fiscal Year:
- 3. Action Required To Complete This Project:

#### **Change from Prior Year**

- 1. Change in Name or Description: None
- 2. Change in Total Project Cost: None
- 3. Change in Scope: None
- 4. Change in Timing: None

Estimated Operating Budget Impact: Indeterminate

#### **Initial Total Project Cost Estimate**

FY 2010 \$1,704,000

#### **Financial Activity**

Expended Encumbered Total

 April 1, 2020
 \$984,985
 \$810,608
 \$1,795,593

 April 1, 2021
 \$1,306,207
 \$3,795,617
 \$5,101,823

| Prior Year    |                                   |               | Prior       | 9           |        | Capital Program (\$000) |        |        |        |         |  |
|---------------|-----------------------------------|---------------|-------------|-------------|--------|-------------------------|--------|--------|--------|---------|--|
| Project Total | Funding                           | Project Total | Approval    | FY2022      | FY2023 | FY2024                  | FY2025 | FY2026 | FY2027 | 6 Years |  |
| \$2,185,750   | General County Bonds              | \$2,001,750   | \$2,185,750 | (\$184,000) | \$0    | \$0                     | \$0    | \$0    | \$0    | \$0     |  |
| \$4,194,000   | Hwy Impact Fees Dist 4            | \$4,194,000   | \$4,194,000 | \$0         | \$0    | \$0                     | \$0    | \$0    | \$0    | \$0     |  |
| \$6,379,750   | Total                             | \$6,195,750   | \$6,379,750 | (\$184,000) | \$0    | \$0                     | \$0    | \$0    | \$0    | \$0     |  |
| More          | e (Less) Than Prior Year Program: | (\$184,000)   | \$0         | (\$184,000) | \$0    | \$0                     | \$0    | \$0    | \$0    | \$0     |  |

## **Capital Budget and Program**

H535100 Harwood Rd Brdg/Stocketts Run

Class: Roads & Bridges

FY2022 Council Approved

### **Description**

This project will reconstruct the existing bridge on Harwood Road over Stocketts Run to correct existing deficiencies, substandard approach road and bridge deck geometry.

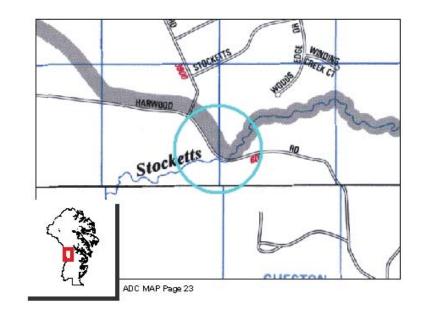
The project is eligible for 80% construction cost funding through Federal Highway Bridge Program (HBP).

#### **Benefit**

Improved roadway safety.

### **Amendment History**

County Council removed \$115,000 via amendment #39 to Bill 35-08.



| Prior Year    |                                 |               | Prior       | Budget |        | Beyond |        |        |        |         |
|---------------|---------------------------------|---------------|-------------|--------|--------|--------|--------|--------|--------|---------|
| Project Total | Phase                           | Project Total | Approval    | FY2022 | FY2023 | FY2024 | FY2025 | FY2026 | FY2027 | 6 Years |
| \$219,000     | Plans and Engineering           | \$219,000     | \$219,000   | \$0    | \$0    | \$0    | \$0    | \$0    | \$0    | \$0     |
| \$63,000      | Land                            | \$63,000      | \$63,000    | \$0    | \$0    | \$0    | \$0    | \$0    | \$0    | \$0     |
| \$2,679,000   | Construction                    | \$2,679,000   | \$2,679,000 | \$0    | \$0    | \$0    | \$0    | \$0    | \$0    | \$0     |
| \$118,000     | Overhead                        | \$118,000     | \$118,000   | \$0    | \$0    | \$0    | \$0    | \$0    | \$0    | \$0     |
| \$3,079,000   | Total                           | \$3,079,000   | \$3,079,000 | \$0    | \$0    | \$0    | \$0    | \$0    | \$0    | \$0     |
| More          | (Less) Than Prior Year Program: | \$0           | \$0         | \$0    | \$0    | \$0    | \$0    | \$0    | \$0    | \$0     |

# **Capital Budget and Program**

H535100 Harwood Rd Brdg/Stocketts Run Class: Roads & Bridges FY2022 Council Approved

#### **Project Status**

- 1. Current Status Of This Project: Active
- 2. Action Taken In Current Fiscal Year: Design, Right-of-Way
- 3. Action Required To Complete This Project: Design, Construction, Performance

#### **Change from Prior Year**

- 1. Change in Name or Description: None
- 2. Change in Total Project Cost: None
- 3. Change in Scope: None
- 4. Change in Timing: None

Estimated Operating Budget Impact: Potential savings/cost avoidance

#### **Initial Total Project Cost Estimate**

| FY 2010 | \$1,401,000 |               | Expended  | Encumbered | Total     |
|---------|-------------|---------------|-----------|------------|-----------|
|         |             | April 1, 2020 | \$182,030 | \$2,011    | \$184,040 |
|         |             | April 1 2021  | \$334 262 | \$301 502  | \$635,764 |

| Prior Year<br>Project Total              | Funding                | Project Total | Prior<br>Approval | Budget<br>FY2022 | Capital Program (\$000) |        |        |        | Beyond |         |
|--|------------------------|---------------|-------------------|------------------|-------------------------|--------|--------|--------|--------|---------|
|  |                        |               |                   |                  | FY2023                  | FY2024 | FY2025 | FY2026 | FY2027 | 6 Years |
| \$1,246,000                              | General County Bonds   | \$1,572,000   | \$1,246,000       | \$326,000        | \$0                     | \$0    | \$0    | \$0    | \$0    | \$0     |
| \$1,833,000                              | Fed Bridge Repair Prgm | \$1,507,000   | \$1,833,000       | (\$326,000)      | \$0                     | \$0    | \$0    | \$0    | \$0    | \$0     |
| \$3,079,000                              | Total                  | \$3,079,000   | \$3,079,000       | \$0              | \$0                     | \$0    | \$0    | \$0    | \$0    | \$0     |
| More (Less) Than Prior Year Program: \$0 |                        | \$0           | \$0               | \$0              | \$0                     | \$0    | \$0    | \$0    | \$0    | \$0     |

# **Capital Budget and Program**

### H545900 R & B Project Plan

Class: Roads & Bridges

FY2022 Council Approved

## **Description**

Funding in this project will be used for preliminary planning and engineering, and cost estimating for proposed future Roads and Bridges capital projects. This is a revolving fund project that will be reimbursed when funds are appropriated for specific capital projects in the future.

## Location

# Countywide

### **Benefit**

To allow potential projects to be developed at the conceptual design level, impacts identified, cost estimates prepared, and cost/benefit evaluated to determine if the project should proceed.

### **Amendment History**

County Council removed \$300,000 via amendment #73 to Bill 24-09. CC removed \$175,000 via amendment #49 to Bill 31-12. County Council approved County Executive's supplemental AMD #85 to Bill 31-16 adding \$100k in FY17.

| Prior Year    |                                 |               | Prior     | 3      |        |        | Capital Program (\$000) |        |        |          |  |
|---------------|---------------------------------|---------------|-----------|--------|--------|--------|-------------------------|--------|--------|----------|--|
| Project Total | Phase                           | Project Total | Approval  | FY2022 | FY2023 | FY2024 | FY2025                  | FY2026 | FY2027 | 6 Years  |  |
| \$264,635     | Plans and Engineering           | \$264,635     | \$264,635 | \$0    | \$0    | \$0    | \$0                     | \$0    | \$0    |          |  |
| \$28,675      | Overhead                        | \$28,675      | \$28,675  | \$0    | \$0    | \$0    | \$0                     | \$0    | \$0    |          |  |
| \$293,310     | Total                           | \$293,310     | \$293,310 | \$0    | \$0    | \$0    | \$0                     | \$0    | \$0    |          |  |
| More          | (Less) Than Prior Year Program: | \$0           | \$0       | \$0    | \$0    | \$0    | \$0                     | \$0    | \$0    | Multi-Yr |  |

## **Capital Budget and Program**

H545900 R & B Project Plan Class: Roads & Bridges

FY2022

**Council Approved** 

### **Project Status**

1. Current Status Of This Project: Active

2. Action Taken In Current Fiscal Year: Multi-Year

3. Action Required To Complete This Project: Multi-Year

#### **Change from Prior Year**

1. Change in Name or Description: None

2. Change in Total Project Cost: None

3. Change in Scope: None

4. Change in Timing: None

**Estimated Operating Budget Impact:** Indeterminate

### **Initial Total Project Cost Estimate**

## **Financial Activity**

FY 2010 \$300,000 Expended Encumbered Total

April 1, 2020

\$93,148

\$6,696 \$99,844

April 1, 2021

\$93,334

| Prior Year    |                                   |               | Prior     | Budget |        | Beyond |        |        |        |          |
|---------------|-----------------------------------|---------------|-----------|--------|--------|--------|--------|--------|--------|----------|
| Project Total | Funding                           | Project Total | Approval  | FY2022 | FY2023 | FY2024 | FY2025 | FY2026 | FY2027 | 6 Years  |
| \$293,310     | General Fund PayGo                | \$293,310     | \$293,310 | \$0    | \$0    | \$0    | \$0    | \$0    | \$0    |          |
| \$293,310     | Total                             | \$293,310     | \$293,310 | \$0    | \$0    | \$0    | \$0    | \$0    | \$0    |          |
| More          | e (Less) Than Prior Year Program: | \$0           | \$0       | \$0    | \$0    | \$0    | \$0    | \$0    | \$0    | Multi-Yr |

# **Capital Budget and Program**

### H547800 Brock Bridge/MD 198

## Class: Roads & Bridges

### FY2022 Council Approved

## **Description**

This project will acquire right-of-way and relocate utilities to reconstruct the existing northbound lane along Brock Bridge Road at MD198 to create separate through lane and right turn lane, modify the signal, and improve drainage at the intersection with MD 198.

This project also includes the construction of an ADA compliant sidewalk extending approx. 500 feet from 241 Brock Bridge Road connecting to the sidewalk being constructed as part of the above intersection improvements.

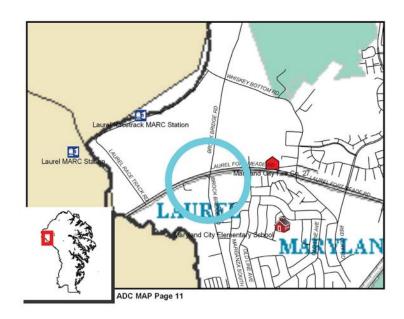
This project is 100% eligible for use of impact fees in District 4.



To support Jessup-Maryland City Small Area Plan (February 2004) transportation recommendations.

### **Amendment History**

County Council removed \$725k of programmed funding via amendment #27 to Bill 46-13, switched funding via AMD #141 to Bill 29-19.



| Prior Year    |                                 |               | Prior       | Budget | Capital Program (\$000) |        |        |        |        | Beyond  |
|---------------|---------------------------------|---------------|-------------|--------|-------------------------|--------|--------|--------|--------|---------|
| Project Total | Phase                           | Project Total | Approval    | FY2022 | FY2023                  | FY2024 | FY2025 | FY2026 | FY2027 | 6 Years |
| \$888,000     | Plans and Engineering           | \$888,000     | \$888,000   | \$0    | \$0                     | \$0    | \$0    | \$0    | \$0    | \$0     |
| \$1,037,000   | Land                            | \$1,037,000   | \$1,037,000 | \$0    | \$0                     | \$0    | \$0    | \$0    | \$0    | \$0     |
| \$2,759,000   | Construction                    | \$2,759,000   | \$2,759,000 | \$0    | \$0                     | \$0    | \$0    | \$0    | \$0    | \$0     |
| \$191,000     | Overhead                        | \$191,000     | \$191,000   | \$0    | \$0                     | \$0    | \$0    | \$0    | \$0    | \$0     |
| \$4,875,000   | Total                           | \$4,875,000   | \$4,875,000 | \$0    | \$0                     | \$0    | \$0    | \$0    | \$0    | \$0     |
| More          | (Less) Than Prior Year Program: | \$0           | \$0         | \$0    | \$0                     | \$0    | \$0    | \$0    | \$0    | \$0     |

## **Capital Budget and Program**

H547800 Brock Bridge/MD 198 Class: Roads & Bridges FY2022 Council Approved

**Project Status** 

1. Current Status Of This Project: Active

2. Action Taken In Current Fiscal Year: Design

3. Action Required To Complete This Project: Construction, Performance

**Change from Prior Year** 

1. Change in Name or Description: None

2. Change in Total Project Cost: None

3. Change in Scope: None

4. Change in Timing: None

Estimated Operating Budget Impact: Less than \$100,000 per year

### **Initial Total Project Cost Estimate**

| FY 2011 | \$2,568,000 |               | Expended    | Encumbered | Total       |
|---------|-------------|---------------|-------------|------------|-------------|
|         |             | April 1, 2020 | \$1,015,300 | \$814,212  | \$1,829,512 |
|         |             | April 1 2021  | \$1 229 538 | \$787 972  | \$2 017 510 |

| Prior Year    |                                   |               | Prior Budget |        | Capital Program (\$000) |        |        |        |        |         |
|---------------|-----------------------------------|---------------|--------------|--------|-------------------------|--------|--------|--------|--------|---------|
| Project Total | Funding                           | Project Total | Approval     | FY2022 | FY2023                  | FY2024 | FY2025 | FY2026 | FY2027 | 6 Years |
| \$0           | General County Bonds              | \$0           | \$0          | \$0    | \$0                     | \$0    | \$0    | \$0    | \$0    | \$0     |
| \$4,875,000   | Hwy Impact Fees Dist 4            | \$4,875,000   | \$4,875,000  | \$0    | \$0                     | \$0    | \$0    | \$0    | \$0    | \$0     |
| \$4,875,000   | Total                             | \$4,875,000   | \$4,875,000  | \$0    | \$0                     | \$0    | \$0    | \$0    | \$0    | \$0     |
| More          | e (Less) Than Prior Year Program: | \$0           | \$0          | \$0    | \$0                     | \$0    | \$0    | \$0    | \$0    | \$0     |

### H563800 Odenton Grid Streets

## Class: Roads & Bridges

### FY2022 Council Approved

### **Description**

This project is to design, acquire rights-of-way, and construct storm drain improvements, and to provide required plans for third party construction of road improvements, pedestrian and bicycle facilities, and streetscape improvements to grid streets within the Odenton Town Center area. Improvements are to be in keeping with Transportation Study for the Odenton Town Center Master Plan (June 2010) prepared in support of the Odenton Town Center Master Plan (December 2009).

Roadway improvements to Hale St. between Town Center Blvd. to Baldwin Rd., Nevada Ave. from Berger St. to Duckens St., Duckens St. from Baldwin Rd. to Town Center Blvd., Dare St. from MD175 to Hale St., Baldwin Rd. from Berger St. to Duckens St., and Berger St. from Baldwin Rd. to Nevada Ave. are included.

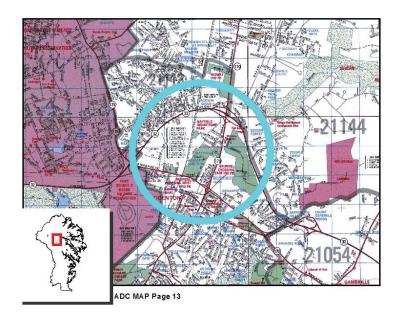
This project is 100% Impact Fee eligible in District 4.

#### **Benefit**

Improved Efficiency, Service Expansion and Health/Safety. Construction of the roadway improvements will permit the implementation of Plan recommendations for adjacent land, operation of a one-way grid pattern recommended in the Transportation Study, and create a safe pedestrian environment necessary to support town center development.

### **Amendment History**

Funding switched in FY15 via AMD# 33 to Bill 23-14. Removed funding in FY16, FY17 and FY18 via AMD #43 to Bill 23-14. County Council removed \$915k via AMD #142 to Bill 29-15.



| Prior Year    |                                 |               | Prior        | 3             |        | Capital Program (\$000) |        |        |        |         |
|---------------|---------------------------------|---------------|--------------|---------------|--------|-------------------------|--------|--------|--------|---------|
| Project Total | Phase                           | Project Total | Approval     | FY2022        | FY2023 | FY2024                  | FY2025 | FY2026 | FY2027 | 6 Years |
| \$733,000     | Plans and Engineering           | \$733,000     | \$733,000    | \$0           | \$0    | \$0                     | \$0    | \$0    | \$0    | \$0     |
| \$3,200,000   | Land                            | \$6,414,000   | \$3,200,000  | \$3,214,000   | \$0    | \$0                     | \$0    | \$0    | \$0    | \$0     |
| \$6,900,000   | Construction                    | \$3,686,000   | \$6,900,000  | (\$3,214,000) | \$0    | \$0                     | \$0    | \$0    | \$0    | \$0     |
| \$551,000     | Overhead                        | \$551,000     | \$551,000    | \$0           | \$0    | \$0                     | \$0    | \$0    | \$0    | \$0     |
| \$11,384,000  | Total                           | \$11,384,000  | \$11,384,000 | \$0           | \$0    | \$0                     | \$0    | \$0    | \$0    | \$0     |
| More          | (Less) Than Prior Year Program: | \$0           | \$0          | \$0           | \$0    | \$0                     | \$0    | \$0    | \$0    | \$0     |

# **Capital Budget and Program**

H563800 Odenton Grid Streets Class: Roads & Bridges FY2022 Council Approved

#### **Project Status**

- 1. Current Status Of This Project: Active
- 2. Action Taken In Current Fiscal Year: Design
- 3. Action Required To Complete This Project: Design, Construction, Performance

#### **Change from Prior Year**

- 1. Change in Name or Description: None
- 2. Change in Total Project Cost: None
- 3. Change in Scope: None
- 4. Change in Timing: None

**Estimated Operating Budget Impact:** Indeterminate

### **Initial Total Project Cost Estimate**

| FY 2015 | \$1,378,000 |               | Expended  | Encumbered | Total     |
|---------|-------------|---------------|-----------|------------|-----------|
|         |             | April 1, 2020 | \$338,909 | \$205,730  | \$544,639 |
|         |             | April 1, 2021 | \$351,550 | \$199,262  | \$550,812 |

| Prior Year    |                                   |               | Prior        | Budget | Capital Program (\$000) |        |        |        |        | Beyond  |
|---------------|-----------------------------------|---------------|--------------|--------|-------------------------|--------|--------|--------|--------|---------|
| Project Total | Funding                           | Project Total | Approval     | FY2022 | FY2023                  | FY2024 | FY2025 | FY2026 | FY2027 | 6 Years |
| \$0           | General County Bonds              | \$0           | \$0          | \$0    | \$0                     | \$0    | \$0    | \$0    | \$0    | \$0     |
| \$0           | General Fund PayGo                | \$0           | \$0          | \$0    | \$0                     | \$0    | \$0    | \$0    | \$0    | \$0     |
| \$11,384,000  | Hwy Impact Fees Dist 4            | \$11,384,000  | \$11,384,000 | \$0    | \$0                     | \$0    | \$0    | \$0    | \$0    | \$0     |
| \$0           | Other Funding Sources             | \$0           | \$0          | \$0    | \$0                     | \$0    | \$0    | \$0    | \$0    | \$0     |
| \$11,384,000  | Total                             | \$11,384,000  | \$11,384,000 | \$0    | \$0                     | \$0    | \$0    | \$0    | \$0    | \$0     |
| Mor           | e (Less) Than Prior Year Program: | \$0           | \$0          | \$0    | \$0                     | \$0    | \$0    | \$0    | \$0    | \$0     |

### H563900 AACC B&A Connector

## Class: Roads & Bridges

### FY2022 Council Approved

### **Description**

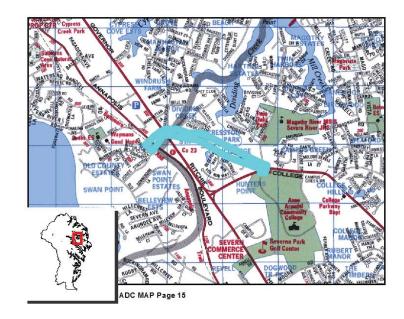
This project includes design, right-of-way acquisition and construction of a hiker / biker trail along Jones Station Road from the Anne Arundel Community College west entrance on College Parkway to the B&A Trail. A location study for a grade separated trail connection between College Parkway across MD 2 (Ritchie Highway) to the B&A Trail will also be performed.

#### **Benefit**

Improved Efficiency and Service Expansion. To provide safe and efficient trail connection between College Parkway and one of the most important non-vehicular and recreational assets in the County, the B&A Trail.

### **Amendment History**

County Council removed \$150k in FY17 and \$2,860,000 in FY18 via AMD #166 to Bill 29-15.



| Prior Year    |                                 |               | Prior       | Budget |        | Beyond |        |        |        |         |
|---------------|---------------------------------|---------------|-------------|--------|--------|--------|--------|--------|--------|---------|
| Project Total | Phase                           | Project Total | Approval    | FY2022 | FY2023 | FY2024 | FY2025 | FY2026 | FY2027 | 6 Years |
| \$387,922     | Plans and Engineering           | \$387,922     | \$387,922   | \$0    | \$0    | \$0    | \$0    | \$0    | \$0    | \$0     |
| \$19,000      | Land                            | \$19,000      | \$19,000    | \$0    | \$0    | \$0    | \$0    | \$0    | \$0    | \$0     |
| \$683,500     | Construction                    | \$683,500     | \$683,500   | \$0    | \$0    | \$0    | \$0    | \$0    | \$0    | \$0     |
| \$42,170      | Overhead                        | \$42,170      | \$42,170    | \$0    | \$0    | \$0    | \$0    | \$0    | \$0    | \$0     |
| \$1,132,592   | Total                           | \$1,132,592   | \$1,132,592 | \$0    | \$0    | \$0    | \$0    | \$0    | \$0    | \$0     |
| More          | (Less) Than Prior Year Program: | \$0           | \$0         | \$0    | \$0    | \$0    | \$0    | \$0    | \$0    | \$0     |

## **Capital Budget and Program**

H563900 AACC B&A Connector Class: Roads & Bridges FY2022 Council Approved

#### **Project Status**

- 1. Current Status Of This Project: Active
- 2. Action Taken In Current Fiscal Year: Construction, Performance
- 3. Action Required To Complete This Project: Performance

#### **Change from Prior Year**

- 1. Change in Name or Description: None
- 2. Change in Total Project Cost: None
- 3. Change in Scope: None
- 4. Change in Timing: None

**Estimated Operating Budget Impact:** Indeterminate

### **Initial Total Project Cost Estimate**

| FY 2015 | \$526,000 |               | Expended    | Encumbered | Total       |
|---------|-----------|---------------|-------------|------------|-------------|
|         |           | April 1, 2020 | \$647,905   | \$369,574  | \$1,017,479 |
|         |           | April 1 2021  | \$1,060,210 | \$60,351   | \$1 120 561 |

| Prior Year    |                                   |               | Prior       | Prior Budget |        |        | Capital Program (\$000) |        |        |         |  |  |
|---------------|-----------------------------------|---------------|-------------|--------------|--------|--------|-------------------------|--------|--------|---------|--|--|
| Project Total | Funding                           | Project Total | Approval    | FY2022       | FY2023 | FY2024 | FY2025                  | FY2026 | FY2027 | 6 Years |  |  |
| \$904,592     | General County Bonds              | \$904,592     | \$904,592   | \$0          | \$0    | \$0    | \$0                     | \$0    | \$0    | \$0     |  |  |
| \$228,000     | Other State Grants                | \$228,000     | \$228,000   | \$0          | \$0    | \$0    | \$0                     | \$0    | \$0    | \$0     |  |  |
| \$1,132,592   | Total                             | \$1,132,592   | \$1,132,592 | \$0          | \$0    | \$0    | \$0                     | \$0    | \$0    | \$0     |  |  |
| More          | e (Less) Than Prior Year Program: | \$0           | \$0         | \$0          | \$0    | \$0    | \$0                     | \$0    | \$0    | \$0     |  |  |

## **Capital Budget and Program**

## H566700 Hanover Road Corridor Imprv

## Class: Roads & Bridges

### FY2022 Council Approved

### **Description**

This project is to provide design and rights of way acquisition of a section of Hanover Road on a new alignment from west of Ridge Road to New Ridge Road in Hanover.

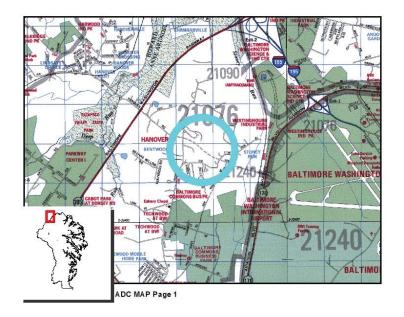
This project is 100% impact fee eligible in District 1.

### **Benefit**

Improved efficiency of traffic operations and service expansion to provide added capacity.

## **Amendment History**

County Council removed \$30k via AMD #65 to Bill 29-15. County Council removed \$200k in FY18 and \$100k in FY20 via AMD #97 to Bill 29-15.



| Prior Year    |                                 |               | Prior        | Budget | Capital Program (\$000) |        |        |        |        | Beyond  |
|---------------|---------------------------------|---------------|--------------|--------|-------------------------|--------|--------|--------|--------|---------|
| Project Total | Phase                           | Project Total | Approval     | FY2022 | FY2023                  | FY2024 | FY2025 | FY2026 | FY2027 | 6 Years |
| \$1,139,000   | Plans and Engineering           | \$1,139,000   | \$1,139,000  | \$0    | \$0                     | \$0    | \$0    | \$0    | \$0    | \$0     |
| \$10,600,000  | Land                            | \$10,600,000  | \$10,600,000 | \$0    | \$0                     | \$0    | \$0    | \$0    | \$0    | \$0     |
| \$0           | Construction                    | \$0           | \$0          | \$0    | \$0                     | \$0    | \$0    | \$0    | \$0    | \$0     |
| \$469,000     | Overhead                        | \$469,000     | \$469,000    | \$0    | \$0                     | \$0    | \$0    | \$0    | \$0    | \$0     |
| \$12,208,000  | Total                           | \$12,208,000  | \$12,208,000 | \$0    | \$0                     | \$0    | \$0    | \$0    | \$0    | \$0     |
| More          | (Less) Than Prior Year Program: | \$0           | \$0          | \$0    | \$0                     | \$0    | \$0    | \$0    | \$0    | \$0     |

# **Capital Budget and Program**

**Hanover Road Corridor Imprv** Class: Roads & Bridges FY2022 **Council Approved** H566700

**Project Status** 

1. Current Status Of This Project: Active

2. Action Taken In Current Fiscal Year: Design, ROW

3. Action Required To Complete This Project: Design, ROW, Construction, Performance

**Change from Prior Year** 

1. Change in Name or Description: None

2. Change in Total Project Cost: None

3. Change in Scope None

4. Change in Timing: None

**Estimated Operating Budget Impact:** Indeterminate

### **Initial Total Project Cost Estimate**

### **Financial Activity**

FY 2016 \$14,342,000 Expended Encumbered Total

April 1, 2020

\$1,229,954

\$66,271 \$1,296,226

\$1,252,239

April 1, 2021

\$183,305 \$1,435,545

| Prior Year    |                                   |               | Prior        | Budget      |        | Beyond |        |        |        |         |
|---------------|-----------------------------------|---------------|--------------|-------------|--------|--------|--------|--------|--------|---------|
| Project Total | Funding                           | Project Total | Approval     | FY2022      | FY2023 | FY2024 | FY2025 | FY2026 | FY2027 | 6 Years |
| \$0           | General County Bonds              | \$0           | \$0          | \$0         | \$0    | \$0    | \$0    | \$0    | \$0    | \$0     |
| \$12,208,000  | Hwy Impact Fees Dist 1            | \$12,074,350  | \$12,208,000 | (\$133,650) | \$0    | \$0    | \$0    | \$0    | \$0    | \$0     |
|               | Developer Contribution            | \$133,650     | \$0          | \$133,650   | \$0    | \$0    | \$0    | \$0    | \$0    | \$0     |
| \$12,208,000  | Total                             | \$12,208,000  | \$12,208,000 | \$0         | \$0    | \$0    | \$0    | \$0    | \$0    | \$0     |
| More          | e (Less) Than Prior Year Program: | \$0           | \$0          | \$0         | \$0    | \$0    | \$0    | \$0    | \$0    | \$0     |

# **Capital Budget and Program**

## H566900 Tanyard Springs Ln Ext

## Class: Roads & Bridges

## FY2022 Council Approved

## **Description**

This project is to add shoulders and sidewalks along approximately 1/4 mile of Tanyard Springs Lane, and improve the intersection at Solley Road.

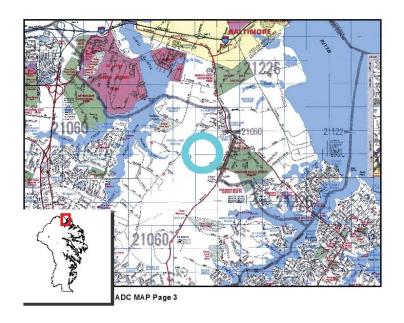
This project is 100% impact fee eligible in District 2.

### **Benefit**

Improved efficiency of traffic operations and service expansion to provide added capacity.

## **Amendment History**

County Council removed \$90k in FY17 and \$40k in FY18 via AMD #98 to Bill 29-15.



| Prior Year    |                                 |               | Prior       | Budget | Capital Program (\$000) |        |        |        |        | Beyond  |
|---------------|---------------------------------|---------------|-------------|--------|-------------------------|--------|--------|--------|--------|---------|
| Project Total | Phase                           | Project Total | Approval    | FY2022 | FY2023                  | FY2024 | FY2025 | FY2026 | FY2027 | 6 Years |
| \$301,000     | Plans and Engineering           | \$301,000     | \$301,000   | \$0    | \$0                     | \$0    | \$0    | \$0    | \$0    | \$0     |
| \$0           | Land                            | \$0           | \$0         | \$0    | \$0                     | \$0    | \$0    | \$0    | \$0    | \$0     |
| \$1,380,000   | Construction                    | \$1,380,000   | \$1,380,000 | \$0    | \$0                     | \$0    | \$0    | \$0    | \$0    | \$0     |
| \$69,000      | Overhead                        | \$69,000      | \$69,000    | \$0    | \$0                     | \$0    | \$0    | \$0    | \$0    | \$0     |
| \$1,750,000   | Total                           | \$1,750,000   | \$1,750,000 | \$0    | \$0                     | \$0    | \$0    | \$0    | \$0    | \$0     |
| More          | (Less) Than Prior Year Program: | \$0           | \$0         | \$0    | \$0                     | \$0    | \$0    | \$0    | \$0    | \$0     |

## **Capital Budget and Program**

H566900 Tanyard Springs Ln Ext Class: Roads & Bridges

FY2022 Council Approved

### **Project Status**

- 1. Current Status Of This Project: Active
- 2. Action Taken In Current Fiscal Year: Design, Construction
- 3. Action Required To Complete This Project: Construction, Performance

#### **Change from Prior Year**

- 1. Change in Name or Description: None
- 2. Change in Total Project Cost: None
- 3. Change in Scope: None
- 4. Change in Timing: None

Estimated Operating Budget Impact: Less than \$100,000 per year

### **Initial Total Project Cost Estimate**

| FY 2016 | \$5,938,000 |               | Expended  | Encumbered | Total       |
|---------|-------------|---------------|-----------|------------|-------------|
|         |             | April 1, 2020 | \$190,143 | \$286,199  | \$476,341   |
|         |             | April 1, 2021 | \$250,015 | \$940,828  | \$1,190,843 |

| Prior Year    |                                   |               | Prior       | Budget |        | Beyond |        |        |        |         |
|---------------|-----------------------------------|---------------|-------------|--------|--------|--------|--------|--------|--------|---------|
| Project Total | Funding                           | Project Total | Approval    | FY2022 | FY2023 | FY2024 | FY2025 | FY2026 | FY2027 | 6 Years |
| \$155,000     | General County Bonds              | \$155,000     | \$155,000   | \$0    | \$0    | \$0    | \$0    | \$0    | \$0    | \$0     |
| \$1,595,000   | Hwy Impact Fees Dist 2            | \$1,595,000   | \$1,595,000 | \$0    | \$0    | \$0    | \$0    | \$0    | \$0    | \$0     |
| \$1,750,000   | Total                             | \$1,750,000   | \$1,750,000 | \$0    | \$0    | \$0    | \$0    | \$0    | \$0    | \$0     |
| More          | e (Less) Than Prior Year Program: | \$0           | \$0         | \$0    | \$0    | \$0    | \$0    | \$0    | \$0    | \$0     |

# **Capital Budget and Program**

H569400 Mt. Rd Corridor Revita. Ph 1

## Class: Roads & Bridges

### FY2022 Council Approved

## **Description**

This project will provide improved vehicular, bicycle, and pedestrian facilities and enhancements along the MD 177 (Mountain Road) corridor between Solley Road and Edwin Raynor Boulevard.

Funding for Phase 1, Catherine Avenue to Edwin Raynor, is requested at this time.

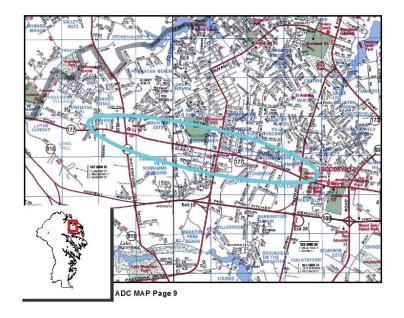
Design, right of way acquisition, and construction for other phases may be funded in a future budget.

#### **Benefit**

Improve safety for motorists, bicyclists, and pedestrians along the corridor. Improve aesthetics for area revitalization.

### **Amendment History**

County Council deferred \$3,702k from FY20 to FY21 via AMD #27 & #28 to Bill 29-19.



| Prior Year    |                                 |               | Prior       | Budget |        | Beyond |        |        |        |         |
|---------------|---------------------------------|---------------|-------------|--------|--------|--------|--------|--------|--------|---------|
| Project Total | Phase                           | Project Total | Approval    | FY2022 | FY2023 | FY2024 | FY2025 | FY2026 | FY2027 | 6 Years |
| \$0           | Plans and Engineering           | \$0           | \$0         | \$0    | \$0    | \$0    | \$0    | \$0    | \$0    | \$0     |
| \$0           | Land                            | \$0           | \$0         | \$0    | \$0    | \$0    | \$0    | \$0    | \$0    | \$0     |
| \$0           | Construction                    | \$0           | \$0         | \$0    | \$0    | \$0    | \$0    | \$0    | \$0    | \$0     |
| \$0           | Overhead                        | \$0           | \$0         | \$0    | \$0    | \$0    | \$0    | \$0    | \$0    | \$0     |
| \$2,560,000   | Other                           | \$2,560,000   | \$2,560,000 | \$0    | \$0    | \$0    | \$0    | \$0    | \$0    | \$0     |
| \$2,560,000   | Total                           | \$2,560,000   | \$2,560,000 | \$0    | \$0    | \$0    | \$0    | \$0    | \$0    | \$0     |
| More          | (Less) Than Prior Year Program: | \$0           | \$0         | \$0    | \$0    | \$0    | \$0    | \$0    | \$0    | \$0     |

# **Capital Budget and Program**

H569400 Mt. Rd Corridor Revita. Ph 1 Class: Roads & Bridges FY2022 Council Approved

**Project Status** 

1. Current Status Of This Project: Active

2. Action Taken In Current Fiscal Year: Design

3. Action Required To Complete This Project: Design, ROW, Construction, Performance

**Change from Prior Year** 

1. Change in Name or Description: None

2. Change in Total Project Cost: None

3. Change in Scope: None

4. Change in Timing: None

**Estimated Operating Budget Impact: None** 

#### **Initial Total Project Cost Estimate**

#### **Financial Activity**

FY 2017 \$22,838,000 Expended Encumbered Total

 April 1, 2020
 \$329,433
 \$987,856
 \$1,317,289

 April 1, 2021
 \$917,998
 \$399,290
 \$1,317,289

**Prior Year Prior Beyond** Budget Capital Program (\$000) **Project Total** 6 Years **Funding Project Total** Approval FY2022 FY2023 FY2024 FY2025 FY2026 FY2027 \$0 **General County Bonds** \$0 \$0 \$0 \$0 \$0 \$0 \$0 \$0 \$0 \$0 General Fund PayGo \$0 \$0 \$0 \$0 \$0 \$0 \$0 \$0 \$0 \$2,560,000 Hwy Impact Fees Dist 2 \$2,560,000 \$0 \$0 \$0 \$2,560,000 \$0 \$0 \$0 \$0 \$0 Other State Grants \$0 \$0 \$0 \$0 \$0 \$0 \$0 \$0 \$2,560,000 \$2,560,000 \$2,560,000 \$0 \$0 \$0 \$0 \$0 \$0 \$0 Total \$0 More (Less) Than Prior Year Program: \$0 \$0 \$0 \$0 \$0 \$0 \$0 \$0

## **Capital Budget and Program**

## H575300 Brock Brdg/Ltl Patuxent Bank

## Class: Roads & Bridges

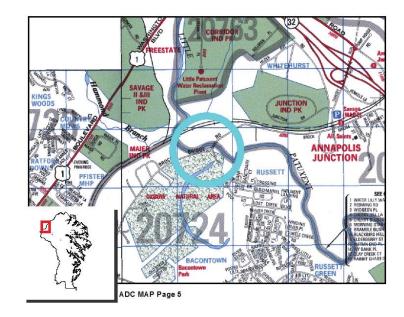
## FY2022 Council Approved

### **Description**

This project involves the design and rehabilitation of the Brock Bridge Road embankment at the Little Patuxent River. Flooding, scour, debris transport and repeated roadway overtopping following large storm events has stripped away soil and degraded existing natural manmade embankment protection.

### **Benefit**

## **Amendment History**



| Prior Year    |                                 | Prior Budget  |             |        | Capital Program (\$000) |        |        |        |        |         |
|---------------|---------------------------------|---------------|-------------|--------|-------------------------|--------|--------|--------|--------|---------|
| Project Total | Phase                           | Project Total | Approval    | FY2022 | FY2023                  | FY2024 | FY2025 | FY2026 | FY2027 | 6 Years |
| \$289,000     | Plans and Engineering           | \$289,000     | \$289,000   | \$0    | \$0                     | \$0    | \$0    | \$0    | \$0    | \$0     |
| \$210,000     | Land                            | \$210,000     | \$210,000   | \$0    | \$0                     | \$0    | \$0    | \$0    | \$0    | \$0     |
| \$1,688,000   | Construction                    | \$1,688,000   | \$1,688,000 | \$0    | \$0                     | \$0    | \$0    | \$0    | \$0    | \$0     |
| \$87,000      | Overhead                        | \$87,000      | \$87,000    | \$0    | \$0                     | \$0    | \$0    | \$0    | \$0    | \$0     |
| \$2,274,000   | Total                           | \$2,274,000   | \$2,274,000 | \$0    | \$0                     | \$0    | \$0    | \$0    | \$0    | \$0     |
| More          | (Less) Than Prior Year Program: | \$0           | \$0         | \$0    | \$0                     | \$0    | \$0    | \$0    | \$0    | \$0     |

# **Capital Budget and Program**

H575300 Brock Brdg/Ltl Patuxent Bank Class: Roads & Bridges FY2022 Council Approved

### **Project Status**

- 1. Current Status Of This Project: Active
- 2. Action Taken In Current Fiscal Year: Design, ROW
- 3. Action Required To Complete This Project: ROW, Construction, Performance

#### **Change from Prior Year**

- 1. Change in Name or Description: None
- 2. Change in Total Project Cost: None
- 3. Change in Scope: None
- 4. Change in Timing: None

Estimated Operating Budget Impact: Potential savings/cost avoidance

### **Initial Total Project Cost Estimate**

| FY 2019 | \$2,023,000 |               | Expended  | Encumbered | Total     |
|---------|-------------|---------------|-----------|------------|-----------|
|         |             | April 1, 2020 | \$146,907 | \$26,983   | \$173,889 |
|         |             | April 1 2021  | \$223 977 | \$126 149  | \$350 126 |

| P   | Prior Year  |                                 | Prior         | Budget      |        | Beyond |        |        |        |        |         |
|-----|-------------|---------------------------------|---------------|-------------|--------|--------|--------|--------|--------|--------|---------|
| Pr  | oject Total | Funding                         | Project Total | Approval    | FY2022 | FY2023 | FY2024 | FY2025 | FY2026 | FY2027 | 6 Years |
| \$2 | 2,274,000   | General County Bonds            | \$2,274,000   | \$2,274,000 | \$0    | \$0    | \$0    | \$0    | \$0    | \$0    | \$0     |
| \$2 | 2,274,000   | Total                           | \$2,274,000   | \$2,274,000 | \$0    | \$0    | \$0    | \$0    | \$0    | \$0    | \$0     |
|     | More        | (Less) Than Prior Year Program: | \$0           | \$0         | \$0    | \$0    | \$0    | \$0    | \$0    | \$0    | \$0     |

## **Capital Budget and Program**

### H579700 Odenton Area Sidewalks

## Class: Roads & Bridges

## FY2022 Council Approved

### **Description**

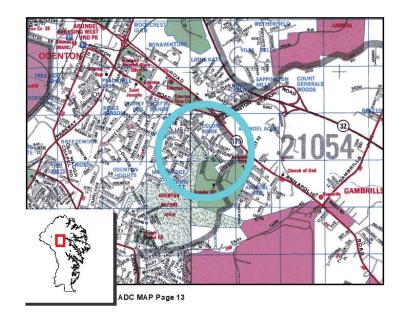
This project will design, acquire rights of way, and construct sidewalks on one side of Hammond Lane, Monie Road and Higgins Drive to provide a safe way for students from the community to get to Arundel Middle School.

#### **Benefit**

Improved pedestrian safety.

## **Amendment History**

County Council created project and added \$1,873k via AMD #145 & #146 to Bill 29-19.



| Prior Year    |                                 |               | Prior       | Budget | Capital Program (\$000) |        |        |        |        | Beyond  |
|---------------|---------------------------------|---------------|-------------|--------|-------------------------|--------|--------|--------|--------|---------|
| Project Total | Phase                           | Project Total | Approval    | FY2022 | FY2023                  | FY2024 | FY2025 | FY2026 | FY2027 | 6 Years |
| \$322,000     | Plans and Engineering           | \$322,000     | \$322,000   | \$0    | \$0                     | \$0    | \$0    | \$0    | \$0    | \$0     |
| \$170,000     | Land                            | \$170,000     | \$170,000   | \$0    | \$0                     | \$0    | \$0    | \$0    | \$0    | \$0     |
| \$1,986,000   | Construction                    | \$1,986,000   | \$1,986,000 | \$0    | \$0                     | \$0    | \$0    | \$0    | \$0    | \$0     |
| \$99,000      | Overhead                        | \$99,000      | \$99,000    | \$0    | \$0                     | \$0    | \$0    | \$0    | \$0    | \$0     |
| \$2,577,000   | Total                           | \$2,577,000   | \$2,577,000 | \$0    | \$0                     | \$0    | \$0    | \$0    | \$0    | \$0     |
| More          | (Less) Than Prior Year Program: | \$0           | \$0         | \$0    | \$0                     | \$0    | \$0    | \$0    | \$0    | \$0     |

## **Capital Budget and Program**

H579700 Odenton Area Sidewalks Class: Roads & Bridges FY2022 Council Approved

**Project Status** 

1. Current Status Of This Project: Active

2. Action Taken In Current Fiscal Year: Design

3. Action Required To Complete This Project: Design, ROW, Construction, Performance

**Change from Prior Year** 

1. Change in Name or Description: None

2. Change in Total Project Cost: None

3. Change in Scope: None

4. Change in Timing: None

Estimated Operating Budget Impact: Less than \$100,000 per year

### **Initial Total Project Cost Estimate**

| FY 0 | \$0 |               | Expended | Encumbered | Total     |
|------|-----|---------------|----------|------------|-----------|
|      |     | April 1, 2020 | \$0      | \$0        | \$0       |
|      |     | April 1, 2021 | \$48,767 | \$183,747  | \$232,514 |

| Prior ` | Prior Year |                                 |               | Prior       | Budget | Budget Capital Program (\$000) |        |        |        |        |         |
|---------|------------|---------------------------------|---------------|-------------|--------|--------------------------------|--------|--------|--------|--------|---------|
| Project | Total      | Funding                         | Project Total | Approval    | FY2022 | FY2023                         | FY2024 | FY2025 | FY2026 | FY2027 | 6 Years |
| \$2,577 | ,000       | General County Bonds            | \$2,577,000   | \$2,577,000 | \$0    | \$0                            | \$0    | \$0    | \$0    | \$0    | \$0     |
| \$2,577 | ,000       | Total                           | \$2,577,000   | \$2,577,000 | \$0    | \$0                            | \$0    | \$0    | \$0    | \$0    | \$0     |
|         | More       | (Less) Than Prior Year Program: | \$0           | \$0         | \$0    | \$0                            | \$0    | \$0    | \$0    | \$0    | \$0     |

# **Capital Budget and Program**

### H580000 MD Rte 175 Sidewalks

## Class: Roads & Bridges

### FY2022 Council Approved

### **Description**

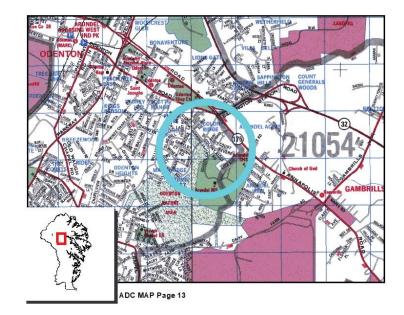
This project funds a County contribution to the State project to design, acquire rights of way, and construct a sidewalk along the south side of MD Rte 175 from the Sappington Station Roundabout to MD Rte 170.

Given the location and nature of this public improvement, available funds from the BRAC Revitalization and Incentive Zone will be the source of funding for this project.

#### **Benefit**

## **Amendment History**

County Council created project and added \$1,345k via AMD #142 & #143 to Bill 29-19.



| Prior Year    |                                 |               | Prior       | Budget |        | Beyond |        |        |        |         |
|---------------|---------------------------------|---------------|-------------|--------|--------|--------|--------|--------|--------|---------|
| Project Total | Phase                           | Project Total | Approval    | FY2022 | FY2023 | FY2024 | FY2025 | FY2026 | FY2027 | 6 Years |
| \$10,000      | Plans and Engineering           | \$10,000      | \$10,000    | \$0    | \$0    | \$0    | \$0    | \$0    | \$0    | \$0     |
| \$10,000      | Construction                    | \$10,000      | \$10,000    | \$0    | \$0    | \$0    | \$0    | \$0    | \$0    | \$0     |
| \$1,000       | Overhead                        | \$1,000       | \$1,000     | \$0    | \$0    | \$0    | \$0    | \$0    | \$0    | \$0     |
| \$1,324,000   | Other                           | \$1,324,000   | \$1,324,000 | \$0    | \$0    | \$0    | \$0    | \$0    | \$0    | \$0     |
| \$1,345,000   | Total                           | \$1,345,000   | \$1,345,000 | \$0    | \$0    | \$0    | \$0    | \$0    | \$0    | \$0     |
| More          | (Less) Than Prior Year Program: | \$0           | \$0         | \$0    | \$0    | \$0    | \$0    | \$0    | \$0    | \$0     |

# **Capital Budget and Program**

H580000 MD Rte 175 Sidewalks Class: Roads & Bridges FY2022 Council Approved

**Project Status** 

1. Current Status Of This Project: Active

2. Action Taken In Current Fiscal Year: Design

3. Action Required To Complete This Project: Design, ROW, Construction, Performance

**Change from Prior Year** 

1. Change in Name or Description: None

2. Change in Total Project Cost: None

3. Change in Scope: None

4. Change in Timing: None

**Estimated Operating Budget Impact:** None

### **Initial Total Project Cost Estimate**

| FY 0 | \$0 |               | Expended | Encumbered | Total |  |
|------|-----|---------------|----------|------------|-------|--|
|      |     | April 1, 2020 | \$0      | \$0        | \$0   |  |
|      |     | Anril 1 2021  | \$3 574  |            |       |  |

| Prior Year    |  | Funding       |             | Prior<br>Approval | Budget | Capital Program (\$000) |        |        |        | Beyond  |     |
|---------------|--|---------------|-------------|-------------------|--------|-------------------------|--------|--------|--------|---------|-----|
| Project Total | Project Total                            |               | FY2022      |                   | FY2023 | FY2024                  | FY2025 | FY2026 | FY2027 | 6 Years |     |
|               | \$1,345,000                              | Miscellaneous | \$1,345,000 | \$1,345,000       | \$0    | \$0                     | \$0    | \$0    | \$0    | \$0     | \$0 |
| (             | \$1,345,000                              | Total         | \$1,345,000 | \$1,345,000       | \$0    | \$0                     | \$0    | \$0    | \$0    | \$0     | \$0 |
|               | More (Less) Than Prior Year Program: \$0 |               | \$0         | \$0               | \$0    | \$0                     | \$0    | \$0    | \$0    | \$0     | \$0 |